Counties of Inyo and Mono Agricultural Commissioner's Office 2012 Crop and Livestock Report

### Counties of Inyo and Mono Agricultural Commissioner's Office 2012 Crop and Livestock Report

#### CONTENTS:

| Letter from the Commissioner1            |
|--|
| Evolution of Agriculture and Weights and |
| Measures Programs2                       |

#### AGRICULTURAL STATISTICS INYO COUNTY

| General Information                  | 8  |
|--------------------------------------|----|
| Livestock                            | 10 |
| Field Crops                          | 11 |
| Miscellaneous Crop Production/Apiary | 12 |
| County Summary                       | 13 |

#### AGRICULTURAL STATISTICS MONO COUNTY

| General Information                   | 14  |
|---------------------------------------|-----|
| Livestock                             | 16  |
| Field Crops                           | 17  |
| Row Crop/Fruit Crop/Timber Production | .18 |
| County Summary                        |     |

#### COMBINED STATISTICS INYO and MONO COUNTIES

| Comparison/30 Year Comparison    | 20 |
|----------------------------------|----|
| Organic and Outreach Programs    | 22 |
| Sierra Nevada Runoff Chart       | 22 |
| Sustainable Agriculture          | 23 |
| Weights and Measures Enforcement | 24 |
| Owens Valley Mosquito Abatement  |    |

**Agriculture and Weights & Measures Departments** 

Eastern Sierra Weed Management Area

**Owens Valley Mosquito Abatement Program** 

#### Staff:

Agricultural Commissioner / Director of Weights and Measures George L. Milovich

Deputy Agricultural Commissioner / Deputy Sealer Nathan Reade

> Account Technician II Jennifer Sarten

Field Technician II – Weed Management Carlos Paz

Field Assistant – Weed Management Scott Gadea Joshua Tyerman

Manager / Owens Valley Mosquito Abatement Program Chris Wickham

#### Mosquito Control Technicians Walter Davison

Casey Freeman Bruce Mack David Miller Robert Miller

Front Cover: Cattle grazing near Bridgeport, Mono County

Current year as well as previous year's crop reports can also be viewed online at: http://www.inyomonoagriculture.com/reports.html



Counties of Inyo & Mono

George L. Milovich Agricultural Commissioner Director of Weights and Measures 207 W. South Street, Bishop, CA 93514 Telephone – (760) 873-7860 Fax – (760) 872-1610 Email – inyomonoag@gmail.com Web - www.inyomonoagriculture.com



**Karen Ross**, Secretary California Department of Food and Agriculture

**Brian Leahy,** Director California Department of Pesticide Regulation

|                              | oard of Supervisors,<br>y of Inyo | The Honorable Board of Supervisors,<br>County of Mono<br>Byng Hunt, Chairman |            |  |
|------------------------------|-----------------------------------|--|------------|--|
| Linda Arcula                 | arius, Chairman                   |  |            |  |
| Jeff Griffiths Matt Kingsley |                                   | Tim Alpers   | Tim Fesko  |  |
| <b>Rick Pucci</b>            | Mark Tillemans                    | Larry Johnston   | Fred Stump |  |

It is my pleasure to present the 2012 Agricultural Crop and Livestock Report. The figures herein are in accordance with section 2279 of the California Food and Agriculture Code, and only represent gross agricultural values.

The combined agricultural production for 2012 is \$77,281,297, which is a decrease of 2.7% from 2011 totals. Agriculture continues to be an integral part of the economics of the Eastern Sierra region, and over the years one of its most stable components.

The value of Inyo and Mono Counties' two largest crops, cattle and alfalfa, remained stable; however, drought conditions contributed to the decrease from the previous year. Other agricultural production was also affected by the shorter season due to drought conditions. A second year of drought is upon us, which will further challenge our agricultural resources in the year to come.

It has been my privilege to serve Inyo and Mono Counties for the last 36 years, and I thank all of the agricultural producers and my staff for many years of support of not only providing data for this report, but also for the great working relationship we have maintained.

Sincerely,

J.m.l.L

George L. Milovich Agricultural Commissioner

#### THE EVOLUTION OF AGRICULTURE and WEIGHTS AND MEASURES

The California Agricultural Commissioners trace their origins back 131 years. The goal of the Agricultural Commissioners is to protect the State's crops from the ravages of pests both domestic and imported. Then, as now, one of the principle weapons employed was a legal device called a "quarantine", which is derived from the French word "quarante", meaning "forty". The quarantine came about as a detention device, its first use being in the year 1340 when passengers on ships bound for Venice, Italy, were detained on board ship for 40 days. This was considered a long enough period to determine whether or not those passengers carried with them the Black Plague, which was killing many people in Europe in the mid-14th century.

California's first statewide program, which was the beginning of the present Department of Food and Agriculture, began with "An Act For the Promotion of Viticultural Industries of the State" on April 5,1880. It provides for the appointment of a Board of State Viticultural Commissioners whose duties included the study of the grape root rot disease, *Phylloxera*. The Act specified that the University of California was responsible for instruction and experiments - a concept still existing today - giving the University the authority for research and the Department the regulatory functions. The Act provided for seven viticultural districts.

Until the year 1911, the duties of the State Board of Horticulture, the State Commissioner of Horticulture, county boards of horticulture commissioners and the county horticulture commissioners were limited to just a few obligations. These obligations consisted of preventing the introduction into the state of the pests from outside its boundaries, prevention of spread of insect pests and plant diseases through the media of nursery stock, fruit boxes, and other containers, and the inspection of nurseries. The years that followed would find the duties not only intensified in the same areas, but expanded into many other aspects of agriculture.

"The former has to be an entimisted are would all the statement" - Will Bagesta In the beginning the regulatory concern was to protect the California farmer from the depredations of exotic pests. After 1911, these duties were to be expanded to include concerns of the market place (standardization), and such cultural aids as assistance to the farmer in weed control and control of rodents and other damaging creatures. Later, they would enlarge to assure the farmer honest weights and measures, and protection from unscrupulous middlemen. Finally, the regulations would blossom into the full relationship of the farmer and the consumer.

Today, the California Department of Food and Agriculture and County Agricultural Commissioners are as busy helping the consumer as they are the farmer. They keep exotic pests away from the farmer's fields by fighting them in city gardens, where they nearly always are found first in the State. By so doing, they are affording city people as much protection as farmers, for these pests generally can wreak as much havoc in the city as in the country. They provide for, and oversee, standardization practices, thus insuring the farmers good markets for their products and insuring quality for consumers. They promote marketing of goods in a variety of ways, also assuring quality and quantity to consumers. They look after the health of livestock and plants, and the same benefits accrue to the consumer. They insist on measurement standards that also have dual blessings; and they assure the consumer and the farmer protection against the careless use of pesticides, thus affording protection to both people and the environment.

2012 was the 131st anniversary of the California Agricultural Commissioner and Sealer Association.



## Best Wishes on Your Retirement George!

Inyo and Mono Counties Agricultural Commissioner George Milovich is retiring this year after 36 years of service. George began work with the Inyo and Mono Counties Agricultural Commissioner's office in 1976 as a seasonal employee. George worked his way through the many

county weights & measures and agricultural biologist licenses, eventually becoming Deputy Agricultural Commissioner/Sealer in 1986.

After working 11 years as Deputy Agricultural Commissioner, George was appointed the Agricultural Commissioner and Director of Weights & Measures in 1997. George then filled this role until June of 2013, completing four terms.

During this time, George worked to foster agricultural opportunities in the area such as the creation of a seed garlic quarantine area in Mono County, development of local farmer's markets, and the introduction other types of crops outside of the hay and alfalfa that are traditionally grown in the area. His efforts over the years also built one of the most geographically wideranging and comprehensive invasive weed management area groups in the State of California.



Deputy sealer George Milovich from the Department of Weights and Measures demonstrates with a tape measure what a cord of wood looks like: 4 feet by 4 feet by 8 feet. Invo Register photo by Adele Gysin



George's insistence on equality in the marketplace and outreach to industry over the years has literally paid off for residents of Inyo and Mono Counties. Always mindful of the roots of weights and measures laws, his work in this regard over the decades has developed into a high level of voluntary compliance from local businesses.

In addition to the office's core programs of agriculture and weights and measures, George also administered the Owens Valley Mosquito Abatement Program for the past ten years. During this time under his direction, the mosquito program has refined its methods and grown to encompass specialty work such as monitoring and control within the Lower Owens River Project Area, the largest river rewatering project in history.



All of us with the Inyo/Mono Counties Agriculture, Weights and Measures, Owens Valley Mosquito Control, and Eastern Sierra Weed Management programs would like to wish George a happy retirement and good luck in his future endeavors. Whether it's golfing, fishing, or spending more time with the grandkids, we hope George has a great time.

COUNTY AGRICULTURAL COMMISSIONERS & SEALERS:

# <complex-block><complex-block>





#### COUNTIES of INYO and MONO AGRICULTURAL COMMISSIONER'S OFFICE

The mission of the Inyo and Mono Counties Agricultural Commissioner's Office is to promote and protect the agricultural industry of the Counties, protect the environment, and to ensure the health and safety of all of its citizens. The department is also responsible for fostering confidence and equity in the marketplace.

The following are the main program areas:

#### HUMAN SAFETY AND ENVIRONMENTAL PROTECTION

We protect the health and safety of all Inyo/Mono residents, its agricultural industries and its environment with a series of comprehensive regulatory programs designed to prevent the introduction of exotic pests and to ensure the safe use of pesticides. The five programs that exist to achieve these goals include:

- Pest Exclusion
- Pest Detection
- Pest Eradication
- Pest Management
- Pesticide Enforcement

#### CONSUMER PROTECTION AND PRODUCT QUALITY

Product quality programs are designed to ensure the production and sales of quality eggs, honey, fruits, vegetables, and nursery and seed products. Quality standards that these programs ensure include maturity, grade, size, and weight. Packaging and labeling are also examined to ensure consumer expectations are met. The six programs include:

- Fruit and Vegetable Quality Control
- Organic Food Production
- Egg Quality Control
- Certified Farmers' Markets
- Nursery Inspection
- Seed Inspection

#### SPECIAL AGRICULTURAL SERVICES

The Agriculture Department also provides other mandated services, including:

- Apiary Inspection
- Crop Statistics
- Sustainable Agriculture

#### ADMINISTRATIVE AND EDUCATION OUTREACH

The Agricultural Commissioner/Sealer of Weights and Measures is responsible for the administration of these programs. Staff also participates in a wide range of special projects intended to benefit Inyo/Mono citizens such as legislative process, public information, education outreach efforts, joint multi-agency and inter-county cooperative activities.

#### EASTERN SIERRA WEED MANAGEMENT AREA

This division of the Agricultural Commissioner's office consists of 15 federal, state, county, and local agencies and entities. The Eastern Sierra Weed Management Area is dedicated to the eradication and control of invasive plant species in Inyo and Mono Counties through the cooperation and coordination of participating entities. The Eastern Sierra Weed Management Area facilitates goals also through public outreach and education activities.

#### OWENS VALLEY MOSQUITO CONTROL PROGRAM

The purpose of this program is to provide the public with a consistent level of mosquito control that reduces the threat of disease transmission and the spread of large nuisance populations of mosquitoes. See page 21 for more information on this division.

#### WEIGHTS AND MEASURES

Equity and fairness is the name of the game. A gallon of gasoline, a cord of firewood, a loaf of bread, or a pound of fruits or vegetables...any item purchased is sold by weight, measure, or count. We protect the public from purchasing goods that are short weight or measure, and we protect businesses from giving their products and profits away when they use devices that could be inaccurate. We also verify that prices are scanned correctly at the counter, petroleum products meet quality standards, and weighmasters provide their customers accurate weighing devices. The eight programs in this category include:

- Weight Verification
- Measurement Verification
- Petroleum
- Transaction Verification
- Electronic Meters
- Compressed Gas Meters
- Weighmaster
- Device Repairmen Regulation

See page 24 for more information on this division.



County Seat: County Population: Land Area: Population Density: Highest Elevation: Lowest Elevation:

01

LIFOR

| Unincorporated Areas |
|----------------------|
| Big Pine             |
| Cartago              |
| Independence         |
| Lone Pine            |
| Olancha              |
| Pearsonville         |
| Shoshone             |
| Тесора               |

|               | <u>Average Climate</u> |           |
|---------------|------------------------|-----------|
|               | Summer High            | Winter Lo |
| Bishop:       | 98°                    | 22°       |
| Death Valley: | 115°                   | 37°       |

|                      | Land Ownership |
|----------------------|----------------|
| Federal:             | 92.0%          |
| City of Los Angeles  | 3.9%           |
| State of California: | 2.4%           |
| Private:             | 1.7%           |

#### Independence

18,546 (2010 census)
10,142 sq. miles
1.83 persons per sq. mile
14,492 ft. (Mount Whitney)
-282 ft. (Badwater, D.V.N.P.)

#### Incorporated Cities Bishop

INYO AND MONO COUNTES + 2012 CROP AND LIVESTOCK REPORT

CLARKER !!

# 2012 INYO COUNTY

CROP AND LIVESTOCK STATISTICS



#### LIVESTOCK

| ITEM            | YEAR | HEAD  | LIVEWEIGHT    | UNIT       | PRICE PER<br>UNIT | TOTAL        |
|-----------------|------|-------|---------------|------------|-------------------|--------------|
| Calues /Steam   | 2012 | 5,220 | 31,320        | <u> </u>   | \$144.00          | \$4,510,080  |
| Calves/Steers   | 2011 | 5,800 | 34,800        | Cwt.       | \$135.00          | \$4,698,000  |
| Calves/Heifers  | 2012 | 4,640 | 25,520        | Cwt.       | \$140.00          | \$3,572,800  |
|                 | 2011 | 5,160 | 28,380        | Cwr.       | \$131.00          | \$3,717,780  |
| Cows            | 2012 | 1,800 | 19,800        | Cut        | \$107.00          | \$2,118,600  |
| Cows            | 2011 | 2,000 | 22,000        | Cwt.       | \$100.00          | \$2,200,000  |
| Bulls           | 2012 | 205   | 2,870         | Cut        | \$102.00          | \$292,740    |
| DUIIS           | 2011 | 225   | 3,150         | Cwt.       | \$95.00           | \$299,250    |
| Stackars (main) | 2012 | 4,950 | ~             | _          | ~                 | \$2,251,200  |
| Stockers (gain) | 2011 | 5,500 | ~             | ~          | ~                 | \$2,341,625  |
| Sheep and Lambs | 2012 | 4,500 | 4,500         | <b>C</b> . | \$165.00          | \$742,500    |
|                 | 2011 | 5,000 | 5,000         | Cwt.       | \$190.00          | \$950,000    |
|                 |      | тот   | AL LIVESTOCK: | 2          | 012               | \$13,487,920 |
|                 |      | 1     |               | 2          | 011               | \$14,206,655 |

| FIELD CROPS   |      |                      |                   |             |          |                   |             |
|---------------|------|----------------------|-------------------|-------------|----------|-------------------|-------------|
| ITEM          | YEAR | HARVESTED<br>ACREAGE | YIELD PER<br>ACRE | TOTAL YIELD | UNIT     | PRICE PER<br>UNIT | TOTAL       |
|               | 2012 | 3,260                | 6.50              | 21,190      | -        | \$235.00          | \$4,979,650 |
| Alfalfa Hay   | 2011 | 3,280                | 6.50              | 21,320      | Ton      | \$225.00          | \$4,797,000 |
| Miscellaneous | 2012 | 1,725                | 4.00              | 6,900       | Ten      | \$230.00          | \$1,587,000 |
| Field Crops   | 2011 | 1,750                | 4.00              | 7,000       | Ton      | \$225.00          | \$1,575,000 |
| Irrigated     | 2012 | 15,300               | ~                 | ~           | <b>A</b> | \$31.00           | \$474,300   |
| Pasture       | 2011 | 17,000               | ~                 | ~           | Acre     | \$29.00           | \$493,000   |
| Dru Granina   | 2012 | 187,200              | ~                 | ~           | <b>A</b> | \$5.50            | \$1,029,600 |
| Dry Grazing   | 2011 | 208,000              | ~                 | ~           | Acre     | \$5.25            | \$1,092,000 |
|               | тот  | AL FIELD CROP        | PRODUCTIO         | N: 2        | 012      |                   | \$8,070,550 |
|               |      |                      |                   | 2           | 011      |                   | \$7,957,000 |



#### MISCELLANEOUS CROP PRODUCTION

| A Share                       |               |                        | 2011        | \$1,318,901 |
|-------------------------------|---------------|------------------------|-------------|-------------|
|                               | TOTAL MISCELI | ANEOUS CROP PRODUCTION | 2012        | \$1,265,542 |
| misc. Fruits                  | 2011          | 40                     | 85,000      | \$207,250   |
| Dates an <mark>d other</mark> | 2012          | 43                     | 89,500      | \$254,950   |
| TUT                           | 2011          | 116                    | 1           | \$1,111,651 |
| Turf                          | 2012          | 116                    | ~           | \$1,010,592 |
| ITEM                          | YEAR          | HARVESTED ACREAGE      | TOTAL YIELD | TOTAL       |
|                               |               |                        |             |             |

|        |      | APIARY P        | RODUCTION |                |                            |
|--------|------|-----------------|-----------|----------------|----------------------------|
| ITEM   | YEAR | PRODUCTION      | UNIT      | PRICE PER UNIT | TOTAL                      |
| -      | 2012 | 877,500         |           | \$3.27         | \$2,869,425                |
| Honey  | 2011 | 975,000         | Lbs.      | \$2.90         | \$2,827,500                |
| 1002 1 | 11   | TOTAL APIARY PR | ODUCTION  | 2012           | \$2,869 <mark>,42</mark> 5 |
|        |      |                 |           | 2011           | \$2,827,500                |



**MISCELLANEOUS CROPS and APIARY** 

| LIVESTOCK<br>FIELD CROPS<br>ELLANEOUS CR<br>APIARY |             | 2012<br>2011        |  | 2012<br>\$13,487,920<br>\$8,070,550<br>\$1,265,542<br>\$2,869,425<br>,693,437<br>,269,556 |
|--|-------------|---------------------|--|---|
| FIELD CROPS  | ROPS        |                     | \$7,916,500<br>\$1,318,901<br>\$2,827,500<br><b>\$25</b> , | \$8,070,550<br>\$1,265,542<br>\$2,869,425<br>,693,437                                     |
| ELLANEOUS CF                                       | ROPS        |                     | \$1,318,901<br>\$2,827,500<br><b>\$25</b> ,                | \$1,265,542<br>\$2,869,425<br>, <b>693,437</b>  |
|  |             |                     | \$2,827,500<br><b>\$25</b> ,                               | \$2,869,425<br>, <b>693,437</b>   |
| APIARY   | TOTALS      |                     | \$25,  | ,693,437  |
|  | TOTALS      |                     |  |   |
| -  | Th          | 2011                | \$26   | ,269,556  |
| •  | J N         |                     |  |   |
|  |             |                     |  |   |
|  | INTY AGRICU | ULTURE PROE         | DUCTION  |   |
| Api<br>11  | iary<br>1%  |                     |  |   |
|  | Ap          | PINYO COUNTY AGRICU | Apiary   | PINYO COUNTY AGRICULTURE PRODUCTION   |

Field Crops 31%



County Seat: County Population: Land Area: Population Density: Highest Elevation:

Unincorporated Areas Benton Bridgeport Chalfant Valley Coleville Hammil Valley June Lake Lee Vining Tom's Place Walker

#### Bridgeport 14,202 (2010 census) 3,044 sq. miles 4.67 persons per sq. mile 14,242 ft. (White Mountain)

Incorporated Cities Mammoth Lakes

<u>Average Climate</u> Summer High Bridgeport: 81° Chalfant Valley: 98°

Winter Low 8° 22°

#### Land Ownership

| Federal:             | 84.7% |
|----------------------|-------|
| State of California: | 3.6%  |
| City of Los Angeles: | 3.2%  |
| Private:             | 7.8%  |

# 2012 MONO COUNTY

CROP AND LIVESTOCK STATISTICS



#### LIVESTOCK

| ITEM             | YEAR | HEAD   | LIVEWEIGHT | UNIT       | PRICE PER<br>UNIT | TOTAL       |
|------------------|------|--------|------------|------------|-------------------|-------------|
| Calves/Steers    | 2012 | 7,200  | 43,200     | <b>C</b> . | \$144.00          | \$6,220,800 |
|                  | 2011 | 8,000  | 48,000     | Cwt.       | \$135.00          | \$6,480,000 |
|                  | 2012 | 6,120  | 33,660     |            | \$140.00          | \$4,712,400 |
| Calves/Heifers   | 2011 |        | Cwt.       | \$131.00   | \$4,899,400       |             |
| Cows             | 2012 | 2,480  | 27,280     |            | \$107.00          | \$2,918,960 |
| Cows             | 2011 | 2,760  | 30,360     | Cwt.       | \$100.00          | \$3,036,000 |
| D. II.           | 2012 | 275    | 3,850      | <b>C</b>   | \$102.00          | \$392,700   |
| Bulls            | 2011 | 305    | 4,270      | Cwt.       | \$95.00           | \$405,650   |
|                  | 2012 | 20,250 | ~          |            | ~                 | \$9,213,400 |
| Stockers (gain)  | 2011 | 22,500 | ~          | ~          | ~                 | \$9,579,375 |
| Shaan and I amba | 2012 | 18,900 | 18,900     | <u> </u>   | \$165.00          | \$3,118,500 |
| Sheep and Lambs  | 2011 | 21,000 | 21,000     | Cwt.       | \$190.00          | \$3,990,000 |
|                  |      |        |            | -          |                   |             |

| TOTAL LIVESTOCK: | 2012 | \$26,576,760 |
|------------------|------|--------------|
|                  | 2011 | \$28,390,425 |

INYO AND MONO COUNTES + 2012 CROP AND LIVESTOCK REPORT

17

| FIELD CROPS   |      |                      |                   |             |      |                   |              |
|---------------|------|----------------------|-------------------|-------------|------|-------------------|--------------|
| ITEM          | YEAR | HARVESTED<br>ACREAGE | YIELD PER<br>ACRE | TOTAL YIELD | UNIT | PRICE PER<br>UNIT | TOTAL        |
|               | 2012 | 10,520               | 6.50              | 68,380      | Ton  | \$235.00          | \$16,069,300 |
| Alfalfa Hay   | 2011 | 11,000               | 6.50              | 71,500      | TON  | \$225.00          | \$16,087,500 |
| Miscellaneous | 2012 | 4,980                | 4.00              | 19,920      | Ton  | \$230.00          | \$4,581,600  |
| Нау           | 2011 | 5,000                | 4.00              | 20,000      | TON  | \$225.00          | \$4,500,000  |
| Irrigated     | 2012 | 49,500               | ~                 | ~           | Aara | \$37.00           | \$1,831,500  |
| Pasture       | 2011 | 55,000               | ~                 | ~           | Acre | \$35.00           | \$1,925,000  |
| Drug Craning  | 2012 | 72,000               | ~                 | ~           |      | \$7.25            | \$522,000    |
| Dry Grazing   | 2011 | 80,000               | ~                 | ~           | Acre | \$7.00            | \$560,000    |
|               |      |                      |                   |             |      |                   |              |

TOTAL FIELD CROP PRODUCTION:

| \$23,004,400 |
|--------------|
| \$23,072,500 |

2012

2011



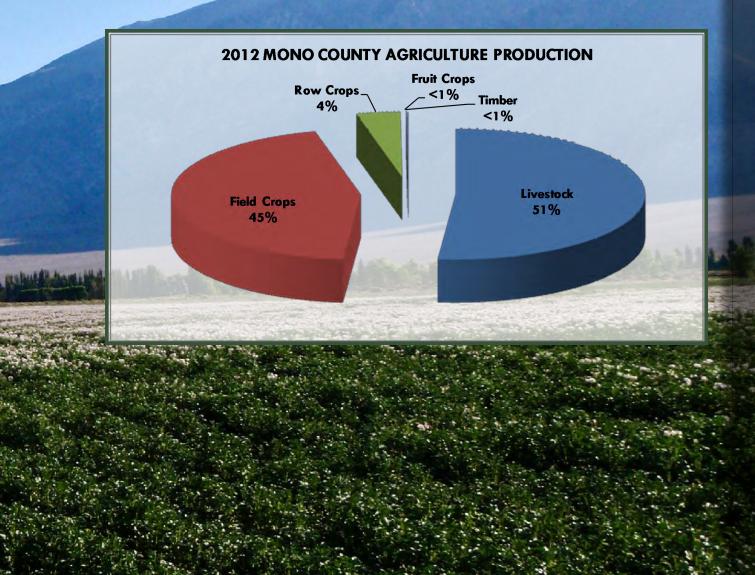
#### INYO AND MONO COUNTES + 2012 CROP AND LIVESTOCK REPORT

| ITEM           | YEAR              | A                 | CREAGE       | TOTA           | AL YIELD          | TOTAL          |
|----------------|-------------------|-------------------|--------------|----------------|-------------------|----------------|
|                | 2012              |                   | 230          |                | ~                 | \$993,600      |
| Garlic         | 2011              |                   | 220          |                | ~                 | \$739,200      |
| Potatoes       | 2012              |                   | 220          |                | ~                 | \$935,000      |
|                | 2011              | 1111              | 220          |                | ~                 | \$803,000      |
|                | TOTAL ROV         | V CROP PROD       | UCTION:      | 2012           |                   | \$1,928,600    |
|                |                   |                   |              | 2011           |                   | \$1,542,200    |
|                |                   |                   |              |                |                   |                |
|                |                   |                   |              | N              | St. W. M.         | An Eulite Dati |
| ITEM           | YEAR              | YIELD PER<br>ACRE | TOTAL YIELD  | UNIT           | PRICE PER<br>UNIT | TOTAL          |
| Wine Grapes    | 2012              | 3.00              | 75.00        | Ton            | \$650.00          | \$48,750       |
|                | 2011              | 3.75              | 93.75        | TON            | \$675.00          | \$63,281       |
|                | TOTAL FRUI        | T CROP PROD       |              | 2012           |                   | \$48,750       |
|                |                   |                   |              | 2011           |                   | \$63,281       |
|                |                   |                   |              |                |                   | A ALL THE      |
|                |                   | TIMBE             | R PRODUCTION |                |                   | Caleran        |
| ITEM           |                   | YEAR              |              |                | TOTAL             |                |
| Timber/Firewoo | d                 | 2012              |              |                |                   | \$29,350       |
|                |                   | 2011              |              |                |                   | \$75,000       |
| -              | TOTAL T           | IMBER PRODU       | ICTION:      | 2012           | a Maria and       | \$29,350       |
| States and     |                   | -                 |              |                |                   | A DE LA DE     |
|                | The second second | Carlos and        |              | 2011           | -                 | \$75,000       |
| The state      | -                 | and the second    |              | 1              | -                 | a survey       |
| -              |                   |                   |              |                |                   |                |
|                |                   | and the second    |              |                |                   |                |
|                |                   |                   |              |                |                   |                |
|                | 1.00              | 2.5               |              | and the second |                   | May Maria      |

2. L

2.0

| MONO COUNTY TOTALS |              |              |  |  |  |  |  |
|--------------------|--------------|--------------|--|--|--|--|--|
|                    | 2011         | 2012         |  |  |  |  |  |
| LIVESTOCK          | \$28,390,425 | \$26,576,760 |  |  |  |  |  |
| FIELD CROPS        | \$23,072,500 | \$23,004,400 |  |  |  |  |  |
| ROW CROPS          | \$1,542,200  | \$1,928,600  |  |  |  |  |  |
| FRUIT CROPS        | \$63,281     | \$48,750     |  |  |  |  |  |
| TIMBER             | \$75,000     | \$29,350     |  |  |  |  |  |
| TOTAL              | \$53,143,406 | \$51,587,860 |  |  |  |  |  |



#### **COMPARISON SUMMARY**

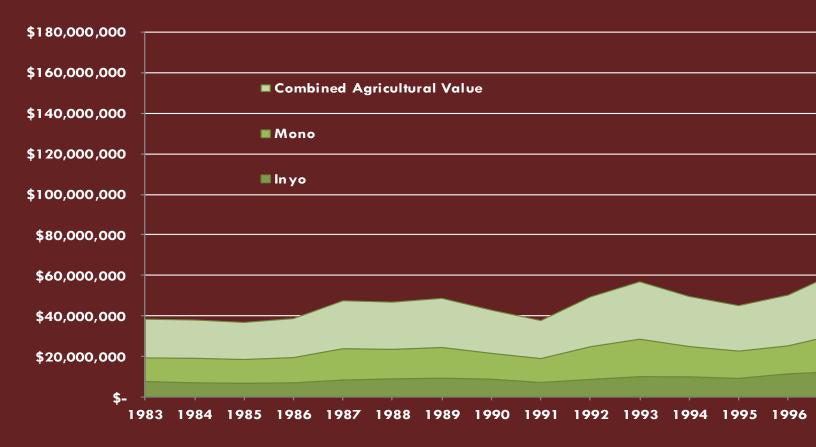


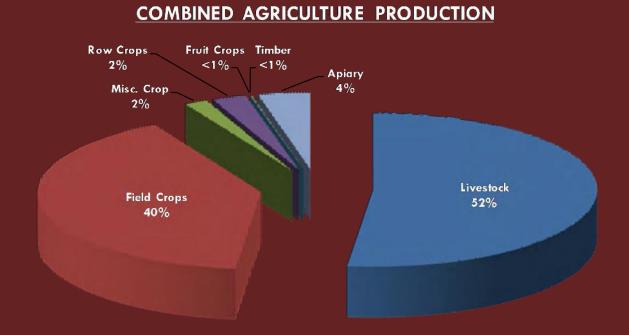
COMPARISON SUMMARY 2008-2012

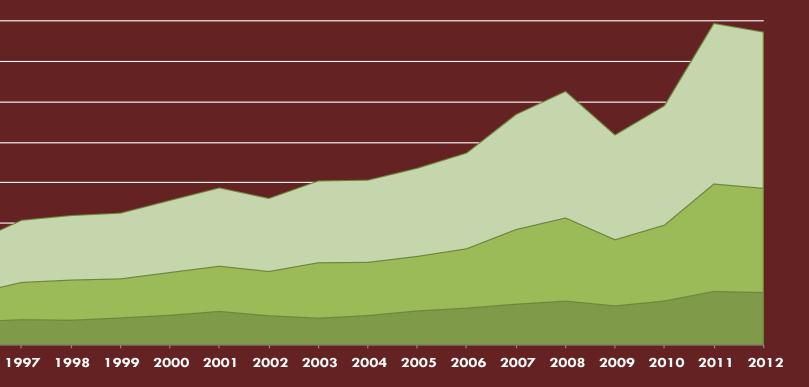


|                          | 2008         | 2009         | 2010         | 2011         | 2012         |
|--------------------------|--------------|--------------|--------------|--------------|--------------|
| INYO<br>COUNTY<br>TOTALS | \$21,459,980 | \$19,127,350 | \$21,546,770 | \$26,269,556 | \$25,693,437 |
| MONO<br>COUNTY<br>TOTALS | \$41,148,517 | \$32,697,305 | \$37,508,055 | \$53,143,406 | \$51,587,860 |
| COMBINED<br>TOTALS       | \$62,608,497 | \$51,824,655 | \$59,054,825 | \$79,412,962 | \$77,281,297 |

#### **30 YEAR COMPARISON**







# **Organic and Outreach Programs**







#### **ORGANIC FARMING STATISTICS:**

There were 5 organic farms registered in 2012.

#### EASTERN SIERRA CERTIFIED FARMERS MARKET:

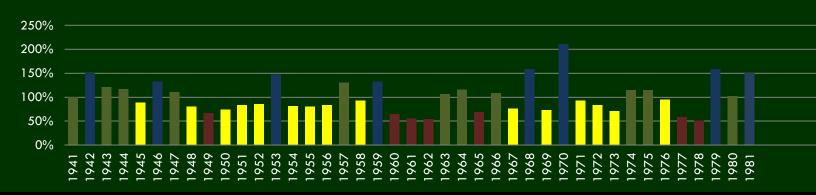
16 growers participated in the 2012 Farmers Markets. Commodities sold included: basil, chives, cilantro, dill, marjoram, parsley, rosemary, sage, tarragon, thyme, lavender, oregano, lemongrass, mint, paprika, spinach, corn, eggplant, tomato, squash, cucumber, peppers, green onions, potatoes, pumpkins, onions, beets, garlic, carrots, radishes, lettuce, broccoli, cauliflower, kale, arugula, sweet potatoes, Swiss chard, bok choy, cabbage, collards, Brussels sprouts, zucchini, shallots, tomatillos, grapes, apples, peaches, pears, nectarines, apricots, cherries, plums, persimmons, figs, watermelon, cantaloupe, honeydew, gourds, beans, raspberries, blackberries, boysenberries, strawberries, sweet peas, various bean varieties, walnuts, pecans, aloe, cut flowers, and eggs.

#### OUTREACH PROGRAM

During 2012, the Inyo/Mono Counties' Agriculture Department sponsored:

- 2 pesticide safety seminars with 135 professional card holders and private applicators attending, to meet California state continuing education requirements;
  - 4 educational workshops for local groups;
- Participation with the Owens Lake Committee and Integrated Regional Water Management Planning Group to resolve major water issues in the Owens Valley.

The Department's inspection surveillance area, which encompasses over 10,000 square miles, provided outreach from northern Mono County, including several California and Nevada field crop growers located in the Antelope Valley area, to the southern tip of Inyo County, including a large commercial turf grass farm in the Sandy Valley, near Las Vegas, Nevada. The Inyo/Mono Agricultural Commissioner's office is tasked with the surveillance of 50% of the California/Nevada border for pests that could endanger the agricultural industry of California.



#### **EASTERN SIERRA RUNOFF CHART**

# Sustainable Agriculture

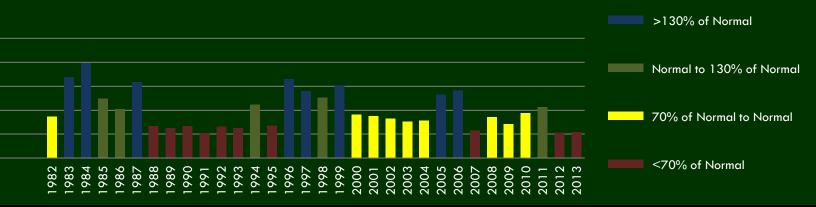
|  | INVASI | VE PL | .ANT | TAR | GETS |
|--|--------|-------|------|-----|------|
|--|--------|-------|------|-----|------|

| <u>PEST</u>          | <u>AGENT/MECHANISM</u>    | NUMBER OF SITES | <u>GROSS ACRES</u> |
|----------------------|---------------------------|-----------------|--------------------|
| Puncturevine         | <b>Biological Control</b> | 25 sites        | ~                  |
| Dalmatian Toadflax   | Mechanical                | 1 site          | 220                |
| Yellow Starthistle   | Mechanical                | 2 sites         | 13                 |
| Russian Knapweed     | Herbicide                 | 12 sites        | 3,307              |
| Hoary Cress          | Herbicide                 | 2 sites         | 3                  |
| Canada Thistle       | Herbicide                 | 20 sites        | 3,289              |
| Spotted Knapweed     | Herbicide                 | 4 sites         | 4                  |
| Halogeton            | Mechanical                | 19 sites        | 4,400              |
| Scotch Thistle       | Herbicide                 | 8 sites         | 1,311              |
| Camelthorn           | Herbicide                 | 1 site          | 94                 |
| Saltcedar            | <b>Biological Control</b> | 3 sites         | ~                  |
| Saltcedar            | Herbicide                 | 100 sites       | ~                  |
| Perennial Pepperweed | Herbicide                 | 137 sites       | 27,350             |

#### PEST EXCLUSION

Exotic and/or target pests in incoming plant material via UPS, FedEx, and US Mail:

11,220, Shipments Inspected



## Weights and Measures









#### **DEVICE INSPECTION PROGRAM**

Over 1,400 devices were inspected in 2012 to ensure accuracy within California state tolerances. These devices included:

- 1,071 retain fuel meters;
- 251 retail scales;
- 51 livestock scales;
- 27 vehicle scales;
- 13 hopper scales;
- 8000 vapor and electric meters (10 year cycle).

We are responsible for inspection, certification, or condemnation of all commercially used meters (retail motor fuel, propane/vapor, and electric), scales (aggregate and cement hoppers, vehicle, livestock, computing, platform and spring scales); and any other type of device that is used to weigh or measure to determine a value for the purpose of sales. Enforcement actions can include issuance of citations initiating prosecution of violations. Of the 1,400+ devices inspected, 13 Notice of Violations were issued. All consumer complaints received by the Inyo/Mono Counties' Weights and Measures Department resulted in further inspections throughout the year. Regular inspections protect consumers from misrepresentation and maintain fair competition between sellers.

#### PETROLEUM PROGRAM

We ensure the quality of petroleum products sold within the two Counties including; sampling of fuels, inspection and investigation of complaints. We also oversee all commercial advertisements of such products including price signs and labeling.

#### **QUALITY PACKAGE INSPECTIONS**

We inspect pre-packaged commodities in retail and wholesale facilities to determine proper weights, count or volume. We also verify proper sales equipment involving scanners, performing test purchases to insure accurate charges.

#### WEIGHMASTER ENFORCEMENT

Weighmaster licenses are issued through our office to persons or entities that sell bulk commodities. Enforcement of weighmaster laws ensures that these transactions are accurate.

#### **DEVICE REPAIRMAN REGULATION**

Anyone who installs or repairs a weighing or measuring device in Inyo or Mono Counties must register with our office and inform our office when work takes place. This ensures that devices are not tampered with and transaction equity.

"Weights and measures may be ranked among the necessaries of life to every individual of human society. They enter into the economical arrangements and daily concerns of every family. They are necessary to every occupation of human industry; to the distribution and security of every species of property; to every transaction of trade and commerce; to the labors of the husbandman; to the ingenuity of the artificer; to the studies of the philosopher; to the researches of the antiquarian; to the navigation of the mariner, and the marches of the soldier; to all the exchanges of peace, and all the operations of war. The knowledge of them, as in established use, is among the first elements of education, and is often learned by those who learn nothing else, not even to read and write. This knowledge is riveted in the memory by the habitual application of it to the employments of men throughout life."

John Quincy Adams

# **Owens Valley Mosquito Abatement**









#### WHAT IS THE MOSQUITO CONTROL PROGRAM?

The purpose of the program is to control mosquito populations throughout the Owens Valley from Olancha to Round Valley so that these pests and their associated diseases are abated adequately.

#### MONITORING

The Owens Valley Mosquito Abatement Program (OVMAP) conducts surveillance to determine mosquito populations using several methods. Mosquito traps are deployed in several locations throughout the Owens Valley, and are checked frequently to determine level of adult mosquito populations. Disease monitoring is component of this trapping effort, and insects caught in traps are sent to sample for the presence of certain diseases that mosquitos are known to spread. Complaints are logged and responded to, creating records that can also help with monitoring efforts. At times, staff will travel to areas where complaints are high and record landing rates of mosquitos to further gauge population density.

#### **BIOCONTROL**

**Mosquito Fish -** The mosquito fish have been one of the most effective noninsecticidal and non-chemical methods of controlling mosquitoes for over eighty years. They breed throughout the summer and new broods are produced at intervals of about six weeks, with 50 to 100 young in a single brood. They are ready to begin the work of destroying mosquito larvae at once. Mosquito fish can eat mosquito larvae as fast as the larvae hatch from eggs, as many as 100 per day. Mosquito fish live 2-3 years and can tolerate a wide range of temperatures.

**Larvaciding -** Routine larvaciding of many hundreds of mosquito sources each week prevent immature mosquito larvae from reaching the flying and biting adult stage. This preferred first option for killing mosquitos is the cheapest and most effective method.

#### **ADULTICIDING**

When larvaciding does not control mosquito populations adequately, OVMAP conducts adulticiding measures to protect our local communities from irritating insect bites and the potential for spreading of disease.

#### PUBLIC OUTREACH and CULTURAL/ENVIRONMENTAL CONTROL

Outreach to residents about altering or removing conditions that best suit mosquito breeding is another effective tool in the OVMAP toolbox. These controls include proper irrigation practices, pool maintenance, and even making sure small containers or tires stored outside do not fill with stagnant water. Reducing the habitat conducive to mosquito breeding in the very areas where we live is a large step toward fewer itchy bites.



Counties of Inyo and Mono Department of Agriculture and Weights & Measures 207 W South Street Bishop, CA 93514



A ... P

2