

INYO COUNTY LOCAL TRANSPORTATION COMMISSION



P.O. DRAWER Q INDEPENDENCE, CA 93526 PHONE: (760) 878-0201 FAX: (760) 878-2001

Michael Errante, Executive Director

AGENDA

INYO COUNTY LOCAL TRANSPORTATION COMMISSION

On-line Only

Justine Kokx is inviting you to a scheduled Zoom meeting.

Topic: Inyo County Local Transportation Commission Meeting Time: Jan 18, 2023 09:00 AM Pacific Time (US and Canada)

Join Zoom Meeting

https://us02web.zoom.us/j/84745635519?pwd=dEhQbEFXd29OTXpuNEtTd2hJSUtiQT09

Meeting ID: 847 4563 5519 Passcode: 557225 +1 669 900 9128 US (San Jose)

All members of the public are encouraged to participate in the discussion of any items on the Agenda. Questions and comments will be accepted via e-mail to: jkokx@invocounty.us. Any member of the public may also make comments during the scheduled "Public Comment" period on this agenda concerning any subject related to the Inyo County Local Transportation Commission. PUBLIC NOTICE: In compliance with the Americans with Disabilities Act, if you need special assistance to participate in this meeting, please contact the Transportation Commission Secretary at (760) 878-0201. Notification 48 hours prior to the meeting will enable the Inyo County Local Transportation Commission to make reasonable arrangements to ensure accessibility to this meeting (28CFR 35. 102-35. ADA Title II).

January 18, 2023

9:00 a.m. Open Meeting

- 1. Introductions
- 2. Roll Call
- **3.** Public Comment
- **4.** Presentation by Inyo County Counsel regarding the Brown Act and teleconference rules upon termination of the COVID-19 state of emergency Rescheduled to February 15th meeting.

ACTION ITEMS

1. Election of Officers - The LTC By-Laws state the Chair and Vice-Chair shall be nominated and then elected at the first meeting of the calendar year.

2. Consent Agenda

- a. Staff of the Local Transportation Commission Request your Commission authorize the February 15th, 2023, meeting during a state of emergency to be conducted virtually, in accordance with AB 361.
- b. Staff of the Local Transportation Commission Request approval of the minutes of the meeting of November 16, 2022.
- c. Staff of the Local Transportation Commission Request approval of the minutes of the Special AB361 meeting of December 15, 2022.

DISCUSSION ITEMS

- **3.** Adam Barnett Public Services Staff Officer of the US Forest Service, Inyo National Forest is available to hear Commissioner input regarding trailhead capacity and improvements.
- 4. Caltrans Presentation of Projects in Inyo County

INFORMATIONAL ITEMS

- **5.** FY2021-2022 City of Bishop Pavement Management Report
- **6.** FY2022-2023 Q1 Overall Work Plan and Rural Planning Assistance invoice
- 7. FY2020-2021 Financial Transactions Report
- **8.** ESTA Report
 - ESTA Executive Director staff report dated 12/01/2022
- **9.** Caltrans Report
 - Sustainable Transportation Planning Grant Program
- **10.** City of Bishop Report
- **11.** Tribal Report
- **12.** DVNP Report
- **13.** USFS Report

- **14.** Executive Director's Report
 - Tri County MOU Update
- **15.** Reports from all members of the Inyo County LTC

CORRESPONDENCE

None

ADJOURNMENT

Adjourned until 9 a.m., Wednesday February 15, 2023

UPCOMING AGENDA ITEMS

- California Road Charge Program and Pilot Project
- Social Services Transit Advisory Committee meeting and Unmet Needs meeting & public hearing
- FY2023-2024 Draft Overall Work Program due March 1st
- FY2023-2024 LTF and STA allocations estimates due March 1st
- RTP and ATP project prioritization
- MOU and negotiations Inyo County LTC, Mono County LTC, and Kern Cog



INYO COUNTY LOCAL TRANSPORTATION COMMISSION



P.O. DRAWER Q INDEPENDENCE, CA 93526 PHONE: (760) 878-0201 FAX: (760) 878-2001

Michael Errante Executive Director

STAFF REPORT

MEETING: January 18, 2023

PREPARED BY: Justine Kokx, Transportation Planner

SUBJECT: Action Item No. 1 - Election of Officers

STAFF RECOMMENDATION:

Nominate and then vote to elect Inyo County Local Transportation Commission (ICLTC) commissioners to serve as Chair and Vice-Chair of the ICLTC for the 2023 calendar year.

BACKGROUND:

Section 4 of the Inyo County LTC By-Laws states:

Officers of the ICLTC shall be elected during the first meeting of each year and shall consist of a Chairperson and a Vice-Chairperson.

In 2022, the Chair of the ICLTC has been Celeste Berg, and the Vice-Chair has been Doug Thompson.

The Current Chair calls for nominations for the new Chair. Do the Roll Call. Next, the new Chair calls for nominations for Vice-Chair. Conduct the Roll Call. New Chair then takes the lead of the meetings from that point.

Agenda Item No. 1 Page 1



INYO COUNTY LOCAL TRANSPORTATION COMMISSION



P.O. DRAWER Q INDEPENDENCE, CA 93526 PHONE: (760) 878-0201 FAX: (760) 878-2001

Michael Errante, Executive Director

MINUTES

INYO COUNTY LOCAL TRANSPORTATION COMMISSION

On-line Only

All members of the public are encouraged to participate in the discussion of any items on the Agenda. Questions and comments will be accepted via e-mail to: jkokx@invocountv.us. Any member of the public may also make comments during the scheduled "Public Comment" period on this agenda concerning any subject related to the Inyo County Local Transportation Commission. PUBLIC NOTICE: In compliance with the Americans with Disabilities Act, if you need special assistance to participate in this meeting, please contact the Transportation Commission Secretary at (760) 878-0201. Notification 48 hours prior to the meeting will enable the Inyo County Local Transportation Commission to make reasonable arrangements to ensure accessibility to this meeting (28CFR 35. 102-35. ADA Title II).

November 16, 2022

9:02 a.m. Open Meeting

1. Roll Call

Commissioners Present:

Stephen Muchovej Celeste Berg Doug Thompson Jose Garcia

Others Present:

John Pinckney Inyo County Public Works
Shannon Platt Inyo County Public Works
Nora Gamino City of Bishop Public Works Director
Don Gockley Inyo County Public Works
Justine Kokx Inyo County Public Works
Neil Peacock Caltrans
Adam Weitzmann Caltrans

2. Public Comment

No Comment

ACTION ITEMS

3. Consent Agenda

- a. Staff of the Local Transportation Commission Request your Commission authorize future meetings during a state of emergency to be conducted virtually, in accordance with AB 361.
- b. Staff of the Local Transportation Commission Request approval of the minutes of the meeting of September 28, 2022.
- c. Staff of the Local Transportation Commission Request approval of the minutes of the Special AB361 meeting of October 26, 2022.
- d. Staff of the Local Transportation Commission Request Commission adopt via Resolution No. 2022-12 Title VI of the Inyo County Code and the Inyo County Purchasing Policy.

*Motion to approve was made by Commissioner Muchovej and seconded by Commissioner Garcia. All in favor.

4. Staff of the Local Transportation Commission - Request your Commission approve via Minute Order Amendment No. 4 to the contract with LSC Transportation Consultants, Inc., in the amount of \$47,615 to prepare an update to the 2015 Active Transportation Plan.

Justine reviewed the active projects and documents LSC has been involved with, noting that they prepared a successful ATP grant application for Lone Pine sidewalks ADA project. Asked the Commission to approve amendment no. 4 to update the 2015 Active Transportation Plan.

*Motion to approve was made by Commissioner Muchovej and seconded by Commissioner Garcia. All in favor.

5. Staff of the Local Transportation Commission – Request your Commission approve via Minute Order the contract in the amount of \$7,850 with the Center for Economic Development of CSU Chico to prepare an Economic and Demographic Profile of Inyo County, emphasizing disadvantaged community breakdowns by community and tribe.

Justine talked about the value the Center for Economic Development (CED) has provided to counties and RTPA's using their economic and demographic profiles for identification of community needs and accessing needed data for grant proposals. She asked CED to add a layer of detail for each community to underscore if possible and in what way each community can be defined as underserved or disadvantaged. Chair Berg appreciated the report and thinks it might be useful. Commissioner Muchovej agrees that it would be useful. One concern is that it is not the place of the LTC to fund this when it can be used throughout the County. Only three indicators are directly related to transportation, travel time to work commute patterns and mode type. What will be cut to pay for this? Chair Berg thinks the report more broadly represents the rural nature of the County, a little broader than those three indicators. John Pinckney mentioned that the planning funds from Caltrans that are for planning purposes and are fairly discretionary. One of our goals is to obtain more grant funds. The problem is we are not adequately prepared to go after grants. County does fund the Ferguson Group that help prepare the Build and Raise grants. No easy mechanism to share

the cost with County. A valid point that it would benefit other entities. Commissioner Muchovej asked if the funds would come from planning funds, and would it be an appropriate expenditure for the planning funds to do a demographic study? John responded he believes yes, demographics have become the driver of these grants, how they are scored. Thinks Siebu to School proposal should have won, but it did not. The question is how we make it more alive and more competitive, believes more resources may be the answer. Neil Peacock agreed, the demographic data is the core of planning, and he disadvantaged community is the juice behind the competitiveness. Vice Chair Thompson echoed the need for transportation in disadvantaged communities and tribes without the information it's like a void. The more background information we have the better, especially in terms of disadvantaged communities. Nora Gamino added that she had worked on two ATP grant applications, one of them scored ten points lower because it didn't benefit a DAC. Additional comments from the group were in general support of the report. Commissioner Muchovej specified that he is in support of the report, as long as future reports updates are not to be fully funded by the LTC. In the past it was the RCRC, it's not a lot of money, but future refreshes should be funded by other departments. Chair Berg concurred.

*Motion to approve was made by Commissioner Muchovej and seconded by Commissioner Garcia. All in favor.

6. Staff of the Local Transportation Commission – Request your Commission approve Resolution No. 2022-11 to amend the FY2022-2023 Overall Work Program to program the carry over funding from FY2021-2022 in the amount of \$57,500.

Justine summarized the proposed amendments to the OWP for FY2022-2023. John Pinckney added that last year the LTC did not fully expend its prior year allocation, missed it by about \$2,500.

*Motion to approve was made by Commissioner Muchovej and seconded by Vice Chair Thompson. All in favor.

DISCUSSION ITEMS

7. Presentation of the Inyo County Road Department Capital Improvement Plan – Inyo County Public Works Deputy Director, Shannon Platt.

Shannon Platt presented the Road Department Capital Improvement Plan. May set aside some RMRA funds to augment Lone Pine streets rehab project. John Pinckney added that were looking to add about \$1 million. Better bang for the buck, it's been great to have the SB1/HUTA gas tax to fund work that needs to be done. Allows us to add matching funds to score higher on grant applications.

Commissioner Muchovej asked about plans to rehabilitate Upper Rock Creek Rd. Shannon clarified that the County maintains the road to the pack station and stops there. Stephen questioned this, Shannon replied that yes, the last bit is on the County's maintained mileage, but there's always been a discrepancy between the USFS and the County about who is responsible. Nora - speaking from her former experience with the USFS - concurred that the USFS does try to maintain it. One of the

avenues the USFS had been exploring was to collaborate with the County for a FLAP grant to widen the road and repair the bridges. It's beyond the capability of the USFS to maintain, it's always been a gray area about whose responsibility it to maintain. Justine reminded they commission that they approved this portion for a PSR to prepare a future FLAP grant, it was third or fourth on the list. Vice Chair Thompson mentioned Buttermilk Road and Movie Road as also needing maintenance. Real dust problems out there.

INFORMATIONAL ITEMS

8. USFS response to the inquiry about the 2013 Alternative Transportation Study and trailhead capacity – Staff has requested USFS' participation at an upcoming meeting.

Justine found the right person at the USFS to come to a future meeting to talk about trailhead capacity. Vice Chair Thompson brought up the issue of long-term parking. It's like having two parking lots, one for short term and the other for long term with shuttle parking at additional trailheads. Different quota system has impacted parking. Need 7-day service for transit. Commissioner Muchovej asked if there was a plan to update the study, looks like no. Nora concurred with Doug, there is an issue with long term parking. The transportation study is still valid in terms of options and constraints. Very complex and USFS is trying but is very constrained about what they can to do to ease capacity issues.

- **9.** ESTA Report
- 10. Tribal Report
- **11.** DVNP Report
- 12. Caltrans Report

Neil Peacock reported that Adam Weitzmann is leaving for 6 months to take advantage of a rotational program. His replacement will be at the next meeting. Provided updates about winter storm closures and Death Valley repairs. Funding – Sustainable transportation planning grant coming up. Application period window is 6-8 weeks. Get ready now. Climate Adaptation funding and strategic partnership funding also coming up. EV zero emission funding opportunities are upcoming. They are putting together a staff report to share with the Commission. NEVI deployment \$380 million for the state to hire a vendor to build out the EV corridors. Other monies also coming. They will work with LTC staff to prepare maps for EV needs that are not on the NEVI corridors. \$2.5 billion coming out from Federal programs. CA Air Resources Board funding opportunities for fleet upgrades. Manor Market project PID has received comments, Olancha Cartago construction is moving along. Rough grading of the alignment. Will present a roundup of projects happening in Inyo to the County BOS on December 6th. Vice Chair Thompson asked about Olancha Cartago, there was lots of flooding during the last storm. Neil responded that the over winterization would take care of flooding concerns. Neil asked about the protocol for responding to Commissioners' questions. Chair Berg's preference would be to have the answers directed to everyone. Doug mentioned that the monthly Olancha Cartago reports are not as frequent lately.

Google Earth also shows the new alignment, how is that possible? Neil thinks that perhaps Doug is linked with a specific utility provided by a project manager for that project. Just a guess. Doug would like all the Commissioners to have access to this utility as well. Neil will investigate for the whole Commission.

13. City of Bishop Report

Nora Gamino introduced herself as the new Public Works Director for the City of Bishop. She is in the process of diving into all the projects. E. Line St Bridge design process is now underway. Wants to also develop a five-year CIP program.

14. Executive Director's Report

None

15. Reports from all members of the Inyo County LTC

Muchovej wants information about the maintenance schedule of Buttermilk Road. How much it ends up costing, how often do we grade, etc.

Vice Chair Thompson brought up the tragic traffic death that occurred south of Lone Pine. People drive too fast in rural areas and through the towns. They don't even realize they are driving through towns. Enforcement doesn't really have an effect. Flashing light north of town has been broken for months. From the south, coming north into Lone Pine, it feels like open road. Need traffic calming. Has always suggested a stop light at Hwy 136. Roundabouts slow people down, but they also cause accidents. A trade off.

Commissioner Muchovej brought up that Caltrans' top priority is safety. Neil concurred that safety is a top priority, data driven. Reconnecting communities grant program could address safety concerns along the entire corridor. He will elevate this conversation to Director Dermody and will follow up with a response.

Vice Chair Thompson request that the MOU with San Bernardino be re-visited.

Neil will be meeting with Ahron Hakimi of Kern Cog later this week.

CORRESPONDENCE

None

ADJOURNMENT

Adjourned at 10:32 a.m. until 9 a.m., Wednesday December 21, 2022

UPCOMING AGENDA ITEMS

- MOU and negotiations Inyo County LTC, Mono County LTC, and Kern Cog
- City of Bishop Pavement Management Program Report



INYO COUNTY LOCAL TRANSPORTATION COMMI

P.O. DRAWER Q INDEPENDENCE, CA 93526 PHONE: (760) 878-0201 FAX: (760) 878-2001

Michael Errante, Executive Director

SPECIAL MEETING MINUTES

INYO COUNTY LOCAL TRANSPORTATION COMMISSION

All members of the public are encouraged to participate in the discussion of any items on the Agenda. Questions and comments will be accepted via e-mail to: jkokx@invocountv.us

Any member of the public may also make comments during the scheduled "Public Comment" period on this agenda concerning any subject related to the Inyo County Local Transportation Commission.

PUBLIC NOTICE: In compliance with the Americans with Disabilities Act, if you need special assistance to participate in this meeting, please contact the Transportation Commission Secretary at (760) 878-0201. Notification 48 hours prior to the meeting will enable the Inyo County Local Transportation Commission to make reasonable arrangements to ensure accessibility to this meeting (28CFR 35. 102-35. ADA Title II).

December 15, 2022

9:00 a.m. Open Meeting

1. Roll Call

Commissioners Present:

Jennifer Roeser

Doug Thompson

Jose Garcia

Celeste Berg

Others Present:

Justine Kokx

Brandon Bardonnex

Darcia Blackdeer-Lent

2. Public Comment

Justine introduced Brandon Bardonnex who has accepted LTC secretary duties

ACTION ITEMS

3. Request your Commission authorize future meetings during a state of emergency to be conducted virtually, in accordance with AB 361.

*Motion to approve was made by Commissioner Garcia and seconded by Commissioner Roeser. All in favor.

<u>ADJOURNMENT</u>

Adjourned until 9 a.m., Wednesday January 18, 2023





2021-2022

City of Bishop, Pavement Management Program Update.



1(PHOTO BY TONY MILICI)

County of Inyo
Local Transportation Commission
2021-2022

Local Transportation Commission Pavement Management Program Fiscal Year 2021/2022

Completed By

Local Transportation Commission
P.O. Drawer Q Independence, CA 93526





TABLE OF CONTENTS

BACKGROUND	4
CITY OF BISHOP PAVEMENT	
CONDITION	4-6
CONCLUSIONS	7
RECOMMENDATIONS	7

Appendix:

- Inventory Sorted by Branch and Section
- Inventory by PCI High To Low





LIST OF FIGURES

Figure 1. PCI Condition Categories	5
Figure 2. Examples of Streets with Different PCI's	5
Figure 3. Pavement condition summary	6
Figure 4. Pavement Management Strategies Overview	8
<u>Figure</u>	
Breakdown of Bishop overall PCI (2013 – 2022)	6





Background

The 2022 LTC Pavement Management Program (PMP) report for the City of Bishop is the first year LTC staff has conducted distress inspections within the City limits. Previously inspections were performed by a consultant.

The PMP provides a valuable tool in the tracking of the City of Bishop & County of Inyo paved road networks, the PMP offers evaluation of the current pavement condition and allows projections of the future conditions of our roadway systems.

LTC staff updates the City of Bishop's MicroPaver database every three years, by collecting pavement condition data on every paved road within the City of Bishop roadway network. This has been performed to monitor the impact of pavement deterioration, and effectiveness of maintenance and rehabilitation (M&R) activities as well as to determine a pavement condition index (PCI).

As part of the continued implementation of the PMP, LTC staff maintains a MicroPaver database containing all roads within their jurisdiction. This report provides an overview of the City of Bishop asphalt conditions, as well as an inventory report of each pavement section within the road network.

City of Bishop Network Pavement Condition

The City of Bishop is responsible for the repair and maintenance of approximately 17.7 centerline miles of pavements. The PCI is a measurement of the pavement grade or condition that ranges from 0 to 100. A newly constructed or overlaid road would have a PCI of 100, while a poor to failed road would have a PCI of 25 or less. Figure 1 is an overview of the PCI categories. Figure 2 illustrates example photos of streets with a range of different PCIs. The very poor to failed is represented as 0 to 25, Poor is 25 to 55, Fair is 55 to 70 and Good to Excellent is 70 to 100. The current survey of City of Bishop shows an average PCI of 52.5.





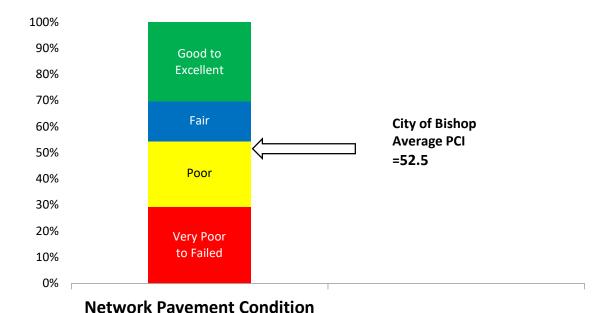


FIGURE 1: PCI CONDITION CATEGORIES




FIGURE 2: EXAMPLES OF STREETS WITH DIFFERENT PCIS





There are a total of 235 roadway sections within the City of Bishop's pavement network. Of the 235 distress samples collected, 23 sections fell into the poor to failed category, 118 sections fell into the poor category, 38 sections fell into the fair category, & 56 sections fell into the excellent category. Figure 3 is a chart of the 235 sections sampled, the failed poor to category accounts for 10% of the entire City of Bishop Road network, the poor category accounts for 50%, the fair category accounts for 16%, & the excellent accounts for 24%.

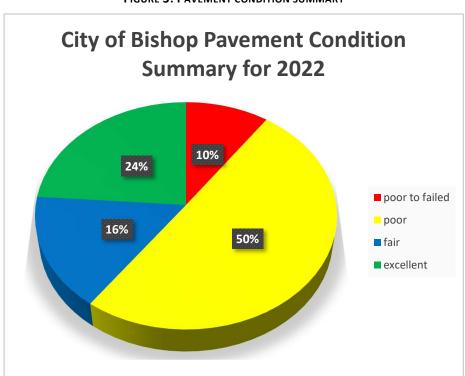


FIGURE 3: PAVEMENT CONDITION SUMMARY

TABLE: BREAKDOWN OF BISHOP OVERALL PCI (2013 - 2022)

Average PCI	Average PCI	Average PCI	Average PCI
2013	2016	2019	2022
56	58	55	52





The condition survey of all streets and alleys, was conducted between September 28th, 2022, and October 4th, 2022, and included a survey of all city road sections. While conducting pavement condition inspections, pavement condition data was entered into our MicroPaver PMS database, and a PCI was calculated for each section.

In this process, the PCI of the roads start at 100 (no distress) and deduct values are applied based on the existence of present distresses. Deduct values are determined for each distress and act as a weighting factor to reflect the impact on the structural integrity and pavement surface condition. Assigned deduct values are a function of the distress type, extent, and severity. Deduct values for each distress type present are then combined and subtracted from 100 to determine the PCI of the pavement. The sum of the individual deducts is adjusted based on the total number and magnitude of distress.

Conclusions

This year, the City of Bishop's average PCI was 52.5. which falls into the poor category. The last report generated for the City of Bishop was in 2019, and the average PCI of the City's roadway network was 56. This year's report shows a sharp decrease in the overall PCI of the City of Bishop roadway network.





Recommendations

LTC staff recommends that the City of Bishop consider:

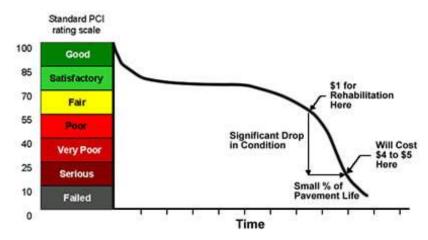


Figure 4: PAVMENT MANAGEMENT LIFECYCLE COST ANALYSIS

- Continue to update the pavement management system by keeping communication with LTC staff of M&R activities to maintain an accurate representation of the City's Road network.
- Continue to fund the current preventive maintenance strategies as aggressively as possible.
- Use the provided PCI index to prioritize low-cost solutions. Maintenance and repair of roads that are just beginning to decline is much more economical than waiting and doing full-depth rehab or overlay.
- Consider M&R alternatives that will "stretch the maintenance dollar", such as fog seals, slurry seals, crack seals, mastic, micro surfacing and rubberized seals.
- As funds allow overlay, and rehabilitate higher ADT failed roadways.

Pavement preservation treatments should be assigned based on the overall PCI for each roadway branch. Pavement sections with a PCI of between 90 and 100, require no treatment to be applied. Good-to-excellent asphalt pavements with a PCI 70 and above, are best-suited for pavement preservation treatments such as





fog seals, chip seals, and slurry seals. These treatments are usually applied at intervals of 5-to-7 years depending on the type of road and traffic volume. As pavements deteriorate, treatments that address structural adequacy are required. Hot mix asphalt overlays are usually applied at varying thicknesses to pavements with PCIs between 25 and 69. When pavement have a PCI in the failed category with a PCI of 25 and below, reconstruction is typically required.

The following image shows actual benefits for a road network that implemented the use of MicroPaver in 2010. The green path (upper right) shows the installation's calculated pavement condition when following the MicroPaver system. The red path (lower right) shows the consequence of continuing with an ad hoc approach (worst first) for identifying and timing maintenance and rehabilitation needs. The projected M&R cost avoidance for that road network is \$34 million over 10 years.

In addition to reducing pavement maintenance costs, MicroPaver helps to improve quality of life by promoting timely repair of damaged pavements, providing smoother rides, and reducing travel delays.

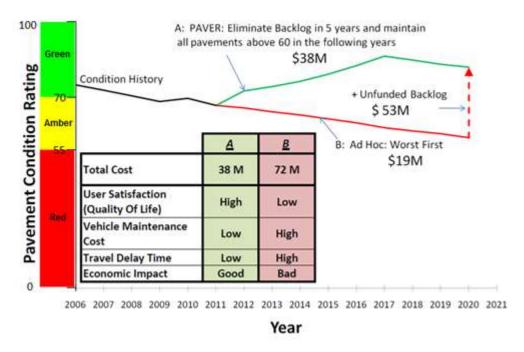


FIGURE 5: PAVEMENT MANAGEMENT LIFECYCLE SAVINGS BREAKDOWN





Appendix

Section Inventory and PCI Report (Sorted by Section ID)

This report lists a variety of section description information and the PCI of each of City of Bishop's pavement sections. It lists the street (branch) section ID, use, functional class (rank), number of lanes, date at last inspection, and PCI.

Rank: or functional class, A, B, C, D, or E.

- A. Rural Arterial
- B. Urban Collector
- C. Rural Major Collector
- D. Rural Local
- E. Rural Minor Collector





Network Name	NetworkID	Branch Name	Sections	Lanes	Section Rank	Date	PCI
CITY OF BISHOP	BISHOP	ACADEMY STREET	3	2	E	09-28-2022	33.00
CITY OF BISHOP	BISHOP	ACADEMY STREET	3	2	E	09-28-2022	48.00
CITY OF BISHOP	BISHOP	ACADEMY STREET	3	2	E	09-28-2022	95.00
CITY OF BISHOP	BISHOP	ALLEYA	1	1	E	10-04-2022	32.00
CITY OF BISHOP	BISHOP	ALLEY B	1	1	E	10-04-2022	27.00
CITY OF BISHOP	BISHOP	ALLEY C	2	1	E	10-04-2022	16.00
CITY OF BISHOP	BISHOP	ALLEY C	2	1	E	10-04-2022	16.00
CITY OF BISHOP	BISHOP	ALLEY D	2	1	E	10-04-2022	51.00
CITY OF BISHOP	BISHOP	<i>ALLEY D</i>	2	1	E	10-04-2022	46.00
CITY OF BISHOP	BISHOP	ALLEYE	4	1	E	10-04-2022	29.00
CITY OF BISHOP	BISHOP	ALLEYE	4	1	E	10-04-2022	14.00
CITY OF BISHOP	BISHOP	ALLEYE	4	1	Ε	10-04-2022	21.00
CITY OF BISHOP	BISHOP	ALLEYE	4	1	E	10-04-2022	9.00
CITY OF BISHOP	BISHOP	<i>ALLEY F</i>	4	1	E	10-04-2022	65.00
CITY OF BISHOP	BISHOP	ALLEY F	4	1	E	10-04-2022	20.00
CITY OF BISHOP	BISHOP	ALLEY F	4	1	E	10-04-2022	33.00
CITY OF BISHOP	BISHOP	ALLEY F	4	1	E	10-04-2022	39.00
CITY OF BISHOP	BISHOP	ALLEY G	2	1	E	10-04-2022	38.00
CITY OF BISHOP	BISHOP	ALLEY G	2	1	E	10-04-2022	75.00
CITY OF BISHOP	BISHOP	ALLEY H	2	1	E	10-04-2022	78.00
CITY OF BISHOP	BISHOP	ALLEY H	2	1	E	10-04-2022	13.00
CITY OF BISHOP	BISHOP	ALLEY I	2	1	E	10-04-2022	34.00
CITY OF BISHOP	BISHOP	ALLEY I	2	1	E	10-04-2022	48.00
CITY OF BISHOP	BISHOP	<i>ALLEY J</i>	1	1	E	10-04-2022	16.00
CITY OF BISHOP	BISHOP	ALLEY K	2	1	E	10-04-2022	30.00
CITY OF BISHOP	BISHOP	ALLEYK	2	1	E	10-04-2022	22.00
CITY OF BISHOP	BISHOP	ALLEYL	1	1	E	10-04-2022	40.00
CITY OF BISHOP	BISHOP	ALLEYM	1	1	E	10-04-2022	71.00
CITY OF BISHOP	BISHOP	ALLEYN	1	1	E	10-04-2022	71.00
CITY OF BISHOP	BISHOP	ALLEY O	3	1	E	10-04-2022	39.00
CITY OF BISHOP	BISHOP	ALLEY O	3	1	E	10-04-2022	40.00
CITY OF BISHOP	BISHOP	ALLEY O	3	1	E	10-04-2022	7.00
CITY OF BISHOP	BISHOP	ALLEY P	3	1	E	10-04-2022	50.00
CITY OF BISHOP	BISHOP	ALLEY P	3	1	E	10-04-2022	42.00
CITY OF BISHOP	BISHOP	ALLEY P	3	1	E	10-04-2022	42.00
CITY OF BISHOP	BISHOP	ALLEY Q	3	1	E	10-04-2022	78.00

Network Name	NetworkID	Branch Name	Sections	Lanes	Section Rank	Date	PCI
CITY OF BISHOP	BISHOP	ALLEY Q	3	1	E	10-04-2022	57.00
CITY OF BISHOP	BISHOP	ALLEY Q	3	1	E	10-04-2022	58.00
CITY OF BISHOP	BISHOP	ALLEYR	3	1	E	10-04-2022	53.00
CITY OF BISHOP	BISHOP	ALLEYR	3	1	E	10-04-2022	20.00
CITY OF BISHOP	BISHOP	ALLEYR	3	1	E	10-04-2022	35.00
CITY OF BISHOP	BISHOP	ALLEYS	1	1	E	10-04-2022	29.00
CITY OF BISHOP	BISHOP	ALLEY T	2	1	E	10-04-2022	11.00
CITY OF BISHOP	BISHOP	ALLEY T	2	1	E	10-04-2022	36.00
CITY OF BISHOP	BISHOP	BRUCE STREET	1	2	E	09-29-2022	43.00
CITY OF BISHOP	BISHOP	BUSH STREET	1	2	E	09-29-2022	61.00
CITY OF BISHOP	BISHOP	CENTRAL AVENUE	1	2	E	09-29-2022	43.00
CITY OF BISHOP	BISHOP	CHAMBERLAIN STREET	1	2	Ε	09-28-2022	69.00
CITY OF BISHOP	BISHOP	CHURCH STREET	3	2	С	09-28-2022	18.00
CITY OF BISHOP	BISHOP	CHURCH STREET	3	2	С	09-28-2022	26.00
CITY OF BISHOP	BISHOP	CHURCH STREET	3	2	С	09-28-2022	95.00
CITY OF BISHOP	BISHOP	CLARKE STREET	5	2	E	09-29-2022	27.00
CITY OF BISHOP	BISHOP	CLARKE STREET	5	2	E	09-29-2022	47.00
CITY OF BISHOP	BISHOP	CLARKE STREET	5	2	E	09-29-2022	57.00
CITY OF BISHOP	BISHOP	CLARKE STREET	5	2	E	09-29-2022	100.00
CITY OF BISHOP	BISHOP	CLARKE STREET	5	2	E	09-29-2022	23.00
CITY OF BISHOP	BISHOP	COATS STREET	1	2	E	09-28-2022	67.00
CITY OF BISHOP	BISHOP	CROSBY STREET	1	2	E	09-28-2022	67.00
CITY OF BISHOP	BISHOP	E. ELM STREET	3	2	С	09-29-2022	95.00
CITY OF BISHOP	BISHOP	E. ELM STREET	3	2	С	09-29-2022	44.00
CITY OF BISHOP	BISHOP	E. ELM STREET	3	2	С	09-29-2022	47.00
CITY OF BISHOP	BISHOP	E. LINE STREET	8	2	A	09-29-2022	32.00
CITY OF BISHOP	BISHOP	E. LINE STREET	8	2	А	09-29-2022	46.00
CITY OF BISHOP	BISHOP	E. LINE STREET	8	2	А	09-29-2022	42.00
CITY OF BISHOP	BISHOP	E. LINE STREET	8	2	А	09-29-2022	40.00
CITY OF BISHOP	BISHOP	E. LINE STREET	8	2	А	09-29-2022	75.00
CITY OF BISHOP	BISHOP	E. LINE STREET	8	2	А	09-29-2022	13.00
CITY OF BISHOP	BISHOP	E. LINE STREET	8	2	А	09-29-2022	45.00
CITY OF BISHOP	BISHOP	E. LINE STREET	8	2	А	09-29-2022	71.00
CITY OF BISHOP	BISHOP	E. PINE STREET	8	2	С	09-29-2022	75.00
CITY OF BISHOP	BISHOP	E. PINE STREET	8	2	С	09-29-2022	66.00
CITY OF BISHOP	BISHOP	E. PINE STREET	8	2	С	09-29-2022	72.00

Network Name	NetworkID	Branch Name	Sections	Lanes	Section Rank	Date	PCI
CITY OF BISHOP	BISHOP	E. PINE STREET	8	2	С	09-29-2022	73.00
CITY OF BISHOP	BISHOP	E. PINE STREET	8	2	С	09-29-2022	57.00
CITY OF BISHOP	BISHOP	E. PINE STREET	8	2	С	09-29-2022	66.00
CITY OF BISHOP	BISHOP	E. PINE STREET	8	2	С	09-29-2022	74.00
CITY OF BISHOP	BISHOP	E. PINE STREET	8	2	С	09-29-2022	75.00
CITY OF BISHOP	BISHOP	E. SOUTH STREET	4	2	С	09-29-2022	37.00
CITY OF BISHOP	BISHOP	E. SOUTH STREET	4	2	С	09-29-2022	27.00
CITY OF BISHOP	BISHOP	E. SOUTH STREET	4	2	С	09-29-2022	67.00
CITY OF BISHOP	BISHOP	E. SOUTH STREET	4	2	С	09-29-2022	25.00
CITY OF BISHOP	BISHOP	E. YANEY STREET	3	2	С	09-29-2022	58.00
CITY OF BISHOP	BISHOP	E. YANEY STREET	3	2	С	09-29-2022	49.00
CITY OF BISHOP	BISHOP	E. YANEY STREET	3	2	С	09-29-2022	24.00
CITY OF BISHOP	BISHOP	EDWARD STREET	1	2	E	09-28-2022	76.00
CITY OF BISHOP	BISHOP	FULTON STREET	1	2	E	09-28-2022	71.00
CITY OF BISHOP	BISHOP	GROVE STREET	8	2	С	09-28-2022	66.00
CITY OF BISHOP	BISHOP	GROVE STREET	8	2	С	09-28-2022	68.00
CITY OF BISHOP	BISHOP	GROVE STREET	8	2	С	09-28-2022	72.00
CITY OF BISHOP	BISHOP	GROVE STREET	8	2	С	09-28-2022	72.00
CITY OF BISHOP	BISHOP	GROVE STREET	8	2	С	09-28-2022	81.00
CITY OF BISHOP	BISHOP	GROVE STREET	8	2	С	09-28-2022	74.00
CITY OF BISHOP	BISHOP	GROVE STREET	8	2	С	09-28-2022	86.00
CITY OF BISHOP	BISHOP	GROVE STREET	8	2	С	09-28-2022	30.00
CITY OF BISHOP	BISHOP	HAMMON STREET	4	2	E	09-28-2022	37.00
CITY OF BISHOP	BISHOP	HAMMON STREET	4	2	E	09-28-2022	45.00
CITY OF BISHOP	BISHOP	HAMMON STREET	4	2	E	09-28-2022	28.00
CITY OF BISHOP	BISHOP	HAMMON STREET	4	2	E	09-28-2022	43.00
CITY OF BISHOP	BISHOP	HANBY AVENUE	6	2	E	09-29-2022	60.00
CITY OF BISHOP	BISHOP	HANBY AVENUE	6	2	E	09-29-2022	91.00
CITY OF BISHOP	BISHOP	HANBY AVENUE	6	2	E	09-29-2022	93.00
CITY OF BISHOP	BISHOP	HANBY AVENUE	6	2	E	09-29-2022	64.00
CITY OF BISHOP	BISHOP	HANBY AVENUE	6	2	E	09-29-2022	93.00
CITY OF BISHOP	BISHOP	HANBY AVENUE	6	2	E	09-29-2022	48.00
CITY OF BISHOP	BISHOP	HIGH STREET	2	2	E	09-29-2022	39.00
CITY OF BISHOP	BISHOP	HIGH STREET	2	2	E	09-29-2022	32.00
CITY OF BISHOP	BISHOP	HOBSON STREET	3	2	E	09-29-2022	36.00
CITY OF BISHOP	BISHOP	HOBSON STREET	3	2	E	09-29-2022	32.00

Network Name	NetworkID	Branch Name	Sections	Lanes	Section Rank	Date	PCI
CITY OF BISHOP	BISHOP	HOBSON STREET	3	2	E	09-29-2022	60.00
CITY OF BISHOP	BISHOP	HOME STREET	7	2	С	09-28-2022	88.00
CITY OF BISHOP	BISHOP	HOME STREET	7	2	С	09-28-2022	84.00
CITY OF BISHOP	BISHOP	HOME STREET	7	2	С	09-28-2022	91.00
CITY OF BISHOP	BISHOP	HOME STREET	7	2	С	09-28-2022	93.00
CITY OF BISHOP	BISHOP	HOME STREET	7	2	С	09-28-2022	95.00
CITY OF BISHOP	BISHOP	HOME STREET	7	2	С	09-28-2022	73.00
CITY OF BISHOP	BISHOP	HOME STREET	7	2	С	09-28-2022	82.00
CITY OF BISHOP	BISHOP	HOWARD STREET	1	2	E	09-29-2022	26.00
CITY OF BISHOP	BISHOP	IRIS STREET	1	2	E	10-04-2022	36.00
CITY OF BISHOP	BISHOP	JAY STREET	1	2	С	09-28-2022	29.00
CITY OF BISHOP	BISHOP	JOHNSTON DRIVE	1	2	Ε	09-29-2022	28.00
CITY OF BISHOP	BISHOP	KELSO ROAD	3	2	E	09-28-2022	42.00
CITY OF BISHOP	BISHOP	KELSO ROAD	3	2	E	09-28-2022	55.00
CITY OF BISHOP	BISHOP	KELSO ROAD	3	2	E	09-28-2022	45.00
CITY OF BISHOP	BISHOP	KEOUGH STREET	2	2	E	09-28-2022	45.00
CITY OF BISHOP	BISHOP	KEOUGH STREET	2	2	E	09-28-2022	45.00
CITY OF BISHOP	BISHOP	LAGOON STREET	4	2	С	09-28-2022	32.00
CITY OF BISHOP	BISHOP	LAGOON STREET	4	2	С	09-28-2022	49.00
CITY OF BISHOP	BISHOP	LAGOON STREET	4	2	С	09-28-2022	69.00
CITY OF BISHOP	BISHOP	LAGOON STREET	4	2	С	09-28-2022	77.00
CITY OF BISHOP	BISHOP	LEE STREET	1	2	E	09-28-2022	78.00
CITY OF BISHOP	BISHOP	MACIVER LANE	1	2	E	09-29-2022	80.00
CITY OF BISHOP	BISHOP	MANDICH STREET	2	2	С	09-28-2022	41.00
CITY OF BISHOP	BISHOP	MANDICH STREET	2	2	С	09-28-2022	17.00
CITY OF BISHOP	BISHOP	MAPLE STREET	1	2	Ε	09-28-2022	38.00
CITY OF BISHOP	BISHOP	MAY STREET	7	2	E	09-29-2022	29.00
CITY OF BISHOP	BISHOP	MAY STREET	7	2	E	09-29-2022	32.00
CITY OF BISHOP	BISHOP	MAY STREET	7	2	E	09-29-2022	95.00
CITY OF BISHOP	BISHOP	MAY STREET	7	2	E	09-29-2022	53.00
CITY OF BISHOP	BISHOP	MAY STREET	7	2	E	09-29-2022	35.00
CITY OF BISHOP	BISHOP	MAY STREET	7	2	E	09-29-2022	58.00
CITY OF BISHOP	BISHOP	MAY STREET	7	2	E	09-29-2022	38.00
CITY OF BISHOP	BISHOP	MOFFETT DRIVE	1	2	E	09-29-2022	28.00
CITY OF BISHOP	BISHOP	N. FOWLER STREET	6	2	С	09-28-2022	65.00
CITY OF BISHOP	BISHOP	N. FOWLER STREET	6	2	С	09-28-2022	31.00

Network Name	NetworkID	Branch Name	Sections	Lanes	Section Rank	Date	PCI
CITY OF BISHOP	BISHOP	N. FOWLER STREET	6	2	С	09-28-2022	58.00
CITY OF BISHOP	BISHOP	N. FOWLER STREET	6	2	С	09-28-2022	76.00
CITY OF BISHOP	BISHOP	N. FOWLER STREET	6	2	С	09-28-2022	48.00
CITY OF BISHOP	BISHOP	N. FOWLER STREET	6	2	С	09-28-2022	29.00
CITY OF BISHOP	BISHOP	N. SECOND STREET	4	2	E	09-29-2022	25.00
CITY OF BISHOP	BISHOP	N. SECOND STREET	4	2	E	09-29-2022	22.00
CITY OF BISHOP	BISHOP	N. SECOND STREET	4	2	E	09-29-2022	36.00
CITY OF BISHOP	BISHOP	N. SECOND STREET	4	2	E	09-29-2022	67.00
CITY OF BISHOP	BISHOP	N. THIRD STREET	4	2	E	09-29-2022	91.00
CITY OF BISHOP	BISHOP	N. THIRD STREET	4	2	E	09-29-2022	32.00
CITY OF BISHOP	BISHOP	N. THIRD STREET	4	2	E	09-29-2022	53.00
CITY OF BISHOP	BISHOP	N. THIRD STREET	4	2	E	09-29-2022	44.00
CITY OF BISHOP	BISHOP	N. WARREN STREET	6	2	С	09-28-2022	95.00
CITY OF BISHOP	BISHOP	N. WARREN STREET	6	2	С	09-28-2022	46.00
CITY OF BISHOP	BISHOP	N. WARREN STREET	6	2	С	09-28-2022	43.00
CITY OF BISHOP	BISHOP	N. WARREN STREET	6	2	С	09-28-2022	49.00
CITY OF BISHOP	BISHOP	N. WARREN STREET	6	2	С	09-28-2022	90.00
CITY OF BISHOP	BISHOP	N. WARREN STREET	6	2	С	09-28-2022	95.00
CITY OF BISHOP	BISHOP	PARK AVENUE	1	2	E	09-29-2022	46.00
CITY OF BISHOP	BISHOP	PIONEER LANE	1	2	E	10-04-2022	58.00
CITY OF BISHOP	BISHOP	ROME DRIVE	1	2	E	09-28-2022	79.00
CITY OF BISHOP	BISHOP	ROSE STREET	2	2	E	09-29-2022	35.00
CITY OF BISHOP	BISHOP	ROSE STREET	2	2	E	09-29-2022	34.00
CITY OF BISHOP	BISHOP	S. FIRST STREET	3	2	E	09-29-2022	52.00
CITY OF BISHOP	BISHOP	S. FIRST STREET	3	2	E	09-29-2022	74.00
CITY OF BISHOP	BISHOP	S. FIRST STREET	3	2	E	09-29-2022	54.00
CITY OF BISHOP	BISHOP	S. FOWLER STREET	4	2	С	09-28-2022	50.00
CITY OF BISHOP	BISHOP	S. FOWLER STREET	4	2	С	09-28-2022	55.00
CITY OF BISHOP	BISHOP	S. FOWLER STREET	4	2	С	09-28-2022	74.00
CITY OF BISHOP	BISHOP	S. FOWLER STREET	4	2	С	09-28-2022	40.00
CITY OF BISHOP	BISHOP	S. SECOND STREET	1	2	E	09-29-2022	98.00
CITY OF BISHOP	BISHOP	S. THIRD STREET	4	2	E	09-29-2022	33.00
CITY OF BISHOP	BISHOP	S. THIRD STREET	4	2	E	09-29-2022	38.00
CITY OF BISHOP	BISHOP	S. THIRD STREET	4	2	E	09-29-2022	44.00
CITY OF BISHOP	BISHOP	S. THIRD STREET	4	2	E	09-29-2022	48.00
CITY OF BISHOP	BISHOP	S. WARREN STREET	2	2	С	09-28-2022	37.00

Network Name	NetworkID	Branch Name	Sections	Lanes	Section Rank	Date	PCI
CITY OF BISHOP	BISHOP	S. WARREN STREET	2	2	С	09-28-2022	33.00
CITY OF BISHOP	BISHOP	SCHLEY STREET	3	2	E	09-28-2022	37.00
CITY OF BISHOP	BISHOP	SCHLEY STREET	3	2	E	09-28-2022	30.00
CITY OF BISHOP	BISHOP	SCHLEY STREET	3	2	E	09-28-2022	36.00
CITY OF BISHOP	BISHOP	SHORT STREET	4	2	E	09-29-2022	91.00
CITY OF BISHOP	BISHOP	SHORT STREET	4	2	E	09-29-2022	59.00
CITY OF BISHOP	BISHOP	SHORT STREET	4	2	E	09-29-2022	25.00
CITY OF BISHOP	BISHOP	SHORT STREET	4	2	E	09-29-2022	27.00
CITY OF BISHOP	BISHOP	SIERRA STREET	6	2	С	09-28-2022	50.00
CITY OF BISHOP	BISHOP	SIERRA STREET	6	2	С	09-28-2022	63.00
CITY OF BISHOP	BISHOP	SIERRA STREET	6	2	С	09-28-2022	62.00
CITY OF BISHOP	BISHOP	SIERRA STREET	6	2	С	09-28-2022	72.00
CITY OF BISHOP	BISHOP	SIERRA STREET	6	2	С	09-28-2022	49.00
CITY OF BISHOP	BISHOP	SIERRA STREET	6	2	С	09-28-2022	59.00
CITY OF BISHOP	BISHOP	SNEDEN STREET	3	2	E	09-29-2022	74.00
CITY OF BISHOP	BISHOP	SNEDEN STREET	3	2	E	09-29-2022	72.00
CITY OF BISHOP	BISHOP	SNEDEN STREET	3	2	E	09-29-2022	59.00
CITY OF BISHOP	BISHOP	SPRUCE STREET	4	2	С	09-29-2022	63.00
CITY OF BISHOP	BISHOP	SPRUCE STREET	4	2	С	09-29-2022	73.00
CITY OF BISHOP	BISHOP	SPRUCE STREET	4	2	С	09-29-2022	60.00
CITY OF BISHOP	BISHOP	SPRUCE STREET	4	2	С	09-29-2022	91.00
CITY OF BISHOP	BISHOP	SUNLAND DRIVE	1	1	С	10-04-2022	93.00
CITY OF BISHOP	BISHOP	SYCAMORE DRIVE	1	2	E	09-28-2022	36.00
CITY OF BISHOP	BISHOP	W. ELM STREET	7	2	С	09-28-2022	65.00
CITY OF BISHOP	BISHOP	W. ELM STREET	7	2	С	09-28-2022	33.00
CITY OF BISHOP	BISHOP	W. ELM STREET	7	2	С	09-28-2022	34.00
CITY OF BISHOP	BISHOP	W. ELM STREET	7	2	С	09-28-2022	32.00
CITY OF BISHOP	BISHOP	W. ELM STREET	7	2	С	09-28-2022	36.00
CITY OF BISHOP	BISHOP	W. ELM STREET	7	2	С	09-28-2022	48.00
CITY OF BISHOP	BISHOP	W. ELM STREET	7	2	С	09-28-2022	32.00
CITY OF BISHOP	BISHOP	W. PINE STREET	7	2	С	09-28-2022	28.00
CITY OF BISHOP	BISHOP	W. PINE STREET	7	2	С	09-28-2022	30.00
CITY OF BISHOP	BISHOP	W. PINE STREET	7	2	С	09-28-2022	11.00
CITY OF BISHOP	BISHOP	W. PINE STREET	7	2	С	09-28-2022	33.00
CITY OF BISHOP	BISHOP	W. PINE STREET	7	2	С	09-28-2022	88.00
CITY OF BISHOP	BISHOP	W. PINE STREET	7	2	С	09-28-2022	27.00

Network Name	NetworkID	Branch Name	Sections	Lanes	Section Rank	Date	PCI
CITY OF BISHOP	BISHOP	W. PINE STREET	7	2	С	09-28-2022	56.00
CITY OF BISHOP	BISHOP	W. SOUTH STREET	2	2	С	09-28-2022	16.00
CITY OF BISHOP	BISHOP	W. SOUTH STREET	2	2	С	09-28-2022	30.00
CITY OF BISHOP	BISHOP	W. YANEY STREET	5	2	С	09-28-2022	31.00
CITY OF BISHOP	BISHOP	W. YANEY STREET	5	2	С	09-28-2022	28.00
CITY OF BISHOP	BISHOP	W. YANEY STREET	5	2	С	09-28-2022	36.00
CITY OF BISHOP	BISHOP	W. YANEY STREET	5	2	С	09-28-2022	33.00
CITY OF BISHOP	BISHOP	W. YANEY STREET	5	2	С	09-28-2022	37.00
CITY OF BISHOP	BISHOP	WHITNEY ALLEY	1	2	E	09-29-2022	56.00
CITY OF BISHOP	BISHOP	WILLOW STREET	8	2	С	09-29-2022	60.00
CITY OF BISHOP	BISHOP	WILLOW STREET	8	2	С	09-29-2022	27.00
CITY OF BISHOP	BISHOP	WILLOW STREET	8	2	С	09-29-2022	95.00
CITY OF BISHOP	BISHOP	WILLOW STREET	8	2	С	09-29-2022	37.00
CITY OF BISHOP	BISHOP	WILLOW STREET	8	2	С	09-29-2022	59.00
CITY OF BISHOP	BISHOP	WILLOW STREET	8	2	С	09-29-2022	37.00
CITY OF BISHOP	BISHOP	WILLOW STREET	8	2	С	09-29-2022	34.00
CITY OF BISHOP	BISHOP	WILLOW STREET	8	2	С	09-29-2022	56.00
CITY OF BISHOP	BISHOP	WYE ROAD	2	2	С	09-29-2022	78.00
CITY OF BISHOP	BISHOP	WYE ROAD	2	2	С	09-29-2022	58.00

Appendix

Section Inventory and PCI Report (Sorted by PCI high to low)

This report lists a variety of section description information and the PCI of each of City of Bishop's pavement sections. It lists the street (branch) section ID, use, functional class (rank), number of lanes, date at last inspection, and PCI.

Rank: or functional class, A, B, C, D, or E.

- F. Rural Arterial
- G. Urban Collector
- H. Rural Major Collector
- I. Rural Local
- J. Rural Minor Collector





Network Name	NetworkID	Branch Name	Sections	Lanes	Section Rank	Date	PCI
CITY OF BISHOP	BISHOP	ACADEMY STREET	3	2	E	09-28-2022	33.00
CITY OF BISHOP	BISHOP	ACADEMY STREET	3	2	E	09-28-2022	48.00
CITY OF BISHOP	BISHOP	ACADEMY STREET	3	2	E	09-28-2022	95.00
CITY OF BISHOP	BISHOP	ALLEYA	1	1	E	10-04-2022	32.00
CITY OF BISHOP	BISHOP	<i>ALLEY B</i>	1	1	E	10-04-2022	27.00
CITY OF BISHOP	BISHOP	ALLEY C	2	1	E	10-04-2022	16.00
CITY OF BISHOP	BISHOP	ALLEY C	2	1	E	10-04-2022	16.00
CITY OF BISHOP	BISHOP	ALLEY D	2	1	E	10-04-2022	51.00
CITY OF BISHOP	BISHOP	ALLEY D	2	1	E	10-04-2022	46.00
CITY OF BISHOP	BISHOP	<i>ALLEY E</i>	4	1	E	10-04-2022	29.00
CITY OF BISHOP	BISHOP	<i>ALLEY E</i>	4	1	E	10-04-2022	14.00
CITY OF BISHOP	BISHOP	<i>ALLEY E</i>	4	1	E	10-04-2022	21.00
CITY OF BISHOP	BISHOP	<i>ALLEY E</i>	4	1	E	10-04-2022	9.00
CITY OF BISHOP	BISHOP	<i>ALLEY F</i>	4	1	E	10-04-2022	65.00
CITY OF BISHOP	BISHOP	<i>ALLEY F</i>	4	1	E	10-04-2022	20.00
CITY OF BISHOP	BISHOP	<i>ALLEY F</i>	4	1	E	10-04-2022	33.00
CITY OF BISHOP	BISHOP	ALLEY F	4	1	E	10-04-2022	39.00
CITY OF BISHOP	BISHOP	ALLEY G	2	1	E	10-04-2022	38.00
CITY OF BISHOP	BISHOP	ALLEY G	2	1	E	10-04-2022	75.00
CITY OF BISHOP	BISHOP	ALLEY H	2	1	E	10-04-2022	78.00
CITY OF BISHOP	BISHOP	ALLEY H	2	1	E	10-04-2022	13.00
CITY OF BISHOP	BISHOP	ALLEY I	2	1	E	10-04-2022	34.00
CITY OF BISHOP	BISHOP	ALLEY I	2	1	E	10-04-2022	48.00
CITY OF BISHOP	BISHOP	ALLEYJ	1	1	E	10-04-2022	16.00
CITY OF BISHOP	BISHOP	ALLEY K	2	1	E	10-04-2022	30.00
CITY OF BISHOP	BISHOP	ALLEY K	2	1	E	10-04-2022	22.00
CITY OF BISHOP	BISHOP	ALLEYL	1	1	E	10-04-2022	40.00
CITY OF BISHOP	BISHOP	ALLEYM	1	1	E	10-04-2022	71.00
CITY OF BISHOP	BISHOP	ALLEYN	1	1	E	10-04-2022	71.00
CITY OF BISHOP	BISHOP	ALLEY O	3	1	E	10-04-2022	39.00
CITY OF BISHOP	BISHOP	ALLEY O	3	1	E	10-04-2022	40.00
CITY OF BISHOP	BISHOP	ALLEY O	3	1	E	10-04-2022	7.00
CITY OF BISHOP	BISHOP	<i>ALLEY P</i>	3	1	E	10-04-2022	50.00
CITY OF BISHOP	BISHOP	ALLEYP	3	1	E	10-04-2022	42.00
CITY OF BISHOP	BISHOP	ALLEYP	3	1	E	10-04-2022	42.00
CITY OF BISHOP	BISHOP	ALLEY Q	3	1	E	10-04-2022	78.00

Network Name	NetworkID	Branch Name	Sections	Lanes	Section Rank	Date	PCI
CITY OF BISHOP	BISHOP	ALLEY Q	3	1	E	10-04-2022	57.00
CITY OF BISHOP	BISHOP	ALLEY Q	3	1	E	10-04-2022	58.00
CITY OF BISHOP	BISHOP	ALLEYR	3	1	E	10-04-2022	53.00
CITY OF BISHOP	BISHOP	ALLEYR	3	1	E	10-04-2022	20.00
CITY OF BISHOP	BISHOP	ALLEYR	3	1	E	10-04-2022	35.00
CITY OF BISHOP	BISHOP	<i>ALLEY S</i>	1	1	E	10-04-2022	29.00
CITY OF BISHOP	BISHOP	ALLEY T	2	1	E	10-04-2022	11.00
CITY OF BISHOP	BISHOP	ALLEY T	2	1	E	10-04-2022	36.00
CITY OF BISHOP	BISHOP	BRUCE STREET	1	2	E	09-29-2022	43.00
CITY OF BISHOP	BISHOP	BUSH STREET	1	2	E	09-29-2022	61.00
CITY OF BISHOP	BISHOP	CENTRAL AVENUE	1	2	E	09-29-2022	43.00
CITY OF BISHOP	BISHOP	CHAMBERLAIN STREET	1	2	Ε	09-28-2022	69.00
CITY OF BISHOP	BISHOP	CHURCH STREET	3	2	С	09-28-2022	18.00
CITY OF BISHOP	BISHOP	CHURCH STREET	3	2	С	09-28-2022	26.00
CITY OF BISHOP	BISHOP	CHURCH STREET	3	2	С	09-28-2022	95.00
CITY OF BISHOP	BISHOP	CLARKE STREET	5	2	E	09-29-2022	27.00
CITY OF BISHOP	BISHOP	CLARKE STREET	5	2	E	09-29-2022	47.00
CITY OF BISHOP	BISHOP	CLARKE STREET	5	2	E	09-29-2022	57.00
CITY OF BISHOP	BISHOP	CLARKE STREET	5	2	E	09-29-2022	100.00
CITY OF BISHOP	BISHOP	CLARKE STREET	5	2	E	09-29-2022	23.00
CITY OF BISHOP	BISHOP	COATS STREET	1	2	E	09-28-2022	67.00
CITY OF BISHOP	BISHOP	CROSBY STREET	1	2	E	09-28-2022	67.00
CITY OF BISHOP	BISHOP	E. ELM STREET	3	2	С	09-29-2022	95.00
CITY OF BISHOP	BISHOP	E. ELM STREET	3	2	С	09-29-2022	44.00
CITY OF BISHOP	BISHOP	E. ELM STREET	3	2	С	09-29-2022	47.00
CITY OF BISHOP	BISHOP	E. LINE STREET	8	2	Α	09-29-2022	32.00
CITY OF BISHOP	BISHOP	E. LINE STREET	8	2	Α	09-29-2022	46.00
CITY OF BISHOP	BISHOP	E. LINE STREET	8	2	Α	09-29-2022	42.00
CITY OF BISHOP	BISHOP	E. LINE STREET	8	2	Α	09-29-2022	40.00
CITY OF BISHOP	BISHOP	E. LINE STREET	8	2	Α	09-29-2022	75.00
CITY OF BISHOP	BISHOP	E. LINE STREET	8	2	Α	09-29-2022	13.00
CITY OF BISHOP	BISHOP	E. LINE STREET	8	2	Α	09-29-2022	45.00
CITY OF BISHOP	BISHOP	E. LINE STREET	8	2	Α	09-29-2022	71.00
CITY OF BISHOP	BISHOP	E. PINE STREET	8	2	С	09-29-2022	75.00
CITY OF BISHOP	BISHOP	E. PINE STREET	8	2	С	09-29-2022	66.00
CITY OF BISHOP	BISHOP	E. PINE STREET	8	2	С	09-29-2022	72.00

Network Name	NetworkID	Branch Name	Sections	Lanes	Section Rank	Date	PCI
CITY OF BISHOP	BISHOP	E. PINE STREET	8	2	С	09-29-2022	73.00
CITY OF BISHOP	BISHOP	E. PINE STREET	8	2	С	09-29-2022	57.00
CITY OF BISHOP	BISHOP	E. PINE STREET	8	2	С	09-29-2022	66.00
CITY OF BISHOP	BISHOP	E. PINE STREET	8	2	С	09-29-2022	74.00
CITY OF BISHOP	BISHOP	E. PINE STREET	8	2	С	09-29-2022	75.00
CITY OF BISHOP	BISHOP	E. SOUTH STREET	4	2	С	09-29-2022	37.00
CITY OF BISHOP	BISHOP	E. SOUTH STREET	4	2	С	09-29-2022	27.00
CITY OF BISHOP	BISHOP	E. SOUTH STREET	4	2	С	09-29-2022	67.00
CITY OF BISHOP	BISHOP	E. SOUTH STREET	4	2	С	09-29-2022	25.00
CITY OF BISHOP	BISHOP	E. YANEY STREET	3	2	С	09-29-2022	58.00
CITY OF BISHOP	BISHOP	E. YANEY STREET	3	2	С	09-29-2022	49.00
CITY OF BISHOP	BISHOP	E. YANEY STREET	3	2	С	09-29-2022	24.00
CITY OF BISHOP	BISHOP	EDWARD STREET	1	2	E	09-28-2022	76.00
CITY OF BISHOP	BISHOP	FULTON STREET	1	2	E	09-28-2022	71.00
CITY OF BISHOP	BISHOP	GROVE STREET	8	2	С	09-28-2022	66.00
CITY OF BISHOP	BISHOP	GROVE STREET	8	2	С	09-28-2022	68.00
CITY OF BISHOP	BISHOP	GROVE STREET	8	2	С	09-28-2022	72.00
CITY OF BISHOP	BISHOP	GROVE STREET	8	2	С	09-28-2022	72.00
CITY OF BISHOP	BISHOP	GROVE STREET	8	2	С	09-28-2022	81.00
CITY OF BISHOP	BISHOP	GROVE STREET	8	2	С	09-28-2022	74.00
CITY OF BISHOP	BISHOP	GROVE STREET	8	2	С	09-28-2022	86.00
CITY OF BISHOP	BISHOP	GROVE STREET	8	2	С	09-28-2022	30.00
CITY OF BISHOP	BISHOP	HAMMON STREET	4	2	E	09-28-2022	37.00
CITY OF BISHOP	BISHOP	HAMMON STREET	4	2	E	09-28-2022	45.00
CITY OF BISHOP	BISHOP	HAMMON STREET	4	2	E	09-28-2022	28.00
CITY OF BISHOP	BISHOP	HAMMON STREET	4	2	E	09-28-2022	43.00
CITY OF BISHOP	BISHOP	HANBY AVENUE	6	2	E	09-29-2022	60.00
CITY OF BISHOP	BISHOP	HANBY AVENUE	6	2	E	09-29-2022	91.00
CITY OF BISHOP	BISHOP	HANBY AVENUE	6	2	E	09-29-2022	93.00
CITY OF BISHOP	BISHOP	HANBY AVENUE	6	2	Ε	09-29-2022	64.00
CITY OF BISHOP	BISHOP	HANBY AVENUE	6	2	Ε	09-29-2022	93.00
CITY OF BISHOP	BISHOP	HANBY AVENUE	6	2	Ε	09-29-2022	48.00
CITY OF BISHOP	BISHOP	HIGH STREET	2	2	E	09-29-2022	39.00
CITY OF BISHOP	BISHOP	HIGH STREET	2	2	E	09-29-2022	32.00
CITY OF BISHOP	BISHOP	HOBSON STREET	3	2	E	09-29-2022	36.00
CITY OF BISHOP	BISHOP	HOBSON STREET	3	2	E	09-29-2022	32.00

Network Name	NetworkID	Branch Name	Sections	Lanes	Section Rank	Date	PCI
CITY OF BISHOP	BISHOP	HOBSON STREET	3	2	E	09-29-2022	60.00
CITY OF BISHOP	BISHOP	HOME STREET	7	2	С	09-28-2022	88.00
CITY OF BISHOP	BISHOP	HOME STREET	7	2	С	09-28-2022	84.00
CITY OF BISHOP	BISHOP	HOME STREET	7	2	С	09-28-2022	91.00
CITY OF BISHOP	BISHOP	HOME STREET	7	2	С	09-28-2022	93.00
CITY OF BISHOP	BISHOP	HOME STREET	7	2	С	09-28-2022	95.00
CITY OF BISHOP	BISHOP	HOME STREET	7	2	С	09-28-2022	73.00
CITY OF BISHOP	BISHOP	HOME STREET	7	2	С	09-28-2022	82.00
CITY OF BISHOP	BISHOP	HOWARD STREET	1	2	E	09-29-2022	26.00
CITY OF BISHOP	BISHOP	IRIS STREET	1	2	E	10-04-2022	36.00
CITY OF BISHOP	BISHOP	JAY STREET	1	2	С	09-28-2022	29.00
CITY OF BISHOP	BISHOP	JOHNSTON DRIVE	1	2	E	09-29-2022	28.00
CITY OF BISHOP	BISHOP	KELSO ROAD	3	2	E	09-28-2022	42.00
CITY OF BISHOP	BISHOP	KELSO ROAD	3	2	E	09-28-2022	55.00
CITY OF BISHOP	BISHOP	KELSO ROAD	3	2	E	09-28-2022	45.00
CITY OF BISHOP	BISHOP	KEOUGH STREET	2	2	E	09-28-2022	45.00
CITY OF BISHOP	BISHOP	KEOUGH STREET	2	2	E	09-28-2022	45.00
CITY OF BISHOP	BISHOP	LAGOON STREET	4	2	С	09-28-2022	32.00
CITY OF BISHOP	BISHOP	LAGOON STREET	4	2	С	09-28-2022	49.00
CITY OF BISHOP	BISHOP	LAGOON STREET	4	2	С	09-28-2022	69.00
CITY OF BISHOP	BISHOP	LAGOON STREET	4	2	С	09-28-2022	77.00
CITY OF BISHOP	BISHOP	LEE STREET	1	2	E	09-28-2022	78.00
CITY OF BISHOP	BISHOP	MACIVER LANE	1	2	E	09-29-2022	80.00
CITY OF BISHOP	BISHOP	MANDICH STREET	2	2	С	09-28-2022	41.00
CITY OF BISHOP	BISHOP	MANDICH STREET	2	2	С	09-28-2022	17.00
CITY OF BISHOP	BISHOP	MAPLE STREET	1	2	E	09-28-2022	38.00
CITY OF BISHOP	BISHOP	MAY STREET	7	2	E	09-29-2022	29.00
CITY OF BISHOP	BISHOP	MAY STREET	7	2	E	09-29-2022	32.00
CITY OF BISHOP	BISHOP	MAY STREET	7	2	E	09-29-2022	95.00
CITY OF BISHOP	BISHOP	MAY STREET	7	2	E	09-29-2022	53.00
CITY OF BISHOP	BISHOP	MAY STREET	7	2	E	09-29-2022	35.00
CITY OF BISHOP	BISHOP	MAY STREET	7	2	E	09-29-2022	58.00
CITY OF BISHOP	BISHOP	MAY STREET	7	2	E	09-29-2022	38.00
CITY OF BISHOP	BISHOP	MOFFETT DRIVE	1	2	E	09-29-2022	28.00
CITY OF BISHOP	BISHOP	N. FOWLER STREET	6	2	С	09-28-2022	65.00
CITY OF BISHOP	BISHOP	N. FOWLER STREET	6	2	С	09-28-2022	31.00

Network Name	NetworkID	Branch Name	Sections	Lanes	Section Rank	Date	PCI
CITY OF BISHOP	BISHOP	N. FOWLER STREET	6	2	С	09-28-2022	58.00
CITY OF BISHOP	BISHOP	N. FOWLER STREET	6	2	С	09-28-2022	76.00
CITY OF BISHOP	BISHOP	N. FOWLER STREET	6	2	С	09-28-2022	48.00
CITY OF BISHOP	BISHOP	N. FOWLER STREET	6	2	С	09-28-2022	29.00
CITY OF BISHOP	BISHOP	N. SECOND STREET	4	2	E	09-29-2022	25.00
CITY OF BISHOP	BISHOP	N. SECOND STREET	4	2	E	09-29-2022	22.00
CITY OF BISHOP	BISHOP	N. SECOND STREET	4	2	E	09-29-2022	36.00
CITY OF BISHOP	BISHOP	N. SECOND STREET	4	2	E	09-29-2022	67.00
CITY OF BISHOP	BISHOP	N. THIRD STREET	4	2	E	09-29-2022	91.00
CITY OF BISHOP	BISHOP	N. THIRD STREET	4	2	E	09-29-2022	32.00
CITY OF BISHOP	BISHOP	N. THIRD STREET	4	2	E	09-29-2022	53.00
CITY OF BISHOP	BISHOP	N. THIRD STREET	4	2	E	09-29-2022	44.00
CITY OF BISHOP	BISHOP	N. WARREN STREET	6	2	С	09-28-2022	95.00
CITY OF BISHOP	BISHOP	N. WARREN STREET	6	2	С	09-28-2022	46.00
CITY OF BISHOP	BISHOP	N. WARREN STREET	6	2	С	09-28-2022	43.00
CITY OF BISHOP	BISHOP	N. WARREN STREET	6	2	С	09-28-2022	49.00
CITY OF BISHOP	BISHOP	N. WARREN STREET	6	2	С	09-28-2022	90.00
CITY OF BISHOP	BISHOP	N. WARREN STREET	6	2	С	09-28-2022	95.00
CITY OF BISHOP	BISHOP	PARK AVENUE	1	2	E	09-29-2022	46.00
CITY OF BISHOP	BISHOP	PIONEER LANE	1	2	E	10-04-2022	58.00
CITY OF BISHOP	BISHOP	ROME DRIVE	1	2	E	09-28-2022	79.00
CITY OF BISHOP	BISHOP	ROSE STREET	2	2	E	09-29-2022	35.00
CITY OF BISHOP	BISHOP	ROSE STREET	2	2	E	09-29-2022	34.00
CITY OF BISHOP	BISHOP	S. FIRST STREET	3	2	E	09-29-2022	52.00
CITY OF BISHOP	BISHOP	S. FIRST STREET	3	2	E	09-29-2022	74.00
CITY OF BISHOP	BISHOP	S. FIRST STREET	3	2	E	09-29-2022	54.00
CITY OF BISHOP	BISHOP	S. FOWLER STREET	4	2	С	09-28-2022	50.00
CITY OF BISHOP	BISHOP	S. FOWLER STREET	4	2	С	09-28-2022	55.00
CITY OF BISHOP	BISHOP	S. FOWLER STREET	4	2	С	09-28-2022	74.00
CITY OF BISHOP	BISHOP	S. FOWLER STREET	4	2	С	09-28-2022	40.00
CITY OF BISHOP	BISHOP	S. SECOND STREET	1	2	E	09-29-2022	98.00
CITY OF BISHOP	BISHOP	S. THIRD STREET	4	2	E	09-29-2022	33.00
CITY OF BISHOP	BISHOP	S. THIRD STREET	4	2	E	09-29-2022	38.00
CITY OF BISHOP	BISHOP	S. THIRD STREET	4	2	E	09-29-2022	44.00
CITY OF BISHOP	BISHOP	S. THIRD STREET	4	2	E	09-29-2022	48.00
CITY OF BISHOP	BISHOP	S. WARREN STREET	2	2	С	09-28-2022	37.00

Network Name	NetworkID	Branch Name	Sections	Lanes	Section Rank	Date	PCI
CITY OF BISHOP	BISHOP	S. WARREN STREET	2	2	С	09-28-2022	33.00
CITY OF BISHOP	BISHOP	SCHLEY STREET	3	2	E	09-28-2022	37.00
CITY OF BISHOP	BISHOP	SCHLEY STREET	3	2	E	09-28-2022	30.00
CITY OF BISHOP	BISHOP	SCHLEY STREET	3	2	E	09-28-2022	36.00
CITY OF BISHOP	BISHOP	SHORT STREET	4	2	E	09-29-2022	91.00
CITY OF BISHOP	BISHOP	SHORT STREET	4	2	E	09-29-2022	59.00
CITY OF BISHOP	BISHOP	SHORT STREET	4	2	E	09-29-2022	25.00
CITY OF BISHOP	BISHOP	SHORT STREET	4	2	E	09-29-2022	27.00
CITY OF BISHOP	BISHOP	SIERRA STREET	6	2	С	09-28-2022	50.00
CITY OF BISHOP	BISHOP	SIERRA STREET	6	2	С	09-28-2022	63.00
CITY OF BISHOP	BISHOP	SIERRA STREET	6	2	С	09-28-2022	62.00
CITY OF BISHOP	BISHOP	SIERRA STREET	6	2	С	09-28-2022	72.00
CITY OF BISHOP	BISHOP	SIERRA STREET	6	2	С	09-28-2022	49.00
CITY OF BISHOP	BISHOP	SIERRA STREET	6	2	С	09-28-2022	59.00
CITY OF BISHOP	BISHOP	SNEDEN STREET	3	2	E	09-29-2022	74.00
CITY OF BISHOP	BISHOP	SNEDEN STREET	3	2	E	09-29-2022	72.00
CITY OF BISHOP	BISHOP	SNEDEN STREET	3	2	E	09-29-2022	59.00
CITY OF BISHOP	BISHOP	SPRUCE STREET	4	2	С	09-29-2022	63.00
CITY OF BISHOP	BISHOP	SPRUCE STREET	4	2	С	09-29-2022	73.00
CITY OF BISHOP	BISHOP	SPRUCE STREET	4	2	С	09-29-2022	60.00
CITY OF BISHOP	BISHOP	SPRUCE STREET	4	2	С	09-29-2022	91.00
CITY OF BISHOP	BISHOP	SUNLAND DRIVE	1	1	С	10-04-2022	93.00
CITY OF BISHOP	BISHOP	SYCAMORE DRIVE	1	2	E	09-28-2022	36.00
CITY OF BISHOP	BISHOP	W. ELM STREET	7	2	С	09-28-2022	65.00
CITY OF BISHOP	BISHOP	W. ELM STREET	7	2	С	09-28-2022	33.00
CITY OF BISHOP	BISHOP	W. ELM STREET	7	2	С	09-28-2022	34.00
CITY OF BISHOP	BISHOP	W. ELM STREET	7	2	С	09-28-2022	32.00
CITY OF BISHOP	BISHOP	W. ELM STREET	7	2	С	09-28-2022	36.00
CITY OF BISHOP	BISHOP	W. ELM STREET	7	2	С	09-28-2022	48.00
CITY OF BISHOP	BISHOP	W. ELM STREET	7	2	С	09-28-2022	32.00
CITY OF BISHOP	BISHOP	W. PINE STREET	7	2	С	09-28-2022	28.00
CITY OF BISHOP	BISHOP	W. PINE STREET	7	2	С	09-28-2022	30.00
CITY OF BISHOP	BISHOP	W. PINE STREET	7	2	С	09-28-2022	11.00
CITY OF BISHOP	BISHOP	W. PINE STREET	7	2	С	09-28-2022	33.00
CITY OF BISHOP	BISHOP	W. PINE STREET	7	2	С	09-28-2022	88.00
CITY OF BISHOP	BISHOP	W. PINE STREET	7	2	С	09-28-2022	27.00

Network Name	NetworkID	Branch Name	Sections	Lanes	Section Rank	Date	PCI
CITY OF BISHOP	BISHOP	W. PINE STREET	7	2	С	09-28-2022	56.00
CITY OF BISHOP	BISHOP	W. SOUTH STREET	2	2	С	09-28-2022	16.00
CITY OF BISHOP	BISHOP	W. SOUTH STREET	2	2	С	09-28-2022	30.00
CITY OF BISHOP	BISHOP	W. YANEY STREET	5	2	С	09-28-2022	31.00
CITY OF BISHOP	BISHOP	W. YANEY STREET	5	2	С	09-28-2022	28.00
CITY OF BISHOP	BISHOP	W. YANEY STREET	5	2	С	09-28-2022	36.00
CITY OF BISHOP	BISHOP	W. YANEY STREET	5	2	С	09-28-2022	33.00
CITY OF BISHOP	BISHOP	W. YANEY STREET	5	2	С	09-28-2022	37.00
CITY OF BISHOP	BISHOP	WHITNEY ALLEY	1	2	E	09-29-2022	56.00
CITY OF BISHOP	BISHOP	WILLOW STREET	8	2	С	09-29-2022	60.00
CITY OF BISHOP	BISHOP	WILLOW STREET	8	2	С	09-29-2022	27.00
CITY OF BISHOP	BISHOP	WILLOW STREET	8	2	С	09-29-2022	95.00
CITY OF BISHOP	BISHOP	WILLOW STREET	8	2	С	09-29-2022	37.00
CITY OF BISHOP	BISHOP	WILLOW STREET	8	2	С	09-29-2022	59.00
CITY OF BISHOP	BISHOP	WILLOW STREET	8	2	С	09-29-2022	37.00
CITY OF BISHOP	BISHOP	WILLOW STREET	8	2	С	09-29-2022	34.00
CITY OF BISHOP	BISHOP	WILLOW STREET	8	2	С	09-29-2022	56.00
CITY OF BISHOP	BISHOP	WYE ROAD	2	2	С	09-29-2022	78.00
CITY OF BISHOP	BISHOP	WYE ROAD	2	2	С	09-29-2022	58.00

Network Name	NetworkID	Branch Name	Sections	Lanes	Section Rank	Date	PCI
CITY OF BISHOP	BISHOP	CLARKE STREET	5	2	E	09-29-2022	100.00
CITY OF BISHOP	BISHOP	S. SECOND STREET	1	2	E	09-29-2022	98.00
CITY OF BISHOP	BISHOP	ACADEMY STREET	3	2	E	09-28-2022	95.00
CITY OF BISHOP	BISHOP	CHURCH STREET	3	2	С	09-28-2022	95.00
CITY OF BISHOP	BISHOP	E. ELM STREET	3	2	С	09-29-2022	95.00
CITY OF BISHOP	BISHOP	HOME STREET	7	2	С	09-28-2022	95.00
CITY OF BISHOP	BISHOP	MAY STREET	7	2	E	09-29-2022	95.00
CITY OF BISHOP	BISHOP	N. WARREN STREET	6	2	С	09-28-2022	95.00
CITY OF BISHOP	BISHOP	N. WARREN STREET	6	2	С	09-28-2022	95.00
CITY OF BISHOP	BISHOP	WILLOW STREET	8	2	С	09-29-2022	95.00
CITY OF BISHOP	BISHOP	HANBY AVENUE	6	2	E	09-29-2022	93.00
CITY OF BISHOP	BISHOP	HANBY AVENUE	6	2	E	09-29-2022	93.00
CITY OF BISHOP	BISHOP	HOME STREET	7	2	С	09-28-2022	93.00
CITY OF BISHOP	BISHOP	SUNLAND DRIVE	1	1	С	10-04-2022	93.00
CITY OF BISHOP	BISHOP	HANBY AVENUE	6	2	E	09-29-2022	91.00
CITY OF BISHOP	BISHOP	HOME STREET	7	2	С	09-28-2022	91.00
CITY OF BISHOP	BISHOP	N. THIRD STREET	4	2	E	09-29-2022	91.00
CITY OF BISHOP	BISHOP	SHORT STREET	4	2	E	09-29-2022	91.00
CITY OF BISHOP	BISHOP	SPRUCE STREET	4	2	С	09-29-2022	91.00
CITY OF BISHOP	BISHOP	N. WARREN STREET	6	2	С	09-28-2022	90.00
CITY OF BISHOP	BISHOP	HOME STREET	7	2	С	09-28-2022	88.00
CITY OF BISHOP	BISHOP	W. PINE STREET	7	2	С	09-28-2022	88.00
CITY OF BISHOP	BISHOP	GROVE STREET	8	2	С	09-28-2022	86.00
CITY OF BISHOP	BISHOP	HOME STREET	7	2	С	09-28-2022	84.00
CITY OF BISHOP	BISHOP	HOME STREET	7	2	С	09-28-2022	82.00
CITY OF BISHOP	BISHOP	GROVE STREET	8	2	С	09-28-2022	81.00
CITY OF BISHOP	BISHOP	MACIVER LANE	1	2	E	09-29-2022	80.00
CITY OF BISHOP	BISHOP	ROME DRIVE	1	2	E	09-28-2022	79.00
CITY OF BISHOP	BISHOP	ALLEYH	2	1	E	10-04-2022	78.00
CITY OF BISHOP	BISHOP	ALLEY Q	3	1	E	10-04-2022	78.00
CITY OF BISHOP	BISHOP	LEE STREET	1	2	E	09-28-2022	78.00
CITY OF BISHOP	BISHOP	WYE ROAD	2	2	С	09-29-2022	78.00
CITY OF BISHOP	BISHOP	LAGOON STREET	4	2	С	09-28-2022	77.00
CITY OF BISHOP	BISHOP	EDWARD STREET	1	2	E	09-28-2022	76.00
CITY OF BISHOP	BISHOP	N. FOWLER STREET	6	2	С	09-28-2022	76.00
CITY OF BISHOP	BISHOP	ALLEY G	2	1	E	10-04-2022	75.00

Network Name	NetworkID	Branch Name	Sections	Lanes	Section Rank	Date	PCI
CITY OF BISHOP	BISHOP	E. LINE STREET	8	2	Α	09-29-2022	75.00
CITY OF BISHOP	BISHOP	E. PINE STREET	8	2	С	09-29-2022	75.00
CITY OF BISHOP	BISHOP	E. PINE STREET	8	2	С	09-29-2022	75.00
CITY OF BISHOP	BISHOP	E. PINE STREET	8	2	С	09-29-2022	74.00
CITY OF BISHOP	BISHOP	GROVE STREET	8	2	С	09-28-2022	74.00
CITY OF BISHOP	BISHOP	S. FIRST STREET	3	2	E	09-29-2022	74.00
CITY OF BISHOP	BISHOP	S. FOWLER STREET	4	2	С	09-28-2022	74.00
CITY OF BISHOP	BISHOP	SNEDEN STREET	3	2	E	09-29-2022	74.00
CITY OF BISHOP	BISHOP	E. PINE STREET	8	2	С	09-29-2022	73.00
CITY OF BISHOP	BISHOP	HOME STREET	7	2	С	09-28-2022	73.00
CITY OF BISHOP	BISHOP	SPRUCE STREET	4	2	С	09-29-2022	73.00
CITY OF BISHOP	BISHOP	E. PINE STREET	8	2	С	09-29-2022	72.00
CITY OF BISHOP	BISHOP	GROVE STREET	8	2	С	09-28-2022	72.00
CITY OF BISHOP	BISHOP	GROVE STREET	8	2	С	09-28-2022	72.00
CITY OF BISHOP	BISHOP	SIERRA STREET	6	2	С	09-28-2022	72.00
CITY OF BISHOP	BISHOP	SNEDEN STREET	3	2	E	09-29-2022	72.00
CITY OF BISHOP	BISHOP	ALLEY M	1	1	E	10-04-2022	71.00
CITY OF BISHOP	BISHOP	ALLEYN	1	1	E	10-04-2022	71.00
CITY OF BISHOP	BISHOP	E. LINE STREET	8	2	А	09-29-2022	71.00
CITY OF BISHOP	BISHOP	FULTON STREET	1	2	E	09-28-2022	71.00
CITY OF BISHOP	BISHOP	CHAMBERLAIN STREET	1	2	E	09-28-2022	69.00
CITY OF BISHOP	BISHOP	LAGOON STREET	4	2	С	09-28-2022	69.00
CITY OF BISHOP	BISHOP	GROVE STREET	8	2	С	09-28-2022	68.00
CITY OF BISHOP	BISHOP	COATS STREET	1	2	E	09-28-2022	67.00
CITY OF BISHOP	BISHOP	CROSBY STREET	1	2	E	09-28-2022	67.00
CITY OF BISHOP	BISHOP	E. SOUTH STREET	4	2	С	09-29-2022	67.00
CITY OF BISHOP	BISHOP	N. SECOND STREET	4	2	E	09-29-2022	67.00
CITY OF BISHOP	BISHOP	E. PINE STREET	8	2	С	09-29-2022	66.00
CITY OF BISHOP	BISHOP	E. PINE STREET	8	2	С	09-29-2022	66.00
CITY OF BISHOP	BISHOP	GROVE STREET	8	2	С	09-28-2022	66.00
CITY OF BISHOP	BISHOP	ALLEY F	4	1	E	10-04-2022	65.00
CITY OF BISHOP	BISHOP	N. FOWLER STREET	6	2	С	09-28-2022	65.00
CITY OF BISHOP	BISHOP	W. ELM STREET	7	2	С	09-28-2022	65.00
CITY OF BISHOP	BISHOP	HANBY AVENUE	6	2	E	09-29-2022	64.00
CITY OF BISHOP	BISHOP	SIERRA STREET	6	2	С	09-28-2022	63.00
CITY OF BISHOP	BISHOP	SPRUCE STREET	4	2	С	09-29-2022	63.00

Network Name	NetworkID	Branch Name	Sections	Lanes	Section Rank	Date	PCI
CITY OF BISHOP	BISHOP	SIERRA STREET	6	2	С	09-28-2022	62.00
CITY OF BISHOP	BISHOP	BUSH STREET	1	2	E	09-29-2022	61.00
CITY OF BISHOP	BISHOP	HANBY AVENUE	6	2	E	09-29-2022	60.00
CITY OF BISHOP	BISHOP	HOBSON STREET	3	2	E	09-29-2022	60.00
CITY OF BISHOP	BISHOP	SPRUCE STREET	4	2	С	09-29-2022	60.00
CITY OF BISHOP	BISHOP	WILLOW STREET	8	2	С	09-29-2022	60.00
CITY OF BISHOP	BISHOP	SHORT STREET	4	2	E	09-29-2022	59.00
CITY OF BISHOP	BISHOP	SIERRA STREET	6	2	С	09-28-2022	59.00
CITY OF BISHOP	BISHOP	SNEDEN STREET	3	2	E	09-29-2022	59.00
CITY OF BISHOP	BISHOP	WILLOW STREET	8	2	С	09-29-2022	59.00
CITY OF BISHOP	BISHOP	ALLEY Q	3	1	E	10-04-2022	58.00
CITY OF BISHOP	BISHOP	E. YANEY STREET	3	2	С	09-29-2022	58.00
CITY OF BISHOP	BISHOP	MAY STREET	7	2	E	09-29-2022	58.00
CITY OF BISHOP	BISHOP	N. FOWLER STREET	6	2	С	09-28-2022	58.00
CITY OF BISHOP	BISHOP	PIONEER LANE	1	2	E	10-04-2022	58.00
CITY OF BISHOP	BISHOP	WYE ROAD	2	2	С	09-29-2022	58.00
CITY OF BISHOP	BISHOP	ALLEY Q	3	1	E	10-04-2022	57.00
CITY OF BISHOP	BISHOP	CLARKE STREET	5	2	E	09-29-2022	57.00
CITY OF BISHOP	BISHOP	E. PINE STREET	8	2	С	09-29-2022	57.00
CITY OF BISHOP	BISHOP	W. PINE STREET	7	2	С	09-28-2022	56.00
CITY OF BISHOP	BISHOP	WHITNEYALLEY	1	2	E	09-29-2022	56.00
CITY OF BISHOP	BISHOP	WILLOW STREET	8	2	С	09-29-2022	56.00
CITY OF BISHOP	BISHOP	KELSO ROAD	3	2	E	09-28-2022	55.00
CITY OF BISHOP	BISHOP	S. FOWLER STREET	4	2	С	09-28-2022	55.00
CITY OF BISHOP	BISHOP	S. FIRST STREET	3	2	E	09-29-2022	54.00
CITY OF BISHOP	BISHOP	ALLEYR	3	1	E	10-04-2022	53.00
CITY OF BISHOP	BISHOP	MAY STREET	7	2	E	09-29-2022	53.00
CITY OF BISHOP	BISHOP	N. THIRD STREET	4	2	E	09-29-2022	53.00
CITY OF BISHOP	BISHOP	S. FIRST STREET	3	2	E	09-29-2022	52.00
CITY OF BISHOP	BISHOP	ALLEY D	2	1	E	10-04-2022	51.00
CITY OF BISHOP	BISHOP	ALLEYP	3	1	E	10-04-2022	50.00
CITY OF BISHOP	BISHOP	S. FOWLER STREET	4	2	С	09-28-2022	50.00
CITY OF BISHOP	BISHOP	SIERRA STREET	6	2	С	09-28-2022	50.00
CITY OF BISHOP	BISHOP	E. YANEY STREET	3	2	С	09-29-2022	49.00
CITY OF BISHOP	BISHOP	LAGOON STREET	4	2	С	09-28-2022	49.00
CITY OF BISHOP	BISHOP	N. WARREN STREET	6	2	С	09-28-2022	49.00

Network Name	NetworkID	Branch Name	Sections	Lanes	Section Rank	Date	PCI
CITY OF BISHOP	BISHOP	SIERRA STREET	6	2	С	09-28-2022	49.00
CITY OF BISHOP	BISHOP	ACADEMY STREET	3	2	E	09-28-2022	48.00
CITY OF BISHOP	BISHOP	ALLEY I	2	1	E	10-04-2022	48.00
CITY OF BISHOP	BISHOP	HANBY AVENUE	6	2	E	09-29-2022	48.00
CITY OF BISHOP	BISHOP	N. FOWLER STREET	6	2	С	09-28-2022	48.00
CITY OF BISHOP	BISHOP	S. THIRD STREET	4	2	E	09-29-2022	48.00
CITY OF BISHOP	BISHOP	W. ELM STREET	7	2	С	09-28-2022	48.00
CITY OF BISHOP	BISHOP	CLARKE STREET	5	2	E	09-29-2022	47.00
CITY OF BISHOP	BISHOP	E. ELM STREET	3	2	С	09-29-2022	47.00
CITY OF BISHOP	BISHOP	ALLEY D	2	1	E	10-04-2022	46.00
CITY OF BISHOP	BISHOP	E. LINE STREET	8	2	Α	09-29-2022	46.00
CITY OF BISHOP	BISHOP	N. WARREN STREET	6	2	С	09-28-2022	46.00
CITY OF BISHOP	BISHOP	PARK AVENUE	1	2	E	09-29-2022	46.00
CITY OF BISHOP	BISHOP	E. LINE STREET	8	2	Α	09-29-2022	45.00
CITY OF BISHOP	BISHOP	HAMMON STREET	4	2	E	09-28-2022	45.00
CITY OF BISHOP	BISHOP	KELSO ROAD	3	2	E	09-28-2022	45.00
CITY OF BISHOP	BISHOP	KEOUGH STREET	2	2	E	09-28-2022	45.00
CITY OF BISHOP	BISHOP	KEOUGH STREET	2	2	E	09-28-2022	45.00
CITY OF BISHOP	BISHOP	E. ELM STREET	3	2	С	09-29-2022	44.00
CITY OF BISHOP	BISHOP	N. THIRD STREET	4	2	E	09-29-2022	44.00
CITY OF BISHOP	BISHOP	S. THIRD STREET	4	2	E	09-29-2022	44.00
CITY OF BISHOP	BISHOP	BRUCE STREET	1	2	E	09-29-2022	43.00
CITY OF BISHOP	BISHOP	CENTRAL AVENUE	1	2	E	09-29-2022	43.00
CITY OF BISHOP	BISHOP	HAMMON STREET	4	2	E	09-28-2022	43.00
CITY OF BISHOP	BISHOP	N. WARREN STREET	6	2	С	09-28-2022	43.00
CITY OF BISHOP	BISHOP	ALLEY P	3	1	E	10-04-2022	42.00
CITY OF BISHOP	BISHOP	ALLEY P	3	1	E	10-04-2022	42.00
CITY OF BISHOP	BISHOP	E. LINE STREET	8	2	Α	09-29-2022	42.00
CITY OF BISHOP	BISHOP	KELSO ROAD	3	2	E	09-28-2022	42.00
CITY OF BISHOP	BISHOP	MANDICH STREET	2	2	С	09-28-2022	41.00
CITY OF BISHOP	BISHOP	ALLEYL	1	1	E	10-04-2022	40.00
CITY OF BISHOP	BISHOP	ALLEY O	3	1	E	10-04-2022	40.00
CITY OF BISHOP	BISHOP	E. LINE STREET	8	2	Α	09-29-2022	40.00
CITY OF BISHOP	BISHOP	S. FOWLER STREET	4	2	С	09-28-2022	40.00
CITY OF BISHOP	BISHOP	ALLEYF	4	1	E	10-04-2022	39.00
CITY OF BISHOP	BISHOP	ALLEY O	3	1	E	10-04-2022	39.00

Network Name	NetworkID	Branch Name	Sections	Lanes	Section Rank	Date	PCI
CITY OF BISHOP	BISHOP	HIGH STREET	2	2	E	09-29-2022	39.00
CITY OF BISHOP	BISHOP	ALLEY G	2	1	E	10-04-2022	38.00
CITY OF BISHOP	BISHOP	MAPLE STREET	1	2	E	09-28-2022	38.00
CITY OF BISHOP	BISHOP	MAY STREET	7	2	E	09-29-2022	38.00
CITY OF BISHOP	BISHOP	S. THIRD STREET	4	2	E	09-29-2022	38.00
CITY OF BISHOP	BISHOP	E. SOUTH STREET	4	2	С	09-29-2022	37.00
CITY OF BISHOP	BISHOP	HAMMON STREET	4	2	E	09-28-2022	37.00
CITY OF BISHOP	BISHOP	S. WARREN STREET	2	2	С	09-28-2022	37.00
CITY OF BISHOP	BISHOP	SCHLEY STREET	3	2	E	09-28-2022	37.00
CITY OF BISHOP	BISHOP	W. YANEY STREET	5	2	С	09-28-2022	37.00
CITY OF BISHOP	BISHOP	WILLOW STREET	8	2	С	09-29-2022	37.00
CITY OF BISHOP	BISHOP	WILLOW STREET	8	2	С	09-29-2022	37.00
CITY OF BISHOP	BISHOP	ALLEY T	2	1	E	10-04-2022	36.00
CITY OF BISHOP	BISHOP	HOBSON STREET	3	2	E	09-29-2022	36.00
CITY OF BISHOP	BISHOP	IRIS STREET	1	2	E	10-04-2022	36.00
CITY OF BISHOP	BISHOP	N. SECOND STREET	4	2	E	09-29-2022	36.00
CITY OF BISHOP	BISHOP	SCHLEY STREET	3	2	E	09-28-2022	36.00
CITY OF BISHOP	BISHOP	SYCAMORE DRIVE	1	2	E	09-28-2022	36.00
CITY OF BISHOP	BISHOP	W. ELM STREET	7	2	С	09-28-2022	36.00
CITY OF BISHOP	BISHOP	W. YANEY STREET	5	2	С	09-28-2022	36.00
CITY OF BISHOP	BISHOP	ALLEYR	3	1	E	10-04-2022	35.00
CITY OF BISHOP	BISHOP	MAY STREET	7	2	E	09-29-2022	35.00
CITY OF BISHOP	BISHOP	ROSE STREET	2	2	E	09-29-2022	35.00
CITY OF BISHOP	BISHOP	ALLEY I	2	1	E	10-04-2022	34.00
CITY OF BISHOP	BISHOP	ROSE STREET	2	2	E	09-29-2022	34.00
CITY OF BISHOP	BISHOP	W. ELM STREET	7	2	С	09-28-2022	34.00
CITY OF BISHOP	BISHOP	WILLOW STREET	8	2	С	09-29-2022	34.00
CITY OF BISHOP	BISHOP	ACADEMY STREET	3	2	Ε	09-28-2022	33.00
CITY OF BISHOP	BISHOP	ALLEYF	4	1	E	10-04-2022	33.00
CITY OF BISHOP	BISHOP	S. THIRD STREET	4	2	E	09-29-2022	33.00
CITY OF BISHOP	BISHOP	S. WARREN STREET	2	2	С	09-28-2022	33.00
CITY OF BISHOP	BISHOP	W. ELM STREET	7	2	С	09-28-2022	33.00
CITY OF BISHOP	BISHOP	W. PINE STREET	7	2	С	09-28-2022	33.00
CITY OF BISHOP	BISHOP	W. YANEY STREET	5	2	С	09-28-2022	33.00
CITY OF BISHOP	BISHOP	ALLEYA	1	1	E	10-04-2022	32.00
CITY OF BISHOP	BISHOP	E. LINE STREET	8	2	Α	09-29-2022	32.00

Network Name	NetworkID	Branch Name	Sections	Lanes	Section Rank	Date	PCI
CITY OF BISHOP	BISHOP	HIGH STREET	2	2	E	09-29-2022	32.00
CITY OF BISHOP	BISHOP	HOBSON STREET	3	2	E	09-29-2022	32.00
CITY OF BISHOP	BISHOP	LAGOON STREET	4	2	С	09-28-2022	32.00
CITY OF BISHOP	BISHOP	MAY STREET	7	2	E	09-29-2022	32.00
CITY OF BISHOP	BISHOP	N. THIRD STREET	4	2	E	09-29-2022	32.00
CITY OF BISHOP	BISHOP	W. ELM STREET	7	2	С	09-28-2022	32.00
CITY OF BISHOP	BISHOP	W. ELM STREET	7	2	С	09-28-2022	32.00
CITY OF BISHOP	BISHOP	N. FOWLER STREET	6	2	С	09-28-2022	31.00
CITY OF BISHOP	BISHOP	W. YANEY STREET	5	2	С	09-28-2022	31.00
CITY OF BISHOP	BISHOP	ALLEYK	2	1	E	10-04-2022	30.00
CITY OF BISHOP	BISHOP	GROVE STREET	8	2	С	09-28-2022	30.00
CITY OF BISHOP	BISHOP	SCHLEY STREET	3	2	E	09-28-2022	30.00
CITY OF BISHOP	BISHOP	W. PINE STREET	7	2	С	09-28-2022	30.00
CITY OF BISHOP	BISHOP	W. SOUTH STREET	2	2	С	09-28-2022	30.00
CITY OF BISHOP	BISHOP	ALLEYE	4	1	E	10-04-2022	29.00
CITY OF BISHOP	BISHOP	ALLEYS	1	1	E	10-04-2022	29.00
CITY OF BISHOP	BISHOP	JAY STREET	1	2	С	09-28-2022	29.00
CITY OF BISHOP	BISHOP	MAY STREET	7	2	E	09-29-2022	29.00
CITY OF BISHOP	BISHOP	N. FOWLER STREET	6	2	С	09-28-2022	29.00
CITY OF BISHOP	BISHOP	HAMMON STREET	4	2	E	09-28-2022	28.00
CITY OF BISHOP	BISHOP	JOHNSTON DRIVE	1	2	E	09-29-2022	28.00
CITY OF BISHOP	BISHOP	MOFFETT DRIVE	1	2	E	09-29-2022	28.00
CITY OF BISHOP	BISHOP	W. PINE STREET	7	2	С	09-28-2022	28.00
CITY OF BISHOP	BISHOP	W. YANEY STREET	5	2	С	09-28-2022	28.00
CITY OF BISHOP	BISHOP	ALLEY B	1	1	E	10-04-2022	27.00
CITY OF BISHOP	BISHOP	CLARKE STREET	5	2	E	09-29-2022	27.00
CITY OF BISHOP	BISHOP	E. SOUTH STREET	4	2	С	09-29-2022	27.00
CITY OF BISHOP	BISHOP	SHORT STREET	4	2	E	09-29-2022	27.00
CITY OF BISHOP	BISHOP	W. PINE STREET	7	2	С	09-28-2022	27.00
CITY OF BISHOP	BISHOP	WILLOW STREET	8	2	С	09-29-2022	27.00
CITY OF BISHOP	BISHOP	CHURCH STREET	3	2	С	09-28-2022	26.00
CITY OF BISHOP	BISHOP	HOWARD STREET	1	2	E	09-29-2022	26.00
CITY OF BISHOP	BISHOP	E. SOUTH STREET	4	2	С	09-29-2022	25.00
CITY OF BISHOP	BISHOP	N. SECOND STREET	4	2	Ε	09-29-2022	25.00
CITY OF BISHOP	BISHOP	SHORT STREET	4	2	E	09-29-2022	25.00
CITY OF BISHOP	BISHOP	E. YANEY STREET	3	2	С	09-29-2022	24.00

Network Name	NetworkID	Branch Name	Sections	Lanes	Section Rank	Date	PCI
CITY OF BISHOP	BISHOP	CLARKE STREET	5	2	E	09-29-2022	23.00
CITY OF BISHOP	BISHOP	ALLEYK	2	1	E	10-04-2022	22.00
CITY OF BISHOP	BISHOP	N. SECOND STREET	4	2	E	09-29-2022	22.00
CITY OF BISHOP	BISHOP	ALLEYE	4	1	E	10-04-2022	21.00
CITY OF BISHOP	BISHOP	ALLEY F	4	1	E	10-04-2022	20.00
CITY OF BISHOP	BISHOP	ALLEY R	3	1	E	10-04-2022	20.00
CITY OF BISHOP	BISHOP	CHURCH STREET	3	2	С	09-28-2022	18.00
CITY OF BISHOP	BISHOP	MANDICH STREET	2	2	С	09-28-2022	17.00
CITY OF BISHOP	BISHOP	ALLEY C	2	1	E	10-04-2022	16.00
CITY OF BISHOP	BISHOP	ALLEY C	2	1	E	10-04-2022	16.00
CITY OF BISHOP	BISHOP	ALLEY J	1	1	E	10-04-2022	16.00
CITY OF BISHOP	BISHOP	W. SOUTH STREET	2	2	С	09-28-2022	16.00
CITY OF BISHOP	BISHOP	ALLEY E	4	1	E	10-04-2022	14.00
CITY OF BISHOP	BISHOP	ALLEY H	2	1	E	10-04-2022	13.00
CITY OF BISHOP	BISHOP	E. LINE STREET	8	2	Α	09-29-2022	13.00
CITY OF BISHOP	BISHOP	ALLEY T	2	1	E	10-04-2022	11.00
CITY OF BISHOP	BISHOP	W. PINE STREET	7	2	С	09-28-2022	11.00
CITY OF BISHOP	BISHOP	ALLEYE	4	1	E	10-04-2022	9.00
CITY OF BISHOP	BISHOP	ALLEY O	3	1	E	10-04-2022	7.00

TERRI ANDERSEN – Nevada City City Council
NATE BEASON – Nevada County Board of Supervisors
CAROLYN WALLACE DEE – Truckee Town Council
JASON FOUYER – Grass Valley City Council (2015 Vice-Chair)
ANN GUERRA – Member-At-Large
LARRY JOSTES – Member-At-Large (2015 Chairman)
ED SCOFIELD – Nevada County Board of Supervisors

NCTC
NOITATAOR OR TANADOR OR TANA

DANIEL B. LANDON, Executive Director Nevada County Transportation Commission Nevada County Airport Land Use Commission

Grass Valley · Nevada City

Nevada County · Truckee

File: 1250.1

MEMORANDUM

TO: The Nevada County Transportation Commission

FROM: Daniel B. Landon, Executive Director

SUBJECT: Rural Counties Task Force: Streets and Roads Performance Measurement

Data Project

DATE: May 7, 2015

<u>ACTION REQUESTED</u>: Adopt Resolution 15-22 accepting the Rural Counties Task Force (RCTF) Performance Measurement Data project as complete in accordance with the contract with Nichols Consulting Engineers (NCE), CHTD.

BACKGROUND: Nevada County Transportation Commission (NCTC) served as the project leader for a RCTF project to provide each of the RCTF members with the data and methods that will help them coordinate performance measures with the goals of the Regional Transportation Plans, and to improve monitoring and reporting of performance measurement within the regional transportation planning process. In an effort to integrate the requirements of the federal transportation act, known as MAP-21, the Moving Ahead for Progress in the 21st Century Act, into the regional planning process in California, the project focused on pavement maintenance and management. NCE's final report also included technical data that facilitated the RCTF response to the Federal Highway Administration's (FHWA) January 15, 2015, Notice of Proposed Rulemaking (NPRM) for Assessing Bridge and Pavement Condition for the National Highway Performance Program. A copy of the RCTF response letter, prepared by NCTC Transportation Planner, Michael Woodman, for the signature of the RCTF Chairman, is included in this packet. Due to the size of the final report, a summary of information from the final report is provided in this memorandum. The complete report may be downloaded at:

http://www.ruralcountiestaskforce.org/Pavement Needs Assessment.html

Executive Summary

The 26 rural counties included in this study own and maintain over 24,000 centerline miles of local roads and streets, and over 5,000 centerline miles of unpaved roads. They cover 41.5 percent of the total land area and maintain approximately 14.2 percent of the total lane-miles of the local road network. However, they contain only 5.6 percent of the state's population and have 9.4 percent of the available funding for pavement expenditures. From this data it is concluded that:

- Residents in rural counties have to maintain almost three times as many lane-miles as urban residents.
- Pavement funding per mile available to rural counties is approximately 60 percent compared to the rest of California.

Clearly, this reflects a disproportionate burden that is being shouldered by the rural counties as compared to the rest of California.

101 Providence Mine Road, Suite 102, Nevada City, California 95959 · (530) 265-3202 · Fax (530)265-3260

E-mail: nctc@nccn.net · Web Site: www.nctc.ca.gov

The average Pavement Condition Index (PCI) for rural roads is only 58, significantly lower than the statewide average of 66. It will require more than \$9.8 billion over the next 20 years to make all necessary repairs and bring the rural local road condition to what is considered to be best management practices. addition, the portion of the state highway system in the 26 rural counties will require an additional \$732 million over the next ten vears. However, the existing funding available to the rural counties is only \$3.08 billion over the next 20 years for local roads. Of this, more than 50 percent comes from the gas tax, which is a decreasing revenue source. In order for all 26 counties to reach their target PCIs (average of 68), a total of \$7.3 billion will be required for local roads alone. This results in a funding shortfall of \$4.2 billion.



NCE developed the following information for each of the 26 rural counties:

- 1. A comparison of revenues versus pavement maintenance needs.
- 2. Three funding scenario samples:
 - a. Impacts of existing funding using preventative maintenance practices.
 - b. Impacts of existing funding using a "fix the worst first" approach.
 - c. Funding required to reach a Pavement Condition Index (PCI) target.

Pavement Condition Data

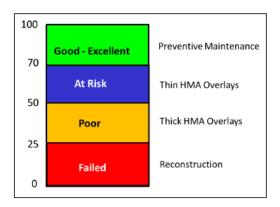
PCI is a numerical index between 0 and 100, which is used to indicate the general condition of a pavement. It is widely used in transportation civil engineering. It is a statistical measure based on a visual survey of the number and types of distresses in a pavement. The result of the analysis is a numerical value between 0 and 100, with 100 representing the best possible condition and 0 representing the worst possible condition.

Generally the goal is for pavements to reach a condition where best management practices can occur, so that only the most cost-effective pavement preservation treatments are needed. Other benefits such as reduced impact to the public in terms of delay and environment (dust, noise, energy usage) are also realized. In short, the best management practices goal is to reach a PCI in the low 80s and to eliminate deferred maintenance or "unfunded backlog", which is defined as work that is needed, but not funded.

The table below illustrates that good to excellent pavements (PCI>70) are best suited for pavement preservation techniques, (e.g., preventive maintenance treatments such as chip seals or slurry

seals). These are usually applied at intervals of five to seven years depending on the type of road and their traffic volumes.

As pavements deteriorate, treatments that address structural adequacy are required. Between a PCI of 25 to 69, hot mix asphalt (HMA) overlays are usually applied at varying thicknesses. This may be accompanied by milling or recycling techniques. Finally, when the pavement has failed (PCI<25), reconstruction is typically required. Note that if a pavement section has a PCI between 90 and 100, no treatment is applied.



The photos below are provided to give a better idea of what PCI means:











It should be noted that the PCI in the report is a weighted average for each county and includes the cities within the county. The map and table below illustrate the average PCI for each county. Table 2.7 shows that the average PCI for all counties is 58. In general, an average pavement condition of 58 is in the "At Risk" category. At this point, the pavement life cycle will deteriorate rapidly. If repairs are delayed by just a few years, the costs of proper treatment will increase significantly, as much as five times.

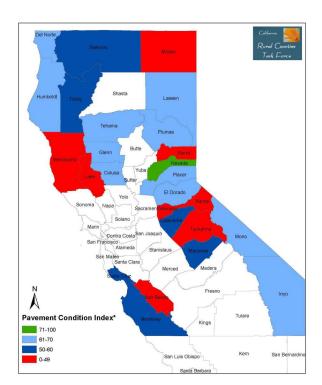


Table 2.7 Summary of Inventory & Condition Data by County (including Cities)

County	Centerline Miles	Total Lane Miles	Total Areas (Square Yard)	Average Weighted PCI*
Alpine	135	270	1,900,800	44
Amador	478	958	6,485,201	33
Calaveras	717	1,333	8,937,332	51
Colusa	987	1,524	12,503,304	62
DelNorte	324	644	5,334,695	63
El Dorado	1,253	2,508	21,671,673	63
Glenn	910	1,822	13,917,626	68
Humboldt	1,471	2,933	24,234,864	64
Inyo	1,135	1,803	13,700,999	62
Lake	753	1,494	9,997,345	40
Lassen	431	879	6,282,324	66
Mariposa**	1,122	561	3,949,440	53
Mendocino	1,124	2,256	16,004,034	35
Modoc	1,491	2,983	17,545,534	46
Mono	727	1,453	10,071,369	67
Monterey	1,779	3,726	33,599,361	50
Nevada	802	1,617	10,370,868	71
Placer	1,986	4,194	34,182,680	69
Plumas	704	1,409	11,409,902	64
San Benito	452	916	5,951,814	48
Santa Cruz	874	1,790	14,190,207	57
Sierra	398	799	3,669,765	45
Siskiyou	1,519	3,050	20,519,624	57
Tehama	1,197	2,401	15,834,143	62
Trinity	693	1,114	11,757,354	60
T uolum ne	553	1,116	8,200,702	47
Totals	24,017	45,551	342,222,958	58

*PCI is weighted by area

The financial advantages of maintaining pavements in good condition are many, including saving the taxpayer's dollars with less disruption to the traveling public as well as environmental benefits.

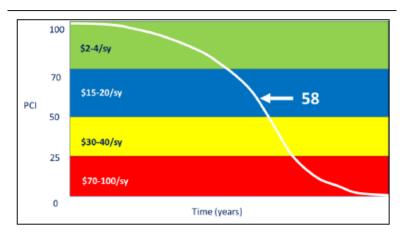


Figure 2.9 Generalized Pavement Life Cycle Curve

The methodology for determining the pavement needs and the unfunded backlog is conceptually simple; essentially, four main elements are required in the analysis:

- Existing condition, i.e., PCI;
- *Appropriate treatment(s) to be applied from decision tree and unit costs;*
- Performance models; and
- Funding available during analysis period.

Once the PCI of a pavement section is known, a treatment and unit cost can be applied. This is performed for all sections within the 20-year analysis period. A road section may receive multiple treatments within this time period, e.g., Main Street may be overlaid in Year 1, and then sealed in Year 5 and again in Year 10.

The deferred maintenance or "unfunded backlog" is defined as work that is needed, but is not funded. It is possible to fully fund all the needs in the first year, thereby reducing the backlog to zero. However, the funding constraint for this exercise is to achieve the best management practices (BMP) goal within 20 years. Assuming a constant annual funding level for each scenario, the unfunded backlog will gradually decrease to zero by the end of 20 years. The results are summarized in Table 3.1 and indicate that \$9.8 billion is required to achieve the BMP goal in 20 years.

Table 3.1 Summary of Local Pavement Needs by County (20 Years)

County	Total Centerline Miles	Total Lane Miles	Total Area (sq. yards)	2014 Average PCI	Pavement Needs (\$ million over 20 years)
Alpine	135	270	1,900,800	44	\$47.6
Amador	478	958	6,485,201	33	\$292.9
Calaveras	717	1,333	8,937,332	51	\$318.3
Colusa	987	1,524	12,503,304	62	\$316.9
Del Norte	324	644	5,334,695	63	\$130.1
El Dorado	1,253	2,508	21,671,673	63	\$566.4
Glenn	910	1,822	13,917,626	68	\$348.6
Humboldt	1,471	2,933	24,234,864	64	\$614.8
Inyo	1,135	1,803	13,700,999	62	\$344.0
Lake	753	1,494	9,997,345	40	\$371.7
Lassen	431	879	6,282,324	66	\$171.9
Mariposa**	1,122	561	3,949,440	53	\$195.2
Mendocino	1,124	2,256	16,004,034	35	\$557.4
Modoc	1,491	2,983	17,545,534	46	\$541.2
Mono	727	1,453	10,071,369	67	\$189.0
Monterey	1,779	3,726	33,599,361	50	\$1,175.4
Nevada	802	1,617	10,370,868	71	\$240.0
Placer	1,986	4,194	34,182,680	69	\$766.4
Plumas	704	1,409	11,409,902	64	\$230.7
San Benito	452	916	5,951,814	48	\$216.3
Santa Cruz	874	1,790	14,190,207	57	\$431.3
Sierra	398	799	3,669,765	45	\$124.3
Siskiyou	1,519	3,050	20,519,624	57	\$587.1
Tehama	1,197	2,401	15,834,143	62	\$430.4
Trinity	693	1,114	11,757,354	60	\$331.4
Tuolumne	553	1,116	8,200,702	47	\$308.0
Totals	24,017	45,551	342,222,958	58	\$ 9,847.4

^{*}PCI is weighted by area

The maps in Figure 3.1 illustrate the needs by county as well as by population. The map on the left highlights the total ten-year paving needs for every county in California – the darker the color, the higher the needs. (Ten year needs was used for comparison as this data was available for the other counties from the 2014 Statewide Needs report.)

The map on the left shows that rural counties, overall, have lower needs than the rest of the state – they range from \$47 million to \$1.2 billion, compared to needs of more than \$10 billion for Los Angeles County.

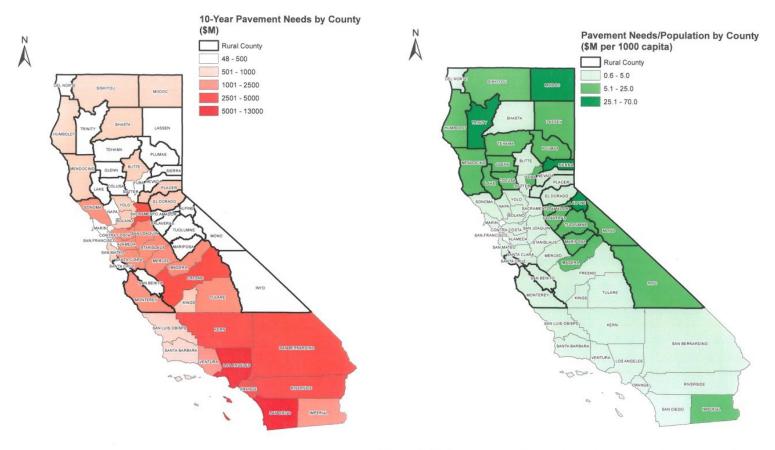


Figure 3.1 Pavement Needs by County and Per Capita

The map on the right shows that when compared on a per capita basis, a rural resident shoulders a much greater burden of the needs, as much as 14 times as an urban resident! This is a trend that is a result of the mileage and population distribution.

Funding Data

The financial data provided for the report was first reviewed to ensure that the description matched the funding source (i.e. federal, state or local). Funds were also further categorized as gas tax, sales tax, general fund or other, based on the description. Funds and expenditures were then summed by agency and year. Funds and expenditures for each agency were then divided by the number of lane-miles of roadway in that agency. The funding and expenditures data per lane-mile were then averaged for cities and counties. These averages were used to determine the estimated total funds and expenditures for all cities and counties. Then the total expenditures and funds for these categories were then summed to determine pavement funding available for all counties.

Table 5.1 Funding Sources for Pavements

	2008/09	2009/10	2010/11	2011/12	2012/13	2013/14	Future
Federal	10%	23%	18%	16%	10%	11%	13%
State	62%	49%	53%	53%	52%	50%	54%
Local	28%	27%	29%	30%	38%	38%	35%

Note that federal funding was a significant component in 2009/10 and 2010/11, reflecting the influx of American Recovery and Reinvestment Act (ARRA) funding which occurred during the recession. Since then, the percentage of federal funds has fluctuated between 10 to 13 percent. This is an important item to note since it indicates that cities and counties, in general, do not rely heavily on federal funds. Rather, state and local funds typically make up almost 90 percent of pavement funding, with state funds as the predominant source at more than 50 percent.

The Highway User Tax Account (HUTA), more commonly known as the state gas tax, is by far the single largest funding source for cities and counties. Table 5.1 shows an increasing dependence on a revenue source that is projected to decline. Part of this is because of declining gas consumption due to more gas-efficient and electric vehicles, and partly this is due to the additional responsibilities for most cities and counties e.g. compliance with the American Disabilities Act (ADA) in the form of curb ramps and sidewalk, which reduces the amount of funding available for pavements. The resulting funding available for the rural counties was determined to be approximately \$3.08 billion over the next 20 years, or \$154 million a year.

Based on each county's pavement condition and road characteristic (percentage of urban roads and rural roads), a total of 26 databases were utilized to perform three funding scenarios:

- 1. Impacts of existing funding (assuming preventive maintenance first)
- 2. Impacts of existing funding (assuming worst first)
- 3. Funding required to improve current PCI level

Scenario 1: Existing Funding (Preventive Maintenance First)

In this scenario, the existing funding is estimated to be \$154 million a year for the next 20 years. The first two years funding was applied on preventive maintenance or preservation strategies, such as seals. The results for each county were aggregated, and the pavement condition is expected to deteriorate to 42, while the unfunded backlog or deferred maintenance increases to \$6.7 billion. Table 5.2 summarizes the budget, PCI in 2034 and deferred maintenance for each

county. As an example, Figure 5.1 graphically illustrates the trends for the average PCI and deferred maintenance over the analysis period for Nevada County.

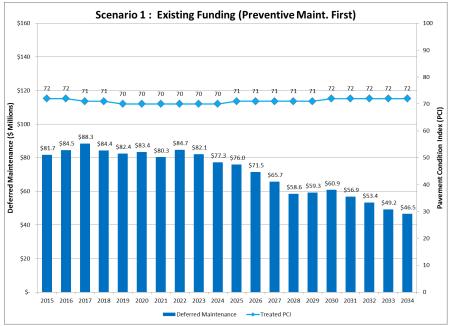


Figure 5.1 PCI and Deferred Maintenance for Scenario 1 (Nevada County)

Scenario 2: Existing Funding (Worst Sections First)

Scenario 2 has the same funding level as Scenario 1 but assumes that the worst roads are repaired first. The average pavement condition for all rural counties will also drop to 42 by 2304; however, the deferred maintenance will increase to \$8.1 billion, 21 percent more than in Scenario 1. Figure 5.2 shows these results for Nevada County.

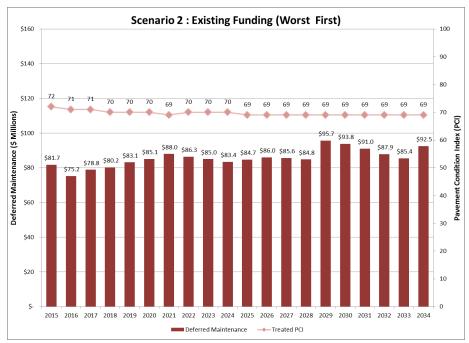


Figure 5.2 PCI vs Deferred Maintenance for Scenario 2 (Nevada County)

Scenario 3: Funding Required to Improve PCI

In Scenario 3, a total funding level of \$7.3 billion (\$364 million/year) over 20 years will be required to improve the network PCI to the recommended targets for each county (see Table 5.1 and note that the PCI goals range from 50 to 80, with about half the counties indicating a goal of 70.) As a result, the average PCI for all the rural counties will increase to 68, and the deferred maintenance will be \$2.5 billion by 2034. This funding level is more than twice what is currently available, or to put it another way, the funding shortfall is \$4.2 billion. Figure 5.3 indicates the results for Nevada County, which has a target PCI of 75.

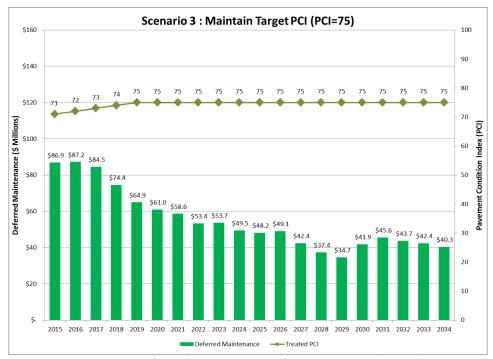


Figure 5.3 PCI vs Deferred Maintenance for Scenario 3 (Nevada County)

Table 5.2 Summary of Scenario Results by County

			Scenario	1		Scenario	2	No.	Scenario	3
County	2014 Overall PCI	Total Budget (\$M)	2034 PCI	2034 Deferred Maintenance (\$M)	Total Budget (\$M)	2034 PCI	2034 Deferred Maintenance (\$M)	Total Budget (\$M)	Target PCI	2034 Deferred Maintenance (\$M)
Alpine	44	11.8	40	20.6	11.8	39	22.5	28.4	70	5.4
Amador	33	8.8	9	292.6	8.8	9	302.3	188.4	50	121
Calaveras	51	33.9	24	278.5	33.9	24	322.5	205.9	60	109.5
Colusa	62	102.5	46	201.1	102.5	42	261.5	232.3	70	67.2
Del Norte	63	11.5	29	109.8	11.5	29	139	89.1	70	27.4
El Dorado	63	137.9	37	512	138.0	35	653.9	493.8	70	143.1
Glenn	68	98.2	43	248.5	98.3	41	364.9	312.9	75	55.4
Humboldt	64	218.4	44	474.7	218.7	42	609.9	524.7	70	151.6
Inyo	62	58.6	38	179.7	58.5	37	236.5	190.5	70	52.9
Lake	40	89.7	31	263.7	89.7	31	276.7	205.4	50	158.4
Lassen	66	62.7	45	125.9	62.6	44	166.9	143.6	70	44.4
Mariposa	53	29.8	35	90.9	29.5	35	91.8	72.6	60	37.8
Mendocino	35	99.0	24	414.2	99.1	23	431.5	304.9	50	221.6
Modoc	46	38.5	19	441.5	38.6	19	486.9	398.5	70	82.6
Mono	67	51.9	56	51.3	52.0	55	70.8	78.5	70	24
Monterey	50	303.2	35	998.3	302.8	33	1107.2	821.2	60	455.5
Nevada	71	170.3	72	46.5	170.3	69	92.5	181.5	75	40.3
Placer	69	839.6	81	0	839.6	77	185.3	828.6	80	18.4
Plumas	64	203.7	79	0	203.7	77	37.9	161.8	70	48.2
San Benito	48	51.2	33	178.9	51.3	32	190.1	153.3	60	76.7
Santa Cruz	57	149.6	42	346.4	149.8	41	399.8	380.6	70	100.9
Sierra	45	11.3	27	59.1	11.2	25	64.8	49.2	60	22.8
Siskiyou	57	88.2	31	470.4	88.2	30	539.6	432.3	70	107
Tehama	62	121.5	42	302.7	121.7	40	390.3	323.2	70	102.6
Trinity	60	28.4	25	298.5	28.4	25	373.9	250.5	70	70.8
Tuolumne	47	60.0	28	278.3	60.0	27	298.1	223.3	60	109.2
Total	58	3,080	42	6,684	3,081	41	8,117	7,275	68	2,455

Nevada County

A review of the data shows that for Nevada County, continuing expenditure of approximately \$8.6 million per year for rehabilitation and preventative maintenance will keep the Pavement Condition Index (PCI) at 72, and will reduce the level of deferred maintenance from the current \$82 million to \$48 million in 2034. If a policy of fixing the "worst roads first" is followed, the 20 year total cost of rehabilitation and preventive maintenance would increase from \$168.6 million to \$170.3 million, the level of deferred maintenance would increase from \$82 million to \$92.5 million, and the PCI would decline from 72 to 69. If countywide expenditures for rehabilitation and pavement maintenance are increased by \$775,000 per year, the PCI would improve from 72 to 75, and deferred maintenance would be reduced from \$86 million to \$35.5 million in 2034.

It is interesting to note that of the Nevada County agencies, the Town of Truckee has the highest average PCI (89), followed by Nevada City (67), Grass Valley (65) and Nevada County (63). Truckee has had additional local funds to use for pavement maintenance from a local sales tax that has been in effect since 1998.



INYO COUNTY LOCAL TRANSPORTATION COMMISSION



P.O. DRAWER Q INDEPENDENCE, CA 93526 PHONE: (760) 878-0201 FAX: (760) 878-2001

Michael Errante Executive Director

STAFF REPORT

MEETING: January 18, 2023

PREPARED BY: Justine Kokx, Transportation Planner

SUBJECT: Informational Item No. 6 - 1st Quarter Fiscal Year 2022/2023 Invoice to Caltrans

for Rural Planning Assistance (RPA) funds

STAFF RECOMMENDATION:

Staff recommends your Commission to receive this staff report for informational purposes. No action is required.

OVERVIEW:

The Inyo County Local Transportation Commission staff has invoiced the State for reimbursement of Rural Planning Assistance (RPA) funds in the amount of \$68,551.17 for the 1st quarter of FY 2022-2023 (July 1, 2022, through September 30, 2022). This reimbursement request is for work completed in accordance with the FY 2022-2023 Overall Work Program.

BACKGROUND:

There are three main types of funds included to cover County and City expenses in implementing the OWP. These are 1) RPA funds; 2) Planning, Programming, and Monitoring funds (PPM) funds; and Local Transportation Funds (LTF) that are primarily related to transit.

RPA are state transportation planning funding included in a State Budget line item, allocated by Caltrans per population formula to rural RTPAs. It is provided on a reimbursement basis, after costs are incurred and paid for using local funds. This is the primary source of funding for the Inyo County LTC. The Caltrans Office of Regional and Interagency Planning (ORIP) administers RPA funds. The LTC receives an annual Financial Audit and a performance audit every three years as a condition for receiving these funds.

PPM funds are part of the State Transportation Improvement Program (STIP) and are not to exceed 5% of the total funds programmed in the STIP by the Inyo County LTC.

LTF funds are derived from a ¼% of the sales tax received countywide. These funds are a primary source of funding for the Eastern Sierra Transit Authority. A portion of these funds are also used to

Agenda Item No. 6 Page 1

administer the Transportation Development Act and also are set aside for bicycle and pedestrian projects.

Each fund type has specific guidelines as to the type of work that can be performed. The Overall Work Program sets forth which tasks are eligible for which type of funding. Many tasks can be completed with either RPA or PPM funds. In general, the first priority is to expend RPA funds because only 25% of the funds can carry over into the next year. PPM funds can be carried over for three years and thus give the LTC more flexibility in expending these funds.

SUMMARY DISCUSSION:

RPA

For the first quarter in FY22-23, \$68,551.17 or 24% of the FY22-23 RPA funds were expended. This includes the carryover of \$57,500 from FY21-22, as accepted by Caltrans. The full allocation is \$287,500.

PPM

In addition, the LTC expended \$10,313 or 7% of PPM funds in the first quarter. The PPM funds carry over for three years so that in FY22-23 we are expending against the FY20-21, FY21-22 & FY22-23 allocations. If we fail to expend the full \$156,000 allocated in FY20-21 the balance will be refundable to the STIP.

Local Transportation Funds (LTF)

These funds are allocated to the LTC based on \(\frac{1}{4}\)% of the Countywide sales tax. The first quarter invoice is \\$12,334.80 or 14\% of the FY22-23 LTF Funds allocated of \\$89,214.

Moving Forward

The LTC is on track towards fully expending its RPA allocation of \$230,000 this fiscal year. The Inyo County LTC is general has under-expended RPA & PPM funds through the first two quarters. Given the current project workload (Regional Transportation Plan Update, Active Transportation Program Plan, and Grant proposals) staff believes that the FY 2022-2023 RPA funds will be fully expended over the remainder of the Fiscal Year. There will be a need to utilize PPM funding to fill the gap. The LTC prioritizes spending down the more restrictive RPA monies first, followed by PPM.

Attachments:

• 1st Quarter FY 2022-2023 Invoice Packet to Caltrans

Agenda Item No. 6 Page 2



INYO COUNTY LOCAL TRANSPORTATION COMMISSION



P.O. DRAWER Q INDEPENDENCE, CA 93526 PHONE: (760) 878-0201 FAX: (760) 878-2001

Michael Errante Executive Director

November 17, 2022

Neil Peacock District 9 500 South Main Street Bishop, CA 93515

Mr. Peacock,

Please find the narrative, summary, and invoice detail for the first quarter of FY2022-2023 Overall Work Program, and Rural Planning Assistance funding. The Request for Reimbursement is also attached. Please let me know if you have any questions.

Sincerely,

Justine Kokx, Transportation Planner Inyo County LTC staff 760-878-0202

jkokx@inyocounty.us

Justine Kokx

Attachments: OWP Narrative and Summary

Invoice detail and backup

Q1 RFR

Inyo Local Transportation Commission FIRST QUARTER OF THE 2022-2023 OVERALL WORK PLAN (OWP)

Work Element

100.1 Compliance and Oversight:

The principal activity conducted in this work element is the documentation of planning-related activities, and the support and maintenance of services required to implement the transportation planning programs and processes. This includes, preparing agendas, attend monthly meetings, completing minutes and updating the ICLTC website (https://www.inyocounty.us/services/public-works/inyo-county-local-transportation-commission). During the 1st quarter of FY22-23, Inyo LTC had two commission meetings, which were all conducted over Zoom. Staff continued to migrate documents from the inyoltc.org website to the Inyo County LTC webpage.

110.1 Overall Work Program (OWP):

Staff continued to work on streamlining the internal process for producing quarterly RPA invoices. Prepared and submitted the FY 2021-2022 Q4 RPA/OWP invoice and carry over documents.

200.1 Regional Transportation Improvement Program (RTIP):

Maintain ongoing discussions in anticipation of the up-coming 2024 STIP and RTIP cycle between ICLTC staff and ICLTC.

300.1 Administer Transit:

Administer and allocate Local Transportation Funds and State Transit Assistance. This is an on-going activity, including the periodic review of transit route performance reports and Transit funding. This element includes monitoring Eastern Sierra Transit Authority (ESTA), Eastern Sierra Area Agency on Aging (ESAAA), both Transportation Development Act (TDA) claimants. Adopted Resolution No's. 2022-08, 2022-09, and 2022-10 allocating fiscal year 2022-2023 LTF funding and prior year LTF reserves to ESTA. June through August monthly LTF distributions were made according to prior and current year Resolutions.

310.1 Coordinate Transit Services:

Focused on optimizing the delivery of transportation services by reviewing opportunities to enhance overall transit performance within funding constraints and mindful of public need. Continuous reporting and coordination with the County and ESTA on the Transit Security Grant program, LTF funding, PTMISEA transit grant, LCTOP and SGR program.

400.1 Project Development and Monitoring:

We continually monitor and assist with preliminary development of local projects. Staff has been discussing potential for future grant submittals. LTC staff and deputy Public Works director participated in a kick-off call with LSC Consultants, Inc. (LSC) to prepare for upcoming grant proposals. Submitted two HSIP grant proposals in early September. Traffic counts were conducted in September of Horseshoe Meadows Rd., Onion Valley Rd., and

Glacier Rd. as a requirement to prepare PSR's. Staff resumed photo monitoring of the combined use photo points.

500.1 Coordination and Regional Planning:

Staff attended Rural Counties Task Force (RCTF) and RTPA meetings. Staff attended Mono County LTC meetings and routinely corresponded with Mono County to share strategies for programming and planning and to discuss the continued partnership of the Tri-County MOU. We continued monitoring the implementation of AB628, the OHV shared use pilot program.

510.1 Regional Transportation Plan:

LSC hosted a kickoff call with staff for the 2023 RTP update and has begun preliminary work.

600.1 Pavement Management System (PMS)/Geographical Information System (GIS):

Staff continued development of our in-house pavement management system and surveyed existing roads. Staff has been preparing for a third round of data collection for FY22-23 and will conduct the City of Bishop pavement surveys in October. Surveys of mountain roads will occur in the fall, and of southeast County roads during the winter.

700.1 Planning Programming and Monitoring

Most of these tasks are the same as those in Work Elements 200.1, 400.1, 500.1 and 600.1. PPM just represents a second available source of funding. Work in 1st Quarter included the preparation of multiple Board of Supervisor agenda requests. During July and August, staff participated as an evaluator for the ATP grant cycle 6. Attended grant workshops to improve awareness of potential future funding opportunities, including Sustainable Transportation Planning. Staff has been exploring the possibility of updating the aging 2015 Active Transportation Plan, as well as identifying potential viable projects for the next ATP cycle.

The 1st Quarter OWP Invoice Summary is provided below:

To	tal Q1	% exp To Date
\$	68,551.17	23.84%
\$	12,334.80	13.83%
\$	10,313.58	7%
\$	91,199.55	
	\$ \$ \$	Total Q1 \$ 68,551.17 \$ 12,334.80 \$ 10,313.58 \$ 91,199.55

		Non-OWP	RPA	RPA	RPA	LTF	Ľ	TF	RP	Α	RPA	R	PA	RPA		PPN	1		
																700	11		
			100.1	110.1	200.1		,	10.1			500.1		10.1				nning,		
Q1 Sumi	nary																-		
			Complianc	Overall	Regional	300.1		oordinate		0.1 Local	Coordinat		egional				gramming		
		Other-Non	e &	Work	Trans. Impr.	Administe	er T	ransit	Pr	oject	n & Reg.	Т	ransportati	600.	1	, &			
		OWP	Oversight	Program	Prog.	Transit	S	ervices	De	evelopment		C	n Plan	PMS	/GIS	Mo	nitoring		
			\$ 97,000	\$ 15,000	\$ 10,000	\$ 79,21	4 1	10,000	\$	57,000	\$ 25,00	00 :	\$ 48,000	\$	35,500	\$	156,000	\$	532,714
Enter Fringe Benefits							\perp		╙			_				_			
Vacant	0.00	_	\$ -	\$ -	\$ -	\$ -			\$	-	\$ -			\$	-	\$	-		
Marjie Chapman	2,448.50	_	\$ 2,203.65	\$ -	\$ -	\$ -	9		\$	-	\$ -			\$	-	\$	-	\$	2,448.50
Breanne Nelums	842.69		\$ 421.34	\$ 84.27	\$ -	\$ -	5		\$	126.40	\$ 126.4	_		\$	-	\$	-	\$	842.69
Mike Errante	5,775.87		\$ 2,887.94	\$ 577.59	\$ -	\$ -			\$	866.38	\$ 866.3	_		\$	-	\$	-	\$	5,775.87
Justine Kokx	27,078.55	_	\$ 7,239.74	\$ 1,552.81	\$ -	\$ 903.73			\$	15,610.39	\$ 1,091.6			\$	-	\$	680.31		27,078.55
John Pinckney	8,911.19	-	\$ 4,455.59	\$ 891.12	\$ -	\$ -	\$		\$	1,336.68	\$ 1,336.6	_		\$	-	\$	-	\$	8,911.19
	Total Sal & Ben	S	\$ 17,208.26	\$ 3,105.78	\$ -	\$ 903.7	1 \$	1,797.82	\$	17,939.85	\$ 3,421.0)6	-	\$	-	\$	680.31	\$	45,056.79
							-		-			-							
	Enter ADR Totals								-									_	
5024 PERS Unfunded Li	- /	-	\$ 8,694.00	\$ -	\$ -	\$ 8,694.00	_		\$	-	\$ -	_		\$	-	\$	8,694.00		26,082.00
5025 Retiree Health Be		\$ -	\$ -	\$ -	\$ -	\$ -			\$	-	\$ -	_		S	-	\$	-	\$	
5121 Internal	\$ 6.70	\$ -	\$ 2.23	\$ -	\$ -	\$ 2.2	_		\$	-	\$ -	_		\$	-	\$	2.23	\$	6.70
5123 Tech Refresh 5124 External	\$ -	\$ -	\$ -	\$ -	\$ -	\$ -		-	\$	-	\$ -		-	\$	-	\$	-	\$	-
	\$ 22.88	s -	\$ 7.63		_		٠,		s		s -	١.		_		s	7.63	s	22.00
Charges 5129 Internal Copy	\$ 22.88	\$ -	\$ 7.63	\$ -	\$ -	\$ 7.6	3 \$	-	,	-	5 -	-+-	-	\$	-	>	7.63	>	22.88
Charges	s -	s -	\$ -	s -	s -	s -	9		\$	_	s -			s	_	s		s	
5152 Workers Comp	\$ 645.51	s -	\$ 215.17	\$ -	\$ -	\$ 215.17	_		5		s -	_		S		S	215.17	S	645.51
5155 Public Liability	\$ 1,031.76	s -	\$ 343.92	s -	\$ -	\$ 343.92	_		S		s -	-	·	S		S	343.92	s	1,031.76
5175 Maintenance Fue		s -	\$ 71.66	s -	\$ -	\$ 71.66			s		\$ 55.6	_	·	s	54.83	Ś	71.66	Š	325.41
5232 Office & Other	3 323.41	,	\$ 71.00	-	,	\$ 72.00	+	, -	Ť		2 33.0	-		-	34.03	-	71.00	-	323.41
Equip.	s -	s -	s -	s -	s -	s -	9		s	-	s -	- -		s	_	s	_	s	_
5263 Advertising	s -	S -	S -	\$ -	S -	s -	9		s	-	s -		-	s	-	s	-	s	-
5650 Equipment	s -	S -	S -	S -	s -	\$ -	9		s	-	s -	_	·	s	-	s		s	-
5265 Professional							+		Ť										
Services	\$ 18,012.50	\$ -	\$ 293.33	\$ -	\$ -	\$ 293.33	3 9	-	\$	15,692.50	\$ -	- 1	1,440.00	\$	-	\$	293.33	\$	18,012.50
5311 General													-						
Operating	\$ 16.00	\$ -	\$ 5.33	\$ -	\$ -	\$ 5.33	3 9	-	\$	-	\$ -		-	\$	-	\$	5.33	\$	16.00
5315 County Cost Plan	\$ -	\$ -	\$ -	\$ -	\$ -	\$ -	9	-	\$	-	\$ -		-	\$	-	\$	-	\$	-
5331 Travel Expense	\$ -	\$ -	\$ -	\$ -	\$ -	\$ -	9	-	\$	-	\$ -		-	\$	-	\$	-	\$	-
5539 Other Agency Cor	\$ 123,873.00	\$ 123,873.00	\$ -	\$ -	\$ -	\$ -	\$	-	\$	-	\$ -		-	\$	-	\$	-	\$ 1	123,873.00
	\$ -	\$ -	\$ -	\$ -	\$ -	\$ -	9	-	\$	-	\$ -		-	\$	-	\$	-	\$	-
	\$ -	\$ -	\$ -	\$ -	\$ -	\$ -	9		\$	-	\$ -			\$	-	\$	-	\$	-
	\$ -	\$ -	\$ -	\$ -	\$ -	\$ -	\$	-	\$	-	\$ -		-	\$	-	\$	-	\$	-
	Total	\$ 123,873.00	\$ 9,633.27	\$ -	\$ -	\$ 9,633.27	7 \$; -	\$	15,692.50	\$ 55.6	51 5	1,440.00	\$	54.83	\$	9,633.27	\$ 1	170,015.76
	Grand Total	\$ 123,873.00	\$ 26,841.53	\$ 3,105.78	\$ -	\$10,536.98	8 \$	1,797.82	\$	33,632.35	\$ 3,476.6	57 3	1,440.00	\$	54.83	\$	10,313.58	\$ 2	215,072.55
Re	maining Balance		\$ 70,158.47	\$ 11,894.22	\$ 10,000.00	\$68,677.02	2 \$	8,202.18	\$	23,367.65	\$ 21,523.3	33 (46,560.00	\$ 35	5,445.17		-	\$ 4	441,514.45
	% Complete		28%	21%	0%	13	%	18%		59%	1	196	3%	i	0%		7%		

		Inyo County Loc	al Transportati	on Commission					
		2022-2023 C	•						
			Quarter Rep						
Work Element	Work Element Title	% Expended Year to Date	Schedule d Completio n	Projected Completio n	RPA	Total Expended 1st Quarter	Total Expended to Date	Balance	
(a) 100.1	Compliance	27.67%	06/30/22		\$97,000	\$26,841.53	\$26,841.53	\$70,158.47	
	& Oversight								
(b) 110.1	Overall		06/30/22						
	Work								
	Program	20.71%			\$15,000	\$3,105.78	\$3,105.78	\$11,894.22	
(c) 200.1	RTIP	0.00%	06/30/22		\$10,000	\$0.00	\$0.00	\$10,000.00	
(f) 400.1	Local		06/30/22						
	Project								
	Developmen								
	t	59.00%			\$57,000	\$33,632.35	\$33,632.35	\$23,367.65	
(g) 500.1	Coord. and		06/30/22						
	Reg.								
	Planning	13.91%			\$25,000	\$3,476.67	\$3,476.67	\$21,523.33	
(h) 510.1	Regional		12/15/23						
	Transportati								
	on Plan	3.00%			\$48,000	\$1,440.00	\$1,440.00	\$46,560.00	
(h) 600.1	PMS/GIS	0.15%	06/30/22	_	\$35,500	\$54.83	\$54.83	\$35,445.17	
TOTALS					\$287,500	\$68,551.17	\$68,551.17	\$218,948.83	
	RPA Budget		\$287 500	expended =	\$68,551.17		remaining =	\$218,948.83	76.16%

	1		Inva Cavatul a	nal Transmartatio	un Camanaiaaia	<u> </u>						
		20		cal Transportation II Work Program								
		20		il vvork Program st Quarter Repo		- FIVI						
			18	si Quarier repo	IL							
			75	. 0	- 0							
Work Element	Work Elen	nent Title	% Expended Quarter 1	Schedule d Completio n	Projected Completio n	RPA	PPM	LTF Transit	LTF Transit	Total Expended 1st Quarter	Total Expended to Date	Balance
(a) 100.1	Compliance 8	& Oversight	27.67%	06/30/22		\$97,000				\$26,841.53	\$26,841.53	\$70,158.47
(b) 110.1	Overall World	k Program	20.71%	06/30/22		\$15,000				\$3,105.78	\$3,105.78	\$11,894.22
(c) 200.1	RTI	Р	0.00%	06/30/22		\$10,000				\$0.00	\$0.00	\$10,000.00
(d) 300.1	Administe	r Transit	13.30%	06/30/22	•			\$79,214		\$10,536.98	\$10,536.98	\$68,677.02
(e) 310.1	Coordinat		17.98%	06/30/22					\$10,000	\$1,797.82	\$1,797.82	\$8,202.18
(f) 400.1	Local P	roject	59.00%	06/30/22		\$57,000				\$33,632.35	. ,	+ -,
(g) 500.1	Coord. and Re		13.91%	06/30/22		\$25,000.00				\$3,476.67	\$3,476.67	\$21,523.33
(h) 510.1	RT		3.00%	12/15/23		\$48,000.00				\$1,440.00	\$1,440.00	\$46,560.00
(i) 600.1	PMS/		0.15%	06/30/22		\$35,500				\$54.83		\$35,445.17
(j)700.1	PP	М	6.61%	06/30/22			\$156,000			\$10,313.58		\$145,686.42
TOTALS						\$287,500.00	\$156,000.00	\$79,214.00	\$10,000.00	\$91,199.55	\$91,199.55	\$441,514.45
				RPA Budget		\$287,500	expended =	68,551.17		remaining =	218,948.83	76.16%
				PPM Budget		\$156,000	expended =	10,313.58		remaining =	145,686.42	93.39%
			Tr	ansit Budget		\$89,214	expended =	12,334.80		remaining =	76,879.20	86.17%
								\$91,199.55			\$441,514.45	

Name of Agency: Inyo County Local Transportation Commission Address: PO Drawer Q, 168 N. Edwards St., Independence, CA 93526

Request for Reimbursement (RFR)

Agency Invoice #:	1	MFTA:	74A0790	Fiscal Year:	2022-2023	_
Period of Reimbursement:	Start Date:	7/1/2022	End Date:	9/30/2022	_	•
I certify that I am a duly author request for reimbursement is co entered into between the RTPA completed in accordance with that all State and Federal mate	onsistent with the A and the State of th the above me	e terms of the Mast of California, Depo entioned FY's appro	ter Fund Transfer A artment of Transpo oved Overall Work	Agreement (MFTA) ortation. The reimb	expiring Decembe oursement request	er 31, 2024, is for eligible work
			GENCY Use Only			
Current Fiscal '	Year Reimbursement	t Breakdown. This portion	on must be completed	d by local agency to re	ceive reimbursement.	_
Funding Source	Minimum Required Match %	State OWP/A Approved Amount	State Reimburseable Amount	Match Amount	State Amount Previously Invoiced	State Balance
RPA	0.00%	\$ 287,500.00	\$ 68,551.17		\$ -	\$ 218,948.83
RPA Grant	0.00%					\$ -
SHA	11.47%					\$ -
SB1 Competitive	11.47%					\$ -
Adaptation	11.47%					\$ -
Total Approved Amt per Amen	id #	\$ 287,500.00	- \$ 68,551.17			
Inyo County LTC, Michael Errar LOCAL AGENCY		lease print)		rhasl Trans Signature	te	11/17/2022 Date
	I by the Dena		tation to approve	ment to the P	TDA The PTPA has	annewed
I certify that I am duly authorize Overall Work Program and the California, Department of Tran	request for reim	nbursement is consi	istent with the Mas	ster Fund Transfer A	Agreement betwee	en the State of
District Nam	ne & Title (please	print)		Signature		Date
		Caltran	ns HQs Use Only			
Amount:	L#:	Project ID#:		Contract #:		RC#:

FY2022-2023 OWP Quarter 1 Invoice Detail

	Jul-22	Non-OWP	RPA		RPA	RPA	1	LTF	LTF	RP	PA	RPA	RPA		RPA	PPM			
			400			200 4 5			240.4	40		500.4	510.			700	4.01		
			100.		440.4.0	200.1 Regio		200 4 4 1	310.1		0.1 Local	500.1	Regi				1 Planning,		
	OWD Work Flow	ents Other-Non O			110.1 Overall Work Program	Trans. Impr Prog.		300.1 Administer Transit	Transit Service		oject wolonmont	Coordination & Reg. Plan.			600.1 PMS/GIS		ramming, onitoring		
	FY/22-23 allocati		\$	97,000				\$ 79,214				\$ 25,000		48,000				\$ 532,714.00	
Enter Fringe		J-22	7	37,000	3 13,000	7 10	,000	J 73,214	, 10,0	, 	37,000	Ç 23,000	, , , <u> </u>	48,000	3 33,300	T	130,000	3 332,714.00	
/acant	Deficites 30	<u></u>	Ś		\$ -	Ś	-	\$ -	\$ -	Ś		\$ -	Ś		Ś -	Ś	_		
Marjie Chapman	1.00	3.91	Ś	903.52	\$ -	Ś		\$ -	\$ 100.	Υ.		\$ -	Ś		\$ -	Ś	-	\$ 1,003.91	
reanne Nelums	, , , ,	1.79	Ś	60.89	\$ 12.18		_	š -	\$ 12.			\$ 18.27	7 \$	-	\$ -	Ś	-	\$ 121.79	
Mike Errante	1,47		Ś	735.22	\$ 147.04		-	\$ -	\$ 147.		220.56	\$ 220.56		-	Ś -	Ś	-	\$ 1,470.43	
ustine Kokx	7,56		Ś	379.62	\$ 108.46	Ś	-	\$ 162.69	\$ -	- 1		\$ 596.54	_	-	s -	Ś	-	\$ 7,565.21	
ohn Pinckney	2,18		\$	1,093.78			-	\$ -	\$ 218.	76 \$	328.13	\$ 328.13		-	\$ -	\$		\$ 2,187.57	
•	Total		\$	3,173.02	\$ 486.44	\$	-	\$ 162.69	\$ 478.	37 \$	6,884.87	\$ 1,163.51	L \$	-	\$ -	\$	-	\$ 12,348.90	
	Total Sal & I	Bens	\$	3,173.02	\$ 486.44	\$	-	\$ 162.69	\$ 478.	37 \$	6,884.87	\$ 1,163.51	ı ş	-	\$ -	\$	-	\$ 12,348.90	
	Enter ADR To	tals																	
024 PERS Unfunded Liabi	ility \$ 26,082	.00	\$	8,694.00				\$ 8,694.00								\$	8,694.00	\$ 26,082.00	
025 Retiree Health Bene	fits																	\$ -	
121 Internal Charges																		\$ -	
123 Tech Refresh																		\$ -	
124 External Charges																		\$ -	
129 Internal Copy Charge																		\$ -	
152 Workers Comp	\$ 215		\$	71.72			$\overline{}$	\$ 71.72								\$		\$ 215.17	
155 Public Liability	\$ 343		\$	114.64			$\overline{}$	\$ 114.64								\$	114.64	\$ 343.92	
175 Maintenance Fuel &		.54	\$	21.18				\$ 21.18								\$	21.18	\$ 63.54	
232 Office & Other Equip	١.									_			_					\$ -	
263 Advertising										_			_					\$ -	
650 Equipment							\rightarrow						_			_		\$ -	
265 Professional Services	5									_			_					\$ -	
311 General Operating							\rightarrow						_			_		\$ -	
315 County Cost Plan							_			+			+			-		\$ -	
331 Travel Expense			_				\rightarrow			-			+-			-		\$ -	
339 Other Agency Contri	butions		_				\rightarrow			-			+-			-		Ş -	
						-	\rightarrow			+			+					\$ -	
							\rightarrow			-			+-			\vdash		\$ -	
	Total	Ś -	Ś	8.901.54	\$ -	Ś	-	\$ 8,901.54	ć	\$		\$ -	Ś		\$ -	Ś	8,901.54	\$ 26,704.63	
	Grand To			12,074.57	•			\$ 9,064.24				\$ 1,163.51		-	\$ - \$ -	\$	8,901.54 8,901.54		-39053.5
	Remaining Bala			84,925.43				\$ 70,149.76				\$ 23,836.49						\$ 493,660.47	-33033.
	% Comp		7	12%			0%	11%		5%	12%			0%			6%	\$ 455,000.47	
	70 COp			/-	•	•	0,0	/-			12/0		510.		0,0		0,0		
			100.	1		200.1 Regio	nal		310.1	40	0.1 Local	500.1		ional		700.	1 Planning,		
					110.1 Overall	Trans. Impr		300.1 Administer			oject	Coordination	_				ramming,		
udget spread by work el	ements			rsight	Work Program			Transit	Transit Service		•	& Reg. Plan.		•	600.1 PMS/GIS	_	onitoring		
acant			270.			1 - 0				1			1		, 2.0	1			
larjie Chapman				0.9						0.1								1	
reanne Nelums				0.5		1				0.1	0.15	0.1	.5					1	
																		1	
Mike Errante				0.5	0.	1				0.1	0.15	0.1	.5					1	
Mike Errante Iustine Kokx				0.5			\dashv	0.022		0.1	0.15 0.835		-					1	
					0.01	4		0.022		0.1		0.07	9					-	C

	To	tal to Date	% To Date
RPA	\$	20,609.38	8.61%
LTF	\$	9,542.60	10.70%
PPM	\$	8,901.54	6%
Total	Ś	39 053 53	25%

Aug-22		Non-OWP	RPA		RPA		RPA		LTF		LTF	R	PA	RPA		RPA		RPA		PPM		
																510						
			100.1					Regional			310.1			500.1		_	ional				Planning,	
				oliance &			Trans.			L Administer			,				nsportatio			_	amming,	
		Other-Non OWP		•			Prog.		Trans		Transit Services			_	,	n Pl			MS/GIS		nitoring	
	23 allocations		\$	97,000	\$	15,000	\$	10,000	\$	79,214	\$ 10,000	0 \$	\$ 57,000	\$	25,000	\$	48,000	\$	35,500	\$	156,000	\$ 532,714.00
Enter Fringe Benefits	Aug-22	_										4										
Vacant		_	\$	-	\$	-	\$	-	\$	-	\$ -	5		\$	-	\$	-	\$	-	\$	-	
Marjie Chapman	695.09		\$	625.58	\$	-	\$	-	\$		\$ 69.5	_	r	\$	-	\$	-	\$	-	\$		\$ 695.09
Breanne Nelums	360.45		\$	180.23	\$	36.05	\$	-	\$	-	\$ 36.05			\$	54.07	\$	-	\$		\$		\$ 360.45
Mike Errante	2,152.72		_	1,076.36	\$	215.27	\$		\$	-	\$ 215.2	_	,		322.91	\$	-	\$		\$		\$ 2,152.72
Justine Kokx	9,756.67			3,056.68	\$	617.51	\$	-	\$		\$ -	5			247.00	\$	-	\$	-	\$		\$ 9,756.67
John Pinckney	3,361.81	_	_	1,680.91	\$	336.18	\$	-	\$		\$ 336.18						-	т	-	\$		\$ 3,361.81
	Total Total Sal & Be			6,619.75		1,205.01	\$	-	\$ \$	741.01 903.71	\$ 657.00 \$ 1.135.38				,128.25		-	\$ \$	-	\$ \$		\$ 16,326.74 \$ 31,958.39
		ens	, >	9,792.77	Þ	1,691.45	Þ	-	Þ	903.71	\$ 1,135.38	в ;	\$ 12,428.32	> 2	,291.76	Þ	-	Þ	-	Þ	432.26	\$ 31,958.39
5024 PERS Unfunded Liability	ter ADR Totals											_								1		\$ -
5025 Retiree Health Benefits												+										ş - \$ -
	\$ 6.70		\$	2.23					Ś	2.23		+								Ś		\$ 6.70
5123 Tech Refresh	\$ 0.70		٧	2.23					Ý	2.23		+								7	2.23	\$ 0.70
5124 External Charges												+										\$ -
5129 Internal Copy Charges												+										Š -
	\$ 215.17		\$	71.72					Ś	71.72		$^{+}$								\$	71.72	\$ 215.17
5155 Public Liability	\$ 343.92		\$	114.64					\$	114.64		$^{+}$								\$		\$ 343.92
5175 Maintenance Fuel & Lubricar	\$ 151.43		Ś	50.48					Ś	50.48		\top								Ś		\$ 151.43
5232 Office & Other Equip.												\top										\$ -
5263 Advertising												\top										\$ -
5650 Equipment												\top										\$ -
5265 Professional Services	\$ 7,720.00											5	\$ 7,720.00									\$ 7,720.00
5311 General Operating	\$ 8.00		\$	2.67					\$	2.67										\$	2.67	\$ 8.00
5315 County Cost Plan												\perp										\$ -
5331 Travel Expense												4										\$ -
5539 Other Agency Contributions	\$ 123,873.00	\$ 123,873.00										4										\$ 123,873.00
												4								_		\$ -
-												+								_		\$ -
L																				<u> </u>		\$ -
	Total	\$ 123,873.00	\$	241.74		-	\$	-	\$	241.74					-	\$	-	\$	-	\$		\$ 132,318.22
		\$ 123,873.00	•	18,936.06	•	1,691.45	\$	-	\$	10,046.99	. ,	_	,			\$	-	\$	-	\$		\$ 187,698.49
кета	aining Balance		\$ /	78,063.94 20%		13,308.55 11%	\$:	10,000.00	Y	69,167.01 13%	\$ 8,864.62		\$ 36,851.68 35%	\$ 22	.,708.24 9%		18,000.00	>	35,500.00 0%		46,424.46	\$ 468,888.51
	% Complete			20%		11%		0%		15%	11	70	35%		9%	510			0%		6%	
			100.1				200.1	Regional			310.1	4	00.1 Local	500.1			ional			700 1	Planning,	
				liance &	110 1	Overall	Trans.		200 1	L Administer							nsportatio				amming,	
Budget spread by work elements			Overs				Prog.		Trans		Transit Services				g. Plan.			600 1 P	MS/GIS		nitoring,	
Vacant			Overs	agrit.	VVOIR	i i Ugi aiil	rrog.		mans	, i	Transit Services	, _U	cvciopinent	or neg	, riaii.	1171	uii	500.1 P	1413/013	OX IVIO	incorning	
Marjie Chapman				0.9							0.	.1										1
Breanne Nelums				0.5		0.1					0.	_	0.15		0.15							1
Mike Errante				0.5	_	0.1					0.	_	0.15		0.15	-						1
Justine Kokx			0.3	13291139	_	063291139			С	0.075949367	Ū.	Ť	0.477848101	0.02		_				0.0	044303797	1
John Pinckney				0.5		0.1					0.	.1	0.15		0.15							1
,			_	,								_				_						

0

То	tal to Date	% To Date
\$	43,067.58	17.98%
\$	11,182.36	12.53%
\$	9,575.54	6%
	\$	\$ 11,182.36

Total \$ 63,825.49

Sep-	22	Non-OWP	RPA	RPA	RPA	LTF	LTF	RPA	RPA	RPA	RPA	PPM	
			100.1		200.1 Regional	300.1	310.1	400.1 Local	500.1	510.1 Regional		700.1 Planning,	
			Compliance &	110 1 Overall	Trans. Impr.	Administer	Coordinate	Project		Transportation		Programming,	
OW	P Work Flements	Other-Non OWP			Prog.	Transit	Transit Services		Reg. Plan.	Plan	600.1 PMS/GIS	& Monitoring	
	22-23 allocations		\$ 97,000		\$ 10,000				•				\$ 532,714.00
Enter Fringe Benef		-	37,000	7 15,000	10,000	73,211	10,000	37,000	1 25,000	10,000	9 33,300	130,000	ŷ 332,72 1.00
/acant	<u></u>		\$ -	\$ -	\$ -	Ś -	\$ -	\$ -	\$ -	\$ -	\$ -	\$ -	
Marjie Chapman	749.50	-	\$ 674.55		\$ -	Š -	\$ 74.95		\$ -	\$ -	\$ -	\$ -	\$ 749.50
Breanne Nelums	360.45	-	\$ 180.23	-	\$ -	Š -	\$ 36.05	-	\$ 54.07	\$ -	\$ -	\$ -	\$ 360.45
Mike Errante	2,152.72		\$ 1,076.36	-	\$ -	\$ -	\$ 215.27				\$ -	\$ -	\$ 2,152.72
ustine Kokx	9,756.67		\$ 3,803.45	\$ 826.84	\$ -	\$ -	\$ -	\$ 4,630.28	\$ 248.05	\$ -	\$ -	\$ 248.05	\$ 9,756.67
ohn Pinckney	3,361.81		\$ 1,680.91	\$ 336.18	\$ -	\$ -	\$ 336.18	\$ 504.27	\$ 504.27	\$ -	\$ -	\$ -	\$ 3,361.81
	Total		\$ 7.415.49		\$ -	\$ -	\$ 662.45	\$ 5.511.53	\$ 1.129.30	\$ -	\$ -	\$ 248.05	\$ 16,381.15
	Total Sal & Be	ens	\$ 17,208.26	\$ 3,105.78	\$ -	\$ 903.71	\$ 1,797.82	\$ 17,939.85	\$ 3,421.06	\$ -	\$ -		\$ 32,012.80
	Enter ADR Totals				·	•				·	•	•	
6024 PERS Unfunded Liability													\$ -
025 Retiree Health Benefits													\$ -
5121 Internal Charges													\$ -
5123 Tech Refresh													\$ -
5124 External Charges	\$ 22.88		\$ 7.63			\$ 7.63						\$ 7.63	\$ 22.88
129 Internal Copy Charges													\$ -
5152 Workers Comp	\$ 215.17		\$ 71.72			\$ 71.72						\$ 71.72	\$ 215.17
5155 Public Liability	\$ 343.92		\$ 114.64			\$ 114.64						\$ 114.64	\$ 343.92
175 Maintenance Fuel & Lubri	car \$ 110.44								\$ 55.61		\$ 54.83		\$ 110.44
232 Office & Other Equip.													\$ -
263 Advertising													\$ -
6650 Equipment													\$ -
265 Professional Services	\$ 10,292.50		\$ 293.33			\$ 293.33		\$ 7,972.50		\$ 1,440.00		\$ 293.33	\$ 10,292.50
311 General Operating	\$ 8.00		\$ 2.67			\$ 2.67						\$ 2.67	\$ 8.00
315 County Cost Plan													\$ -
331 Travel Expense													\$ -
539 Other Agency Contribution	ns												\$ -
													\$ -
													\$ -
													\$ -
	Total	\$ -	\$ 489.99	\$ -	\$ -	\$ 489.99	\$ -	\$ 7,972.50	\$ 55.61	\$ 1,440.00	\$ 54.83	\$ 489.99	\$ 10,992.91
	Grand Total	\$ 123,873.00	\$ 26,841.53	\$ 3,105.78	\$ -	\$ 10,536.98	\$ 1,797.82	\$ 33,632.35	\$ 3,476.67	\$ 1,440.00	\$ 54.83	\$ 10,313.58	\$ 215,072.55 -
R	emaining Balance		\$ 70,158.47	, , , , , , , , , , , , , , , , , , , ,								,	\$ 441,514.45
	% Complete		28%	21%	0%	13%	18%	59%	14%	3%	0%	7%	
			100.1		200.1 Regional	300.1	310.1	400.1 Local	500.1	510.1 Regional		700.1 Planning,	
			Compliance &		Trans. Impr.	Administer	Coordinate	Project		Transportation		Programming,	
Budget spread by work elemen	ts		Oversight	Work Program	Prog.	Transit	Transit Services	Development	Reg. Plan.	Plan	600.1 PMS/GIS	& Monitoring	
/acant													
Marjie Chapman			0.9				0.1						1
Breanne Nelums			0.5				0.1						1
Mike Errante			0.5				0.1						1
			0.389830508	0.084745763				0.474576273	0.025423729	i I		0.025423729	1
ustine Kokx			0.505050505				0.1						1

	Тс	ital to Date	% To Date
RPA	\$	67,111.17	28.02%
LTF	\$	12,334.80	13.83%
PPM	\$	10,313.58	7%
Total	\$	89,759.55	

COUNTY OF INYO Verbose [Account Directors' Report with Encumbrance] 07/01/2022-09/30/2022 Page 1
WED, OCT 12, 2022, 2:12 PM --req: JKOKX----leg: GL ----loc: PWD------job:3270678 J3208----prog: GL508 <1.73>--report id: GLPDEF01

SORT ORDER: OBJECT within NEW OBJ within BUDUNIT within FUND

FUND	FUND Title BUDUNIT		BUDUNIT T			ount Director	
5440	TRANSPORTATION & PL.			TION & PLANNII		========	=========
OBJECT	OD TECH House Dogg	Data Duimana Daf	Income	The second second second	Account	WORKING Budget	Budget Minus % Of
	OBJECT Trans Desc	-	Expense == =======			_	Acct-To-Date Budget Note
5001	SALARIED EMPLOYEES	07/01/22 Prior	0.00		0.00	170,388.00	
	3 TRANS & PLAN TRS		5,182.45				
		R 07/01/22 100PYACCRUAL07	01 -5,182.45				
	3 TRANS & PLAN TRS		5,339.13				
		R 07/15/22 60PYACCRUAL071					
	3 TRANS & PLAN TRS		5,796.96				
	3 TRANS & PLAN TRS		5,796.96				
	3 TRANS & PLAN TRS		5,796.96				
	3 TRANS & PLAN TRS 3 TRANS & PLAN TRS		5,796.96 5,796.96				
	3 IRANS & PLAN IRS	09/23/22 02190DP	5,790.90				
5001	SALARIED EMPLOYEES	NEW OBJ TOTAL*	31,120.45	* 0.00*	31,120.45*	170,388.00*	139,267.55 * 18.3
5003	OVERTIME	07/01/22 Prior	0.00	0.00	0.00	2,000.00	2,000.00
5003	OVERTIME	NEW OBJ TOTAL*	0.00	* 0.00*	0.00*	2,000.00*	2,000.00 *
5004	STANDBY TIME	07/01/22 Prior	0.00	0.00	0.00		
5004	STANDBY TIME	NEW OBJ TOTAL*	0.00	* 0.00*	0.00*	*	
5005	HOLIDAY OVERTIME	07/01/22 Prior	0.00	0.00	0.00	1,000.00	1,000.00
5005	HOLIDAY OVERTIME	NEW OBJ TOTAL*	0.00	* 0.00*	0.00*	1,000.00*	1,000.00 *
5012	PART TIME EMPLOYEES	07/01/22 Prior	0.00	0.00	0.00		
5012	PART TIME EMPLOYEES	NEW OBJ TOTAL*	0.00	* 0.00*	0.00*	*	
5021	RETIREMENT & SOCIAL	07/01/22 Prior	0.00	0.00	0.00	13,050.00	13,050.00
	2 FICA-Employr SHR	M 07/01/22 02130DP	309.13				
	2 MEDI-Employr SHR		72.29				
		R 07/01/22 100PYACCRUAL07					
	2 FICA-Employr SHR		319.04				
	2 MEDI-Employr SHR		74.61 5 -236.18				
	2 FICA-Employr SHR	R 07/15/22 60PYACCRUAL071	349.15				
	2 MEDI-Employr SHR		81.66				
	2 FICA-Employr SHR		347.85				
	2 MEDI-Employr SHR		81.35				
	2 FICA-Employr SHR		347.85				
	2 MEDI-Employr SHR		81.35				
	2 FICA-Employr SHR		350.98				
	2 MEDI-Employr SHR	M 09/09/22 02180DP	82.08				
	2 FICA-Employr SHR		347.85				
	2 MEDI-Employr SHR	M 09/23/22 02190DP	81.35				

COUNTY OF INYO Verbose [Account Directors' Report with Encumbrance] 07/01/2022-09/30/2022 Page 2 WED, OCT 12, 2022, 2:12 PM --req: JKOKX----leg: GL ----loc: PWD------job:3270678 J3208----prog: GL508 <1.73>--report id: GLPDEF01

SORT ORDER: OBJECT within NEW OBJ within BUDUNIT within FUND

FUND	FUND	Title		BUDUNIT	BUDUNIT T			unt Director			
====== 5440		TATION & PLAI		= ======== r 504605	TRANSPORTA	TION & PLANNIN	IG TRST			% Of	
OBJECT	OBJECT	Trans Desc.	Date	Primary Ref.	Income Expense	Encumbrances	Account to Date	WORKING Budget	Budget Minus Acct-To-Date		Note
				=======================================	_			_		_	
5021	SOCIAL S	ECURITY	NEW OBJ	TOTAL*	2,308.94	* 0.00*	2,308.94*	13,050.00*	10,741.06 *	17.7	
5022	2 PERS 2 PERS 3 PERS 4 PERS 5 PERS 6 PERS 6 PERS 7 PERS 7 PERS 6 PERS 7 PERS	- Employer S - Regular Pa - Special Pa on PERS INYO	07/01/22 07/01/22 07/01/22 07/01/22 07/15/22 07/15/22 07/15/22 07/29/22 07/29/22 07/29/22 07/29/22 08/12/22 08/12/22 08/12/22 08/12/22 08/26/22 08/26/22 08/26/22 09/09/22 09/09/22 09/09/22 09/09/22 09/23/22 09/23/22	02130DP 02130DP 02130DP 02130DP 100PYACCRUAL0701 02140DP 02140DP 02140DP 02150DP 02150DP 02150DP 02150DP 02160DP 02160DP 02160DP 02160DP 02170DP 02170DP 02170DP 02170DP 02170DP 02170DP 02180DP 02180DP 02180DP 02180DP 02190DP 02190DP	0.00 506.52 209.05 8.53 15.23 -739.33 508.75 212.25 8.66 15.46 551.93 225.91 9.22 16.46 551.93 225.91 9.22 16.46 551.93 225.91 9.22 16.46 551.93 225.91 9.22 16.46 551.93		0.00	22,407.00	22,407.00		
5022	PERS RET	IREMENT	NEW OBJ	TOTAL*	4,762.72	* 0.00*	4,762.72*	22,407.00*	17,644.28 *	21.3	
5024		NT-UNFUNDED UNFUNDED LIA			0.00 26,082.00		0.00	26,082.00	26,082.00		
5024	RETIREME	NT-UNFUND LI	NEW OBJ	TOTAL*	26,082.00	* 0.00*	26,082.00*	26,082.00*	0.00 *	100.0	
5025	RETIREE	HEALTH BENEF	07/01/22	Prior	0.00	0.00	0.00	36,552.00	36,552.00		
5025	RETIREE	HEALTH BENEF	NEW OBJ	TOTAL*	0.00	* 0.00*	0.00*	36,552.00*	36,552.00 *		
5031	MEDICAL	INSURANCE	07/01/22	Prior	0.00	0.00	0.00	33,109.00	33,109.00		

SORT ORDER: OBJECT within NEW OBJ within BUDUNIT within FUND

FUND	FUND Title BUDUNIT			BUDUNIT Title			Account Director			
5440		======== TATION & PLAN			TRANSPORTATION & PLANNING TRST					
					Income		Account	WORKING	Budget Minus % Of	
OBJECT	OBJECT	Trans Desc.		Primary Ref.	Expense	Encumbrances		Budget	Acct-To-Date Budget Note	
======						========	========	========		
		H INS CHOICE			2,089.00					
		l Insurance n Insurance			93.00 23.25					
		Insurance	07/01/22		6.26					
		H INS CHOICE			2,045.24					
		l Insurance			93.60					
		n Insurance			23.40					
		Insurance	08/12/22		6.30					
	3 TRANS	& PLAN TRS			50.00					
	2 HEALT	H INS CHOICE	09/09/22	02180DP	2,045.24					
	2 Denta	l Insurance	09/09/22	02180DP	93.60					
	2 Visio	n Insurance	09/09/22	02180DP	23.40					
	2 Life	Insurance	09/09/22	02180DP	6.30					
5031	MEDICAL	INSURANCE	NEW OBJ	TOTAL*	6,598.59	* 0.00*	6,598.59*	33,109.00*	26,510.41 * 19.9	
5032	DISABILI'	TY INSURANCE	07/01/22	Prior	0.00	0.00	0.00	1,855.00	1,855.00	
	2 CTY D	isability IN	07/01/22	02130DP	44.50					
	JE 7/01	PAYROLL ACCR	07/01/22	100PYACCRUAL0701	-44.50					
		isability IN			45.52					
				60PYACCRUAL0715	-27.30					
		isability IN			49.64					
		isability IN			49.42					
		isability IN			49.42					
		isability IN			49.97					
	Z CIYD	isability IN	09/23/22	02190DP	49.42					
5032	DISABILI	TY INSURANCE	NEW OBJ	TOTAL*	266.09	* 0.00*	266.09*	1,855.00*	1,588.91 * 14.3	
5042	SICK LEA	VE BUY OUT	07/01/22	Prior	0.00	0.00	0.00			
5042	SICK LEA	VE BUY OUT	NEW OBJ	TOTAL*	0.00	* 0.00*	0.00*	*		
5043	OTHER BE	NEFITS	07/01/22	Prior	0.00	0.00	0.00			
5043	OTHER BE	NEFITS	NEW OBJ	TOTAL*	0.00	* 0.00*	0.00*	*		
5099	SALARY A	DJUSTMENT	07/01/22	Prior	0.00	0.00	0.00			
5099	SALARY A	DJUSTMENT	NEW OBJ	TOTAL*	0.00	* 0.00*	0.00*	*		
5121	INTERNAL	CHARGES	07/01/22	Prior	0.00	0.00	0.00			
5121	INTERNAL	CHARGES	NEW OBJ	TOTAL*	0.00	* 0.00*	0.00*	*		
5123	TECH REF	RESH EXPENSE	07/01/22	Prior	0.00	0.00	0.00	6,527.00	6,527.00	

COUNTY OF INYO Verbose [Account Directors' Report with Encumbrance] 07/01/2022-09/30/2022 Page 4
WED, OCT 12, 2022, 2:12 PM --req: JKOKX----leg: GL ----loc: PWD------job:3270678 J3208----prog: GL508 <1.73>--report id: GLPDEF01

SORT ORDER: OBJECT within NEW OBJ within BUDUNIT within FUND

FUND	FUND	FUND Title BUDUNIT						count Director			
5440	TRANSPOR	TATION & PLA	NNING TRS	Г 504605	TRANSPORTA Income	TION & PLANNIN	IG TRST Account	WORKING	Budget Minus		Note
OBJECT	OBJECT = ======	Trans Desc.		Primary Ref.	-	Encumbrances		Budget =======	Acct-To-Date	_	
5123	TECH REF	RESH EXPENSE	NEW OBJ	TOTAL*	0.00	* 0.00*	0.00*	6,527.00*	6,527.00 *	:	
5124	JE IS BI	CHARGES LLING 0722 LLING 0822	07/01/22 08/16/22 09/23/22	IS0722A	0.00 6.70 22.88		0.00	48,000.00	48,000.00		
5124	EXTERNAL	CHARGES	NEW OBJ	TOTAL*	29.58	* 0.00*	29.58*	48,000.00*	47,970.42 *	0.1	
5125	FINANCIA	L SYSTEM CHA	07/01/22	Prior	0.00	0.00	0.00				
5125	FINANCIA	L SYSTEM CHA	NEW OBJ	TOTAL*	0.00	* 0.00*	0.00*	*			
5129	INTERNAL	COPY CHARGE	07/01/22	Prior	0.00	0.00	0.00	500.00	500.00		
5129	INTERNAL	COPY CHARGE	NEW OBJ	TOTAL*	0.00	* 0.00*	0.00*	500.00*	500.00 *	•	
5152	JE JUL22 JE AUG22	COMPENSATION WORK COMP WORK COMP WORK COMP	07/31/22 08/31/22	Prior WRKCMP0722 WRKCMP0822 WRKCMP0922	0.00 215.17 215.17 215.17		0.00	2,582.00	2,582.00		
5152	WORKERS	COMPENSATION	NEW OBJ	TOTAL*	645.51	* 0.00*	645.51*	2,582.00*	1,936.49 *	25.0	
5154	UNEMPLOY	MENT INSURAN	07/01/22	Prior	0.00	0.00	0.00				
5154	UNEMPLOY	MENT INSURAN	NEW OBJ	TOTAL*	0.00	* 0.00*	0.00*	*			
5155	JE JUL22 JE AUG22	IABILITY INS PUBLIC LIABI PUBLIC LIABI PUBLIC LIABI	07/31/22 08/31/22	PUBLIAB0722 PUBLIAB0822	0.00 343.92 343.92 343.92		0.00	4,127.00	4,127.00		
5155	PUBLIC L	IABILITY INS	NEW OBJ	TOTAL*	1,031.76	* 0.00*	1,031.76*	4,127.00*	3,095.24 *	25.0	
5175	OH FLYER OH FLYER OH FLYER	S ENERGY L A S ENERGY L A	07/28/22 08/16/22 08/19/22 09/15/22	J. PINCKN429828 J. PINCKN430492 J. PINCKN430682 D. GOCKLE431589	0.00 63.54 92.83 58.60 54.83 55.61		0.00	500.00	500.00		
5175	MAINT-FU	EL & LUBRICA	NEW OBJ	TOTAL*	325.41	* 0.00*	325.41*	500.00*	174.59 *	65.1	
5232	OFFICE &	OTHER EQUIP	07/01/22	Prior	0.00	0.00	0.00	12,000.00	12,000.00		

COUNTY OF INYO Verbose [Account Directors' Report with Encumbrance] 07/01/2022-09/30/2022 Page 5 WED, OCT 12, 2022, 2:12 PM --req: JKOKX----leg: GL ----loc: PWD------job:3270678 J3208----prog: GL508 <1.73>--report id: GLPDEF01

SORT ORDER: OBJECT within NEW OBJ within BUDUNIT within FUND

FUND	FUND Title		BUDUNIT				Account Director			
5440	TRANSPORTATION & PLA		rion & PLANNIN							
OBJECT	OBJECT Trans Desc.		rimary Ref.	_	Encumbrances		Budget	Acct-To-Date		
5232	OFFICE & OTHER EQUI		======== = FOTAL*	0.00		0.00*	12,000.00*			====
5253	ACCOUNTING & AUDITIN	N 07/01/22 Pr	rior	0.00	0.00	0.00				
5253	ACCOUNTING & AUDITIN	N NEW OBJ I	FOTAL*	0.009	0.00*	0.00*	*			
5260	HEALTH - EMPLOYEE PR	H 07/01/22 Pr	rior	0.00	0.00	0.00				
5260	HEALTH - EMPLOYEE PR	H NEW OBJ T	FOTAL*	0.00	0.00*	0.00*	*			
5263	ADVERTISING	07/01/22 Pr	rior	0.00	0.00	0.00	2,200.00	2,200.00		
5263	ADVERTISING	NEW OBJ T	FOTAL*	0.009	0.00*	0.00*	2,200.00*	2,200.00	+	
5265	PROFESSIONAL & SPECTON LSC TRANSPORTAT FOR LSC TRANSPORTAT FOR ENCUMBER 21/22 OH PRICE PAIGE & C (9 08/16/22 C1 9 09/15/22 C1 09/23/22 C2 09/23/22 C2	18028 430584 18028 431653 21087 21087 201189	0.00 7,720.00 7,972.50 880.00	8,865.00	8,865.00	195,650.00	186,785.00	4.5	
	EN PROJ#187180 OH LSC TRANSPORTAT I	09/27/22 C1 9 09/27/22 C1		1,440.00	27,867.50					
5265	PROFESSIONAL SERVICE	E NEW OBJ T	FOTAL*	18,012.50	* 35,852.50*	53,865.00*	195,650.00*	141,785.00	* 27.5	
5291	OFFICE, SPACE & SITE	E 07/01/22 Pr	rior	0.00	0.00	0.00				
5291	SITE & OFFICE RENTS	/ NEW OBJ I	FOTAL*	0.00	0.00*	0.00*	*			
5311	GENERAL OPERATING EX OH CLICKTIME INYO CO OH CLICKTIME INYO CO	08/18/22 J.	. KOKX 430675	0.00 8.00 8.00	0.00	0.00	5,740.00	5,740.00		
5311	GENERAL OPERATING	NEW OBJ T	FOTAL*	16.00	0.00*	16.00*	5,740.00*	5,724.00	0.3	
5315	COUNTY COST PLAN	07/01/22 Pr	rior	0.00	0.00	0.00	19,232.00	19,232.00		
5315	COUNTY COST PLAN	NEW OBJ T	FOTAL*	0.00	0.00*	0.00*	19,232.00*	19,232.00	k	
5331	TRAVEL EXPENSE	07/01/22 Pr	rior	0.00	0.00	0.00	6,324.00	6,324.00		
5331	TRAVEL & MILEAGE RE	I NEW OBJ T	FOTAL*	0.00	0.00*	0.00*	6,324.00*	6,324.00	t	
5333	MOTOR POOL	07/01/22 Pr	rior	0.00	0.00	0.00				
5333	MOTORPOOL	NEW OBJ T	rotal*	0.00	0.00*	0.00*	*			

COUNTY OF INYO Verbose [Account Directors' Report with Encumbrance] 07/01/2022-09/30/2022 Page 6
WED, OCT 12, 2022, 2:12 PM --req: JKOKX----leg: GL ----loc: PWD------job:3270678 J3208----prog: GL508 <1.73>--report id: GLPDEF01

SORT ORDER: OBJECT within NEW OBJ within BUDUNIT within FUND

FUND	FUND	Title		BUDUNIT	BUDUNIT Ti	tle	Acco	unt Director	
5440	TRANSPOR	TATION & PLA	====== NNING TRS	= ======== T 504605	TRANSPORTAT	CION & PLANNIN	:===== IG TRST Account	WORKING	Budget Minus % Of
OBJECT	OBJECT	Trans Desc.	Date	Primary Ref.	Expense	Encumbrances	to Date	Budget	Acct-To-Date Budget Note
5351	UTILITIE	:======= :S	07/01/22		0.00	0.00	0.00	========	=======================================
5351	UTILITIE	S	NEW OBJ	TOTAL*	0.00	0.00*	0.00*	*	
5539	-	ENCY CONTRIB	- , - ,		0.00 123,873.00	0.00	0.00	123,873.00	123,873.00
5539	OTHER AG	ENCY CONTRIB	NEW OBJ	TOTAL*	123,873.00	0.00*	123,873.00*	123,873.00*	0.00 * 100.0
5650	EQUIPMEN	T	07/01/22	Prior	0.00	0.00	0.00	7,500.00	7,500.00
5650	EQUIPMEN	T	NEW OBJ	TOTAL*	0.00*	0.00*	0.00*	7,500.00*	7,500.00 *
5655	VEHICLES	;	07/01/22	Prior	0.00	0.00	0.00		
5655	VEHICLES	;	NEW OBJ	TOTAL*	0.00%	0.00*	0.00*	*	
5850	IN KIND	CONTRIBUTION	07/01/22	Prior	0.00	0.00	0.00		
5850	OPERATIN	IG TRANSFERS	NEW OBJ	TOTAL*	0.00%	0.00*	0.00*	*	
	** TOTAL	EXPENSES **			215,072.55*	35,852.50*	250,925.05*	741,198.00*	490,272.95 * 33.9
	TRANSPOR	TATION & PLA	FUND	EXPENSE TOTAL*	215,072.55	35,852.50*	250,925.05*	741,198.00*	490,272.95 * 33.9

SORT ORDER: OBJECT within NEW OBJ within BUDUNIT within FUND

5021	5012	5012	5005	5005	5004	5004	5003	5003	5001	5001	OBJECT	5440	
RETIREMENT & SOCIAL FICA-Employr SHRM MEDI-Employr SHRM JE 7/01 PAYROLL ACCR FICA-Employr SHRM MEDI-Employr SHRM THE TAYROLL ACCR FICA-Employr SHRM MEDI-Employr SHRM FICA-Employr SHRM MEDI-Employr SHRM MEDI-Employr SHRM FICA-Employr SHRM MEDI-Employr SHRM FICA-Employr SHRM FICA-Employr SHRM MEDI-Employr SHRM FICA-Employr SHRM MEDI-Employr SHRM MEDI-Employr SHRM	PART TIME EMPLOYEES	PART TIME EMPLOYEES	HOLIDAY OVERTIME	HOLIDAY OVERTIME	STANDBY TIME	STANDBY TIME	OVERTIME	OVERTIME	SALARIED EMPLOYEES	SALARIED EMPLOYEES 3 TRANS & PLAN TRS JE 7/01 PAYROLL ACC 3 TRANS & PLAN TRS JE 7/15 PAYROLL ACC 3 TRANS & PLAN TRS JEANS & PLAN TRS 3 TRANS & PLAN TRS	OBJECT Trans Desc.	TRANSPORTATION &	
07/01/22 07/01/22 07/01/22 07/15/22 07/15/22 07/15/22 07/15/22 07/29/22 07/29/22 07/29/22 08/12/22 08/12/22 08/12/22 08/26/22 08/26/22 09/09/23	NEW OBJ	07/01/22	NEW OBJ	07/01/22	NEW OBJ	07/01/22	NEW OBJ	07/01/22	NEW OBJ	07/01/22 07/01/22 07/15/22 07/15/22 07/15/22 07/15/22 07/29/22 08/12/22 08/12/22 08/26/22 09/09/23/22	Date	PLANNING TRST	
Prior 02130DP 02130DP 100PYACCRUAL0701 02140DP 02140DP 60PYACCRUAL0715 02150DP 02150DP 02160DP 02160DP 02160DP 02170DP 02170DP 02180DP 02180DP 02180DP 02180DP 02190DP	TOTAL*	Prior	TOTAL*	Prior	TOTAL*	Prior	TOTAL*	Prior	TOTAL*	rior 2130DP 200PYACCRUAL07 2140DP 0PYACCRUAL071 2150DP 2160DP 2160DP 2170DP 2180DP 2190DP	Primary Ref.	BUDUNIT 504605	
0.00 309.13 72.29 -381.42 319.46 74.61 -236.18 81.66 81.35 81.35 81.35 81.35 81.35 81.35 81.35 81.35	0.00*	0.00	0.00*	0,00	0.00*	0.00	0.00*	0.00	31,120.45*	5,182.45 -5,182.45 -3,2039.13 -3,2039.13 5,796.96 5,796.96 5,796.96	Income Expense Encumb	TRANSPORTATION &	
0.00	0.00*	0.00	0.00*	0.00	0.00*	0.00	0.00*	0.00	0.00*	0.00	Encumbrances	PLANNING	
0.00	0.00*	0.00	0.00*	0.00	0.00*	0.00	0.00*	0.00	31,120.45*		Account to Date	TRST	
13,050.00	*		1,000.00*	1,000.00	*		2,000.00*	2,000.00	170,388.00*	170,388.00	Budget	Account Director	
13,050.00			1,000.00 *	1,000.00			2,000.00 *	2,000.00	139,267.55 *	170,388.00	Acct-To-Date Budget Note		
									18.3		% OI Budget Note)))	

SORT ORDER: OBJECT within NEW OBJ within BUDUNIT within FUND

5031	5025	5025	5024	5024	5022	5022 22	5021	CI	FUND
MEDICAL INSURANCE	RETIREE HEALTH BENEF N	RETIREE HEALTH BENEF C	RETIREMENT-UNFUND LI N	RETIREMENT-UNFUNDED O JE PERS UNFUNDED LIA O	PERS RETIREMENT N	PERS RETIREMENT 2 PERS - Employer S 0 2 PERS - Regular Pa 0 2 PERS - Special Pa 0 2 PERS - Special Pa 0 2 PERS - Special Pa 0 2 PERS - Employer S 0 2 PERS - Regular Pa 0 2 PERS - Employer S 0 2 PERS - Employer S 0 2 PERS - Employer S 0 2 PERS - Regular Pa 0 2 PERS - Special Pa 0 2 PERS - Employer S 0 2 PERS - Employer S 0 2 PERS - Employer S 0 2 PERS - Regular Pa 0 2 PERS - Special Pa 0 2 PERS - Special Pa 0 2 PERS - Special Pa 0 2 PERS - Regular Pa 0 2 PERS - Special Pa 0 2 PERS - Regular Pa 0 3 PERS - Regular Pa 0 4 PERS - Special Pa 0 5 PERS - Regular Pa 0 5 PERS - Regular Pa 0 5 PERS - Regular Pa 0 5 PERS - Special Pa 0 6 PERS - Special Pa 0 6 PERS - Regular Pa 0	SOCIAL SECURITY N	TRANSPORTATION & PLAN OBJECT Trans Desc.	FUND Title
07/01/22	NEW OBJ	07/01/22	NEW OBJ	7/01/22 7/29/22	NEW OBJ	7/01/22 7/01/22 7/01/22 7/101/22 7/115/22 7/129/22 8/12/29/22 8/12/29/22 9/09/22 9/09/22 9/23/22 9/23/22 22 22 22 22 22 22 22 22 22 22 22 22	NEW OBJ	11 (1	
Prior	TOTAL*	Prior	TOTAL*	Prior PULPY72922	TOTAL*	Prior 02130DP 02130DP 02130DP 02130DP 02130DP 02140DP 02140DP 02140DP 02150DP 02150DP 02150DP 02160DP 02160DP 02160DP 02170DP 02170DP 02170DP 02170DP 02180DP 02180DP 02180DP 02180DP 021180DP 021180DP 021180DP 021180DP 021190DP 021190DP	TOTAL*	504605 Primary Ref.	BUDUNIT
0.00	0.00*	0.00	26,082.00*	0.00 26,082.00	4,762.72*	0.00 506.52 209.05 8.83 15.23 15.23 212.25 8.66 15.46 551.93 225.91 9.22 16.46 551.93 225.91 9.22 16.46 551.93 225.91 9.22 16.46 551.93 225.91 9.22 16.46 551.93 225.91 9.22 16.46 551.93	2,308.94*	TRANSPORTATION & PLANN Income Expense Encumbrance	BUDUNIT Title
0.00	0.00*	0.00	0.00*	0.00	0.00*	0.00	0.00*	ING	
0.00	0.00*	0.00	26,082.00*	0.00	4,762.72*	0.00	2,308.94*	TRST Account to Date	Accou
33,109.00	36,552.00*	36,552.00	26,082.00*	26,082.00	22,407,00*	22,407.00	13,050.00*	WORKING Budget	Account Director
33,109.00	36,552.00 *	36,552.00	0.00 * 100.0	26,082.00	17,644.28 * 21.3	22,407.00	10,741.06 * 17.7	Budget Minus % Of Acct-To-Date Budget Note	

COUNTY OF INYO Verbose [Account Directors' Report with Encumbrance] 07/01/2022-09/30/2022 Page 3 WED, OCT 12, 2022, 2:12 PM --req: JKOKX----leg: GL ----loc: PWD-----job:3270678 J3208----prog: GL508 <1.73>--report id: GLPDEF01

SORT ORDER: OBJECT within NEW OBJ within BUDUNIT within FUND

UND	l	0000000000000	5031 MEI	5032 DIS. 2 1 JE 2 JE 2 2 2 2 2 2 2 2 2 2 2 2 2 2 2 2 2 2 2	5032 DI	5042 SI	5042 SI	5043 OT	5043 OT	5099 SA	5099 SA	5121 IN		121
Title	PORTATION & P	HEALTH INS CHOICE Dental Insurance Vision Insurance Life Insurance HEALTH INS CHOICE Dental Insurance Vision Insurance Life Insurance FRANS & PLAN TRS HEALTH INS CHOICE Dental Insurance Vision Insurance Vision Insurance Vision Insurance	DICAL INSURANCE	SABILITY INSURANCE CTY Disability IN 7/01 PAYROLL ACCR CTY Disability IN 7/15 PAYROLL ACCR CTY Disability IN CTY DISABIL	SABILITY INSURANCE	ICK LEAVE BUY OUT	ICK LEAVE BUY OUT	THER BENEFITS	OTHER BENEFITS	ALARY ADJUSTMENT	ALARY ADJUSTMENT	INTERNAL CHARGES	INTERNAL CHARGES	
111	NG TRST	07/01/22 07/01/22 07/01/22 07/01/22 07/01/22 08/12/22 08/12/22 08/12/22 08/12/22 09/09/22 09/09/22 09/09/22 09/09/22	NEW OBJ	07/01/22 07/01/22 07/01/22 07/15/22 07/15/22 07/29/22 07/29/22 08/12/22 08/26/22 09/09/23/22	NEW OBJ	07/01/22	NEW OBJ	07/01/22	NEW OBJ	07/01/22	NEW OBJ	07/01/22		NEW OBJ
BUDUNIT	504605 Primary Ref.	02130DP 02130DP 02130DP 02130DP 02160DP 02160DP 02160DP 02160DP 02180DP 02180DP 02180DP 02180DP 02180DP 02180DP	TOTAL*	Prior 02130DP 100PYACCRUAL0701 02140DP 60PYACCRUAL0715 02150DP 02160DP 02170DP 02180DP 02180DP 02190DP	TOTAL*	Prior	TOTAL*	Prior	TOTAL*	Prior	TOTAL*	Prior	1	TOTAL*
II	RTATIO e En	2,089.00 93.00 23.25 23.25 93.25 93.26 2,045.24 6.30 2,045.24 93.60 2,045.24 6.30	6,598.59*	- 44.50 - 44.50 - 27.30 - 29.42 - 49.42 - 49.42 - 49.42	266.09*	0.00	0.00*	0.00	0.00*	0.00	0.00*	0.00	0 00*	0
	ı s		0.00*	0.00	0.00*	0.00	0.00*	0.00	0.00*	0.00	0.00*	0.00	0.00*	
	TRST Account to Date		6,598.59*	0.00	266.09*	0.00	0.00*	0.00	0.00*	0.00	0.00*	0.00	>	· · · · ·
Account Director			33,109.00*	1,855.00	1,855.00*		*		*		*		*	
			26,510.41 *	1,855.00	1,588.91 *									
			19.9		14.3									

COUNTY OF INYO Verbose [Account Directors' Report with Encumbrance] 07/01/2022-09/30/2022 Page 4 WED, OCT 12, 2022, 2:12 PM --req: JKOKX-----leg: GL ----loc: PWD------job:3270678 J3208----prog: GL508 <1.73>--report id: GLPDEF01

SORT ORDER: OBJECT within NEW OBJ within BUDUNIT within FUND SELECT BUDGET UNIT: 504605; OBJECT: 5001-5999
BUDGET: WORKING; OBJECT and Budgets shown

BODGET.	MORNING; ODGECT WING DO	prodecs strown	WII						
FUND	UND		BUDUNIT	Titl	Ф	II.	Account Director		
5440	TRANSPORTATION & PLAN	PLANNING TRST	504605	TRANSPORTATION	N & PLANNING	TRST	WORKING		D
OBJECT	OBJECT Trans Desc.	Date	Primary Ref.	Expense Enc	ncumbrances	to Date	Budget	Acct-To-Date Bu	Budget Note
5123	TECH REFRESH EXPENSE	NEW OBJ	TOTAL*	0.00*	0.00*	0.00*	6,527.00*	6,527.00 *	
5124	EXTERNAL CHARGES JE IS BILLING 0722 JE IS BILLING 0822	07/01/22 08/16/22 09/23/22	Prior IS0722A IS0822A	0.00 6.70 22.88	0.00	0.00	48,000.00	48,000.00	
5124	EXTERNAL CHARGES	NEW OBJ	TOTAL*	29.58*	0.00*	29.58*	48,000.00*	47,970.42 *	0.1
5125	FINANCIAL SYSTEM CHA	07/01/22	Prior	0.00	0.00	0.00			
5125	FINANCIAL SYSTEM CHA	NEW OBJ	TOTAL*	0.00*	0.00*	0.00*	*		
5129	INTERNAL COPY CHARGE	07/01/22	Prior	0.00	0.00	0.00	500.00	500.00	
5129	INTERNAL COPY CHARGE	NEW OBJ	TOTAL*	0.00*	0.00*	0.00*	500.00*	500.00 *	
5152	WORKERS COMPENSATION JE JUL22 WORK COMP JE AUG22 WORK COMP JE SEP22 WORK COMP	07/01/22 07/31/22 08/31/22 08/30/22	Prior WRKCMP0722 WRKCMP0822 WRKCMP0922	0.00 215.17 215.17 215.17	0.00	0.00	2,582.00	2,582.00	
5152	WORKERS COMPENSATION	NEW OBJ	TOTAL*	645.51*	0.00*	645.51*	2,582.00*	1,936.49 *	25.0
5154	UNEMPLOYMENT INSURAN	07/01/22	Prior	0.00	0.00	0.00			
5154	UNEMPLOYMENT INSURAN	NEW OBJ	TOTAL*	0.00*	0.00*	0.00*	*		
5155	PUBLIC LIABILITY INS JE JUL22PUBLIC LIABI JE AUG22PUBLIC LIABI JE SEP22PUBLIC LIABI	07/01/22 07/31/22 08/31/22 08/31/22 09/30/22	Prior PUBLIAB0722 PUBLIAB0822 PUBLIAB0922	343.92 343.92 343.92	0.00	0.00	4,127.00	4,127.00	
5155	PUBLIC LIABILITY INS	NEW OBJ	TOTAL*	1,031.76*	0.00*	1,031.76*	4,127.00*	3,095.24 *	25.0
5175	MAINTENANCE - FUEL & OH FLYERS ENERGY L A OH KOKX, AMY JUSTI F	07/01/22 07/28/22 07/28/22 08/16/22 08/19/22 08/19/22 09/15/22 09/15/22	Prior J. PINCKN429828 J. PINCKN430492 J. PINCKN430682 D. GOCKLE431589 431813	0.00 63.54 92.83 58.60 54.83	0.00	0.00	500.00	500.00	
5175	MAINT-FUEL & LUBRICA	NEW OBJ	TOTAL*	325.41*	0.00*	325.41*	500.00*	174.59 *	65.1
5232	OFFICE & OTHER EQUIP	07/01/22	Prior	0.00	0.00	0.00	12,000.00	12,000.00	

COUNTY OF INYO Verbose [Account Directors' Report with Encumbrance] 07/01/2022-09/30/2022 Page 5 WED, OCT 12, 2022, 2:12 PM --req: JKOKX----leg: GL ----loc: PWD------job:3270678 J3208----prog: GL508 <1.73>--report id: GLPDEF01

SORT ORDER: OBJECT within NEW OBJ within BUDUNIT within FUND

PODGET.	MONNEMA, OBORCE and Da	punders sinwii	TIM							
FUND	FUND Title		BUDUNIT		BUDUNIT Titl	(1e	Acco	Account Director	11 11 12 13 13 14 14 14 14 14 14 14 14 14 14 14 14 14	
5440	& PLA		σį			ON & PLANNING	TRST	WORKING	Budget Minus	o//o Th
OBJECT	OBJECT Trans Desc.	Date	Primary Re	e H	Ф	Encumbrances	to Date	l		Budget Note
5232	OFFICE & OTHER EQUIP	NEW OBJ	TOTAL*		0.00*	0.00*	0			
5253	ACCOUNTING & AUDITIN	07/01/22	Prior		0.00	0.00	0.00			
5253	ACCOUNTING & AUDITIN	NEW OBJ	TOTAL*		0.00*	0.00*	0.00*	*		
5260	HEALTH - EMPLOYEE PH	07/01/22	Prior		0.00	0.00	0.00			
5260	HEALTH - EMPLOYEE PH	NEW OBJ	TOTAL*		0.00*	0.00*	0.00*	*		
5263	ADVERTISING	07/01/22	Prior		0.00	0.00	0.00	2,200.00	2,200.00	
5263	ADVERTISING	NEW OBJ	TOTAL*		0.00*	0.00*	0.00*	2,200.00*	2,200.00 *	
5265	H P	07/01/22 08/16/22 09/15/22	Prior C18028 C18028	430584 431653	0.00 7,720.00 7,972.50	8,865.00	8,865.00	195,650.00	186,785.00	4.5
	PRICE PAIGE & C C PROJ#187180 LSC TRANSPORTAT P	09/23/22 09/27/22 09/27/22	C21087 C18028 C18028	201189 432015	880.00 1,440.00	67.5				
5265	PROFESSIONAL SERVICE	NEW OBJ	TOTAL*		18,012.50*	35,852.50*	53,865.00*	195,650.00*	141,785.00 *	27.5
5291	OFFICE, SPACE & SITE	07/01/22	Prior		0.00	0.00	0.00			
5291	SITE & OFFICE RENTS/	NEW OBJ	TOTAL*		0.00*	0.00*	0.00*	*		
5311	GENERAL OPERATING EX OH CLICKTIME INYO CO OH CLICKTIME INYO CO	07/01/22 08/18/22 09/21/22	Prior J. KOKX J. KOKX	430675 431785	8.00	0.00	0.00	5,740.00	5,740.00	
5311	GENERAL OPERATING	NEW OBJ	TOTAL*		16.00*	0.00*	16.00*	5,740:00*	5,724.00 *	0.3
5315	COUNTY COST PLAN	07/01/22	Prior		0.00	0.00	0.00	19,232.00	19,232.00	
5315	COUNTY COST PLAN	NEW OBJ	TOTAL*		0.00*	0.00*	0.00*	19,232.00*	19,232.00 *	
5331	TRAVEL EXPENSE	07/01/22	Prior		0.00	0.00	0.00	6,324:00	6,324.00	
5331	TRAVEL & MILEAGE REI	NEW OBJ	TOTAL*		0.00*	0.00*	0.00*	6,324,00*	6,324.00 *	
5333	MOTOR POOL	07/01/22	Prior		0.00	0.00	0.00			
5333	MOTORPOOL	NEW OBJ	TOTAL*		0.00*	0.00*	0.00*	*		

COUNTY OF INYO Verbose [Account Directors' Report with Encumbrance] 07/01/2022-09/30/2022 Page 6 WED, OCT 12, 2022, 2:12 PM --req: JKOKX----leg: GL ----loc: PWD------job:3270678 J3208----prog: GL508 <1.73>--report id: GLPDEF01

SORT ORDER: OBJECT within NEW OBJ within BUDUNIT within FUND

OPERATING TRANSFERS NEW OBJ		5850 IN KIND CONTRIBUTION 07/01/22 Prior 0.00 0.00	5655 VEHICLES NEW OBJ TOTAL* 0.00* 0.00*	5655 VEHICLES 07/01/22 Prior 0.00 0.00	5650 EQUIPMENT NEW OBJ TOTAL* 0.00* 0.00*	5650 EQUIPMENT 07/01/22 Prior 0.00 0.00	5539 OTHER AGENCY CONTRIB NEW OBJ TOTAL* 123,873.00* 0.00* 123	5539 OTHER AGENCY CONTRIB 07/01/22 Prior 0.00 0.00 JE AR132812:RSTP FUN 08/24/22 JE42477 123,873.00	5351 UTILITIES NEW OBJ TOTAL* 0.00* 0.00*	0.00	OBJECT Trans Desc. Date Primary Ref. Expense Encumbrances	TRANSPORTATION & PLANNING TRST 504605 TRANSPORTATION & 1	FUND FUND Title BUDUNIT BUDUNIT Title	
Prior TOTAL* Prior TOTAL* Prior TOTAL*	Prior TOTAL* Prior TOTAL*	Prior TOTAL* Prior TOTAL*	Prior TOTAL* Prior	Prior TOTAL*	Prior		TOTAL*	Prior JE42477	TOTAL*		f.		BUDUNIT	
0.000 *	0.000 *	0.00*	0.000*	0.00*	0.00)	123,873.00*	0.00 123,873.00	0.00*			TRANSPORTATIO	BUDUNIT Titl	
0.00	0.00	0.00	0.00	0.00*	0.00		0.00*	0.00	0.00*			-	1	
0.00*	0.00*	0.00*	0.00*	0.00*	0.00	>	123,873.00*	0.00	0.00*		Account to Date			
7,500.00	7,500.00*	7,500.00*	7,500.00*	7,500.00*	7000.00	7_500.00	123,873.00*	123,873.00	*		WORKING Budget		Account Director	
7,500.00 *	7,500.00 *	7,500.00 *	7,500.00 *	7,500.00 *	0000	7.500.00	0.00 * 100.0	123,873.00			Budget Minus % Of Acct-To-Date Budget Note			
							100.0				% Of Budget Note			



Information Services - Invoice

Date

Invoice #

07/31/2022 5046052207

Bill To

Transportation LTC Budget Unit 504605

Billing Cycle

July 31, 2022

Item	Description	Qty	Unit Cost	Item Detail	Amount
MLD MPS	Mitel Telephones - Long Distance Mitel Telephones - Phone System	1 1	0.80 5.03	JULY 2022 LONG DISTANCE MPS July 2022 Phone System	0.80 5.03
				Sub-Total:	5.83
NH	Processing Fee	1	15.00%		0.87

Approved By:	
30.384	

Date:

Total

\$6.70



County of Inyo

Information Services - Invoice

Date 08/31/2022

Invoice # 5046052208

Bill To

Transportation LTC Budget Unit 504605

Billing Cycle

August 31, 2022

Item	Description	Qty	Unit Cost	Item Detail	Amount
MLD MPS	Mitel Telephones - Long Distance Mitel Telephones - Phone System	1 1	1.83 5.12	AUGUST LONG DISTANCE AUGUST MITEL PHONE SYSTEM	1.83 5.12
				Sub-Total:	6.95
OVH SJW	Processing Fee IS Support (Hrs.) - JWestervelt	1 0.25	15.00% 63.73		-1:04 15.93

Approved By				***************************************
-------------	--	--	--	---

Total

\$28.92

22-88

Date:____

							4
MAINTENANCE - FUEL & LUB	TRANSPORTATION & DIANNIN	034600-5175 ROAD MAINTENANCE - FUEL & LUB		011100-5175 MAINTENANCE-BUILDING & G MAINTENANCE - FUEL & LUB	Description	BUDGET UNIT BUDUNIT Description OBJECT Description	NYO , 2022,
ACCT# 78624 Net Amount:		CFS3074009	ACCT# 78624 Net Amount:	CFS3074009 J. SCHULER	ription	Invoice Number Secondary Ref Encb PO# / Pmt	PROOF 6 PMreq: SFAIRCLO
0.00 0.00 0.00 63.54	15,448.12	15,625.68 1 15,448.12 0.00	0.00	15,625.68 1 114.02 0.00	Chrg	Invoice Amt Units Distribution Amt Tax Discount Amt Tax2	PROOF [Open AP Batch Proof] Set ID: SF22726G SFAIRCLOleg: GLloc: PWDjob:3217009 J2969prog: 0H456-44
0.00 07/15/2022 0.00 0.00 0.00 UA	0.00 UA LOS ANG SF22726G 07/15/2022 VEND	SF22726G 07/15/2022 VEND 0.00 07/15/2022 V003 0.00 FLYE	0.00 0.00 UA	SF22726G 07/15/2022 0.00 07/15/2022 0.00		Set ID Inv Date Tax Amt Due Date Tax2 Amt BCV Date	Proof] job:3217009 J2969-
ENERGY LLC 984517 ELES, CA 90088-4517	PO BOX 884517 LOS ANGELES, CA 90088-4517 VEND	264 RS ENERGY LLC	PO BOX 884517 LOS ANGELES, CA 90088-4517	VEND VEND VEND VEND VEND VEND VEND VEND		Division Code Pay Terms Vendor ID / PEDB Cd / Addr Cd	
(2)	0A NB SFAI 2 .0000 DS	A5 0000 DS 01	ı NB	= ===== .0000 5	PType Sec Sc/Tf Prep R1/2 Cktp	PTerm Misc	Page 1

White Sall

Set ID:

SF22726G

System Computed Total:

15,625.68

User Computed Total:
Distribution Total:

TOTALS MATCH

Net Total:

15,625.68 15,625.68 15,625.68

	De ====================================	BUDGET UNIT BUDUNIT D OBJECT D	COUNTY OF INYO
	Description ====================================	NIT Description Description	F INYO 26, 2022, 3
	Product ID Item DescriptionItem Description Duty System Computed Total: 15,625.68		COUNTY OF INYO PROOF PROOF [Open AP Batch Proof] Set ID: SF22726G Page 2 TUE, JUL 26, 2022, 3:36 PMreq: SFAIRCLOleg: GLloc: PWDjob:3217009 J2969prog: OH450 <4.13>report id: OHBPROOF
	c Amt Chrg ption Duty ===== ===============================	Invoice Amt Units tribution Amt Tax Discount Amt Tax2	[Open AP Batch Proof]
Distribution Total:	Charge Amt Disc Date Duty Amt Ck ID-No Ser Computed Total:	Set ID Inv Date Tax Amt Due Date Tax2 Amt Rcv Date	h Proof] job:3217009 J2969-
15,625.68	Vendor Address Line(s) Vendor City, State, Zip	Division Code Pay Terms PTerm Stat Vendor ID / PEDB Cd / Addr Cd Misc Post Vendor Name PType Sec	Set ID: SF22726G prog: OH450 <4.13>r
	Zip Sc/Tf Prep R1/2 Cktp	ns PTerm Stat 1dr Cd Misc Post PType Sec	Page 2 eport id: OHBPROOF

15,625.68

GRAND NET TOTAL:

Flyers Energy 2360 Lindbergh Street Auburn, CA 95602

(800)899-2376

Original

Remit to:

Flyers Energy, LLC

PO Box 884517

LOS ANGELES, CA 90088-4517

(800)995-0401

V003264

Inyo County - Public Works

P.O. Box Q

Independence, CA 93526

034600-975 \$ 15,488.12 Account: 78624 Invoice No: CFS-3074009

0/1100-5175 = \$\frac{114.02}{\text{Invoice Date: 07/15/2022}} \\
504605 - 5/75 = \$\frac{16}{354} \text{ (Closing Date: 07/15/2022} \\
\text{Invoice Amount: 15,625.68}

Date/Tin	ne	Card	Site	Product	Veh	Manual	Odometer	MPG	Units	Unit Price	Amount
XXXXXX	(XXXU	0029 - HERBERT DYEF	P								
		XXXXXXXXXXO0 Big F		Diesel #2	000000		801,002	999.99	51.47	6.57412	338.37
		XXXXXXXXXXXX Index	·	Regular	000000	*/	801,002	0.05	18.50	5.85189	108.26
		XXXXXXXXXX00 Big F	•	Diesel #2	000000	90	926,803	999.99	42.26	6.87293	290.45
		XXXXXXXXXX00 Big F		Diesel #2	000000	#: ~	926,803	0.00	25.30	6.87312	173.89
		XXXXXXXXXX00 Big F	·	Diesel #2	000000	M.	926,803	0.00	42.26	6.87293	290.45
	•	XXXXXXXXXX00 Big F		Diesel #2	000000	25	926,803	0.00	24.68	6.87358	169.64
		XXXXXXXXXX00 Big F		Diesel #2	000000		926,803	0.00	63.38	6.87425	435.69
		XXXXXXXXXX00 Big P		Diesel #2	000000		926,803	0.00	70.43	6.87363	484.11
		032 - DONALD GOCK		0.0001.112	000000	*:	020,000	0.00	70.10	0.07 000	707.11
		XXXXXXXXXX00 Big P		Regular	000000	20	995,503	0.00	9,70	6.55876	63.62
		059 - SHANNON PLAT	•	regular	000000	¥00	990,000	0.00	5,70	0.33070	05.02
		XXXXXXXXXX00 Big P		Regular	000000		942,003	0.00	17.66	6.56285	115.90
		XXXXXXXXXXXX OO big if	· · · · · · · · · · · · · · · · · · ·	Regular	000000	*8	942,003	0.00	17.00	5.80209	111.11
		XXXXXXXXXXXX Big P	· ·	Regular	000000		942,003	0.00	26.87	6.56197	176.32
		062 - DOMINIC ANDR	•	regulai	000000	A17	342,000	0.00	20.07	0.50157	170.02
		XXXXXXXXXX00 Lone		Regular	000000		7,495	0.00	17.64	6.26247	110.47
		XXXXXXXXXXXXXXXXXXXXXXXXXXXXXXXXXXXXXX		Regular	000000	40	7,495 7,495	0.00	27.32	6.56223	179.28
		XXXXXXXXXXX00 Lone		Regular	000000	10	7,495 7,495	0.00	15.75	6.26413	98.66
		XXXXXXXXXX00 Indep		Regular	000000		7,495 7,495	0.00	28.73	6.02123	172.99
		064 - DENVER BROW		rtogalai	000000	1.6	7,400	0.00	20.70	0.02120	172.00
		XXXXXXXXXX00 Big P		Regular	000000		995,303	999,99	18.94	6.56230	124.29
		068 - BRANDON NELS	·	Negulai	000000	(16)	990,303	999.99	10.94	0.30230	124.29
				D:+140	000000		1.050.100	000 00	40.00	0.07000	000.45
		XXXXXXXXXX00 Big P		Diesel #2	000000	((9))	1,052,102	999.99	42.26	6.87293	290.45
		XXXXXXXXX00 Big P XXXXXXXXXX00 Big P		Diesel #2	000000	5(40)	1,052,102	0.00	23.16	6.87263	159.17
		XXXXXXXXXXX Big P		Regular Diesel #2	000000	080	1,052,103	0.03	28.59	6.56208	187.61
		XXXXXXXXXX00 Big Pi		Diesel #2	000000		1,052,103	0.00 0.00	42.26 37.65	6.87293 6.87410	290.45 258.81
		XXXXXXXXXXXXXXXXXXXXXXXXXXXXXXXXXXXXXX		Regular	000000	(1)	1,052,103 1,052,103	0.00	30.61	6.56191	200.86
		069 - SCOTT DIMOCK		Negulai	000000	3	1,002,100	0.00	30.01	0.50191	200.60
		XXXXXXXXXX00 Lone		Dianal #0	000000		005.000	000.00	50.70	0.07007	000 54
				Diesel #2	000000	9	995,202	999.99	50.73	6.67337	338.54
		XXXXXXXXXX00 Lone XXXXXXXXXXXX		Regular Diesel #2	000000		925,503	999.99	14.48	6.26381	90.70
		080 - GILBERT CONDI		Diesei #2	000000	74	925,502	999.99	14.71	6.67641	98.21
				D I .	000000				40.40		
		XXXXXXXXXX00 Indep		Regular	000000	1 <u>*</u>	8,227	0.00	19.43	5.85126	113.69
		XXXXXXXXXX00 Indep	·	Regular	000000	(%	8,227	0.00	19.98	5.85185	116.92
		XXXXXXXXXX00 Indep 082 - LUIS HUERTA	endence, CA 93526	Regular	000000)	8,227	0.00	22.39	5.80125	129.89
				Desert	000000		407 740	0.00		- 0	4.4.6-
		XXXXXXXXXX00 Indep		Regular	000000	9	107,713	0.00	24.14	5.85294	141.29
11100122	o.20p	XXXXXXXXXX00 Lone	rine, CA - 93545	Diesel #2	000000	89	107,712	999.99	50.73	6.67337	338.54

Inyo County - Public Works Account: 78624 Original Page: 2

Date/Tim	ie	Card Site	Product	Veh	Manual	Odomete	er MPG	Units	Unit Price	Amount
		XXXXXXXXX00 Lone Pine, CA - 93545	Diesel #2	000000	N.	107,712	0.00	28.46	6.67428	189.95
		XXXXXXXXX00 Olancha, CA - 93549	Regular	000000		107,713	0.04	23.54	6,66270	156.84
		XXXXXXXXX00 Lone Pine, CA - 93545	Regular	000000	9.	107,713	0.00	22.13	6.26299	138.60
		XXXXXXXXX00 Trona, CA 93562	Regular	000000	i i	107,713	0.00	18.47	5.86248	108.28
07/12/22	2:16p	XXXXXXXXX00 Lone Pine, CA - 93545	Regular	000000	×	107,713	0.00	13.47	6.02227	81.12
XXXXXX	XXX00	083 - KYLER HANSON								
07/11/22	10:28a	XXXXXXXXX00 Lone Pine, CA - 93545	Diesel #2	000000	2	710,003	999.99	16.87	6.67338	112.58
07/12/22	3:53p	XXXXXXXXX00 independence, CA 935	26 Diesel #2	000000	(7) (2)	730,403	347.12	58.77	6.45329	379.26
		XXXXXXXXX00 Lone Pine, CA - 93545	Regular	000000	Ø #	107,713	999.99	21,73	6.02301	130.88
		XXXXXXXXX00 Lone Pine, CA - 93545	Diesel #2	000000		913,903	999.99	40.18	6.67422	268.17
		085 - GUILLERMO LUQUE			147	,			0.0.	200,11
07/07/22	3:42p	XXXXXXXXX00 Lone Pine, CA - 93545	Diesel #2	000000		911,603	999.99	12.82	6.67629	85.59
		XXXXXXXXX00 Lone Pine, CA - 93545	Diesel #2	000000		700,303	999.99	12.42	6.67311	
		XXXXXXXXX00 Lone Pine, CA - 93545	Diesel #2	000000	y	700,303				82.88
		087 - LOREN KANE	Diesei #2	000000	×	700,303	0.00	10.14	6.67751	67.71
			0							
		XXXXXXXXX00 Big Pine, CA 93513	Regular	000000	X :	995,603	0.00	13.95	6.56272	91.55
		XXXXXXXXX00 Big Pine, CA 93513	Diesel #2	000000	. €0	893,803	999.99	22.52	6.87389	154.80
		XXXXXXXXX00 Big Pine, CA 93513	Diesel #2	000000	9	893,803	0.00	42.26	6.87293	290.45
		XXXXXXXXX00 Big Pine, CA 93513	Diesel #2	000000	•	8,938	999.99	26.82	6.87397	184.36
		XXXXXXXXX00 Big Pine, CA 93513	Diesel #2	000000	8	893,803	999.99	42.26	6.87293	290.45
		XXXXXXXXX00 Big Pine, CA 93513	Diesel #2	000000	¥1	893,803	0.00	26,71	6.87346	183.59
		XXXXXXXXX00 Big Pine, CA 93513	Regular	000000	¥0	820,503	999.99	25.55	6.56282	167.68
		XXXXXXXXX00 Big Pine, CA 93513	Diesel #2	000000	•0)	730,403	999.99	42.26	6.87293	290.45
		XXXXXXXXX00 Big Pine, CA 93513	Diesel #2	000000	0.	730,403	0.00	12.10	6.87355	83,17
		XXXXXXXXX00 Big Pine, CA 93513	Diesel #2	000000	ĝ.	672,103	999.99	20.78	6.87295	142.82
		XXXXXXXXX00 Big Pine, CA 93513	Diesel #2	000000	6	741,103	999.99	39.13	6.87427	268.99
		XXXXXXXXX00 Big Pine, CA 93513	Diesel #2	000000	19P	7,304	999.99	36.74	6.87507	252.59
		90 - DAYNEL DONDERO								
07/07/22 8	8:52a	XXXXXXXX00 Bishop, CA 93514	Regular	000000	040	995,403	0.00	10.18	5.75442	58.58
XXXXXXX	XX000	91 - JOHN KINNEY								
07/05/22 1	0:12a	XXXXXXXXX00 Independence, CA 9352	6 Diesel #2	000000	6.7	393,880	999.99	27.78	6.77610	188.24
		XXXXXXXXX00 Big Pine, CA 93513	Regular	000000	M.	394,020	9.76	14:35	6.36376	91.32
		XXXXXXXXX00 Big Pine, CA 93513	Diesel #2	000000		394,096	4.65	16.34	6.57589	107.45
		XXXXXXXXX00 Big Pine, CA 93513	Regular	000000		113	999,99	14.16	6.56144	92.91
		XXXXXXXXX00 Big Pine, CA 93513	Diesel #2	000000		394,399	999.99	23.08	6.87305	158.63
		XXXXXXXXX00 Big Pine, CA 93513	Regular	000000	•	169,751	999.99	28.84	5.96255	171.96
		XXXXXXXXX00 Big Pine, CA 93513	Regular	000000		169,939	10.22	18.39	6.56335	120.70
		92 - CLAUDE FELTON	rtogulai	000000		100,000	10.22	10.59	0.50555	120,70
		XXXXXXXX00 Lone Pine, CA - 93545	Diocal #2	000000		040.000	000.00	40.07	0.07.400	
		XXXXXXXXX00 Lone Fine, CA - 93549 XXXXXXXXX00 Independence, CA 9352	Diesel #2	000000		913,903	999.99	10.87	6.67433	72.55
		(XXXXXXXX00 lindependence, CA 93526		000000	•	913,903	0.00	33.84	6.51300	220.40
		(XXXXXXXXXXXXXXXXXXXXXXXXXXXXXXXXXXXXX	Diesel #2	000000	*	911,602	999.99	50.73	6.67337	338.54
		(XXXXXXXX00 Lone Pine, CA - 93545	Diesel #2	000000	•	911,602	0.00	36.49	6.67388	243.53
		(XXXXXXXX00 Lone Pine, CA - 93545	Diesel #2	000000		911,603	0.07	13.79	6.67658	92.07
			Diesel #2	000000		710,003	999.99	9.01	6.68036	60.19
		(XXXXXXXX00 Lone Pine, CA - 93545	Regular	000000	e	803,403	999.99	24.84	6.26288	155.57
// 14/22 L	vyooo	XXXXXXXXX00 Lone Pine, CA - 93545	Diesel #2	000000		710,003	999.99	31.76	6.67506	212.00
~^^^	XXUUUS	9-JOHNPINCKNEY 504405-		-						
7/13/22 8:	:01a X	XXXXXXXXX00 Lone Pine, CA - 93545	Regular	000000		9,855	29.57	10,55	6.02275	63.54
(XXXXXX	XX0010	1 - COLTON KINZY								
		XXXXXXXX00 Bishop, CA 93514 6 - JOHNNY SHOSHONE	Regular	000000		995,303	999.99	16.93	6.24217	105.68
		XXXXXXXX00 Bishop, CA 93514	Dromi	000000		404 500	000.00	00.00		
		XXXXXXXX00 Bishop, CA 93514	Premium	000000			999.99	22.29	6.58950	146.88
			Regular	000000	•6	174,563	999.99	20.37	5.75110	117.15
		7 - CHRISTOPHER AUKEE								
		XXXXXXXX00 Bishop, CA 93514	Regular	000000	ii.	321,000	999.99	13.58	5.75037	78.09
		XXXXXXXX00 Bishop, CA 93514	Regular	000000	0	317,416	999.99	8.49	5.75029	48.82
	uyn X	XXXXXXXX00 Lone Pine, CA - 93545	Regular	000000		317,639	16.64	13.40	6.02239	80.70

Inyo County - Public Works Account: 78624 Original Page: 3

Date/Time	Card	Site	Product	Veh	Manual	Odomete	er MPG	Units	Unit Price	Amount
XXXXXXXXX00	108 - MICHAE	L SHELL								
07/07/22 6:27a	XXXXXXXX	(00 Independence, CA 93526	Regular	000000	·	316,996	999.99	16.06	6.36488	102.22
07/07/22 4:32p	XXXXXXXX	(00 Lone Pine, CA - 93545	Regular	000000		452,000	999.99	18.08	6.26106	113.20
XXXXXXXXXX00	109 - JACOB	WALDT	Ū							
07/05/22 9:00a	XXXXXXXX	(00 Lone Pine, CA - 93545	Regular	000000	9 0	995,203	999.99	17.91	6.26298	112.17
07/14/22 6:51a	XXXXXXXX	(00 Lone Pine, CA - 93545	Regular	000000	*	803,403	999.99	25.93	6.02237	156.16
, To			tal					2,119.28		13,910.64
0										
2820281 - DANY	EL DONDER	0								
07/05/22 4:09p	2820281	Bishop, CA - 5883	Diesel #2	0000	0	995,402	999.99	62.90	6.92799	435.75
07/12/22 7:17a	2820281	Bishop, CA - 5883	Regular	0000	0	995,403	0.07	14.73	6.00299	88.43
6718550 - JASO	N SCHULER	011100-								
)7/05/22 4:29p	6718550	Bishop, CA - 4639	Regular	0000	0	1,830	198.69	19.10	5.96963	114.02
8297590 - DENV	ER BROWN		· ·							
7/13/22 2:51p	8297590	Bishop, CA - 5883	Diesel #2	0000	0	829,802	99.83	93.16	6.85809	638.90
07/13/22 3:06p	8297590	Bishop, CA - 5883	Diesel #2	0000	0	995,302	999.99	63.86	6.85814	437.94
		0 To	tal					253.75		1,715.04
		Card	d Transaction	Totals				2,373.03		15,625.68

<i>Tax Summary</i> Tax Authority/Tax	Exception Certificate	Tax Basis	Tax Rate	Actual Tax Amount	
Bishop, CA - City of Bishop Sales Tax		1,972.53	1.00000 %	19.73	
CA County Inyo - Inyo County Sales Tax		13,558.49	0.50000 %	67.77	
CA County San Bernardino - San Bernardino County	· S/	105.38	0.50000 %	0.53	
California Environmental - AB32 Imp fees - DSL		1,546.13	0.00580	8.89	
California Environmental - AB32 Imp fees - GAS		826.90	0.00488	4.05	
California Excise Tax - Ca Diesel Excise		1,546.13	0.41000	633.94	
California Excise Tax - Ca Gas Excise		826.90	0.53900	445.71	
California Sales Tax - CA Sales Tax - DSL		8,673.53	13.00000 %	1,127.54	
California Sales Tax - CA Sales Tax - GAS		4,990.34	2.25000 %	112.29	
Federal Excise Tax - Fed Excise DSL (incl LUST)	956005445	1,546.13	0.00100	1.51	
Federal Excise Tax - Fed Excise Eth 10%	956005445	826.90	0.00100	0.82	
Federal Excise Tax - Federal Oil Spill Tax DSL		1,546.13	0.00214	3.33	
Federal Excise Tax - Federal Oil Spill Tax Eth		826.90	0.00193	1.64	
Underground Storage Fee - Underground Storage Ta	nnk	253.75	0.02000	5.07	
Tax Summary To	tal			2,432.82	

Recap by Additional Info 2 and Card	Units	Amount	Taxes	Total	
,)					
XXXXXXXXX00029 - HERBERT DYER	338.28	1,899.88	390.98	2,290.86	
XXXXXXXXX00032 - DONALD GOCKLEY	9.70	56.61	7.01	63.62	
XXXXXXXXX00059 - SHANNON PLATT	63.68	357.72	45.61	403.33	
XXXXXXXXX00062 - DOMINIC ANDREAS	89.44	497.44	63.96	561.40	
XXXXXXXXX00064 - DENVER BROWN	18.94	110.61	13.68	124.29	
XXXXXXXXX00068 - BRANDON NELSON	204.53	1,171.98	215.37	1,387.35	
XXXXXXXXX00069 - SCOTT DIMOCK	79.92	440.94	86.51	527.45	
XXXXXXXXX00080 - GILBERT CONDE	61.80	317.07	43.43	360.50	
XXXXXXXXX00082 - LUIS HUERTA	180.94	990.05	164.57	1,154.62	
XXXXXXXXX00083 - KYLER HANSON	137.55	742.21	148.68	890.89	
XXXXXXXXX00085 - GUILLERMO LUQUE	35.38	195.00	41.18	236.18	
XXXXXXXXX00087 - LOREN KANE	351.08	2,002.33	398.57	2,400.90	
XXXXXXXXX00090 - DAYNEL DONDERO	10.18	50.90	7.68	58.58	
XXXXXXXXX00091 - JOHN KINNEY	142.94	798.12	133.09	931.21	

Inyo County - Public Works

Original Page: 4

Invoice Date: 07/15/2022 Invoice No: CFS-3074009

Account: 78624

Recap by	Additional Info 2 and Card	Units	Amount	Taxes	Tota
	XXXXXXXXX00092 - CLAUDE FELTON	211.33	1,160.69	234.16	1,394.85
	XXXXXXXXX00099 - JOHNPINCKNEY	10.55	56.07	7.47	63.54
	XXXXXXXXX00101 - COLTON KINZY	16.93	92.60	13.08	105.68
	XXXXXXXXX00106 - JOHNNY SHOSHONE	42.66	231.16	32.87	264.03
	XXXXXXXXX00107 - CHRISTOPHER AUKE	35.47	181.45	26.16	207.61
	XXXXXXXXX00108 - MICHAEL SHELL	34.14	190.97	24.45	215.42
	XXXXXXXXX00109 - JACOB WALDT	43.84	237.16	31.17	268.33
	, Total	2,119,28	11,780.96	2,129.68	13,910.64
)					
	2820281 - DANYEL DONDERO	77.63	433.12	91.06	524.18
	6718550 - JASON SCHULER	19.10	99.08	14.94	114.02
	8297590 - DENVER BROWN	157.02	879.70	197.14	1,076.84
	0 Total	253.75	1,411.90	303.14	1,715.04

Invoice Total	Units	Amount
	2,373.03	15,625.68

****Payment Terms Summary****	
Due by Sun 08/14/2022 (Net 30 Days)	15,625.68

504605-5175 TRANSPORTAT MAINTENANCE	034600-5175 ROAD MAINTENANCE	011100-5175 MAINTENANCE MAINTENANCE	COUNTY OF INYO THU, AUG 11, 2 BUDGET UNIT BUDUNIT Desc OBJECT Desc.	
504605-5175 TRANSPORTATION & PLANNIN MAINTENANCE - FUEL & LUB	034600-5175 ROAD MAINTENANCE - FUEL & LUB	011100-5175 MAINTENANCE-BUILDING & G MAINTENANCE - FUEL & LUB	, 2022, 3:49 escription escription escription	
CFS3086882 J. PINCKNEY ACCT# 78624 Net Amount:	CFS3086882 ACCT# 78624 Net Amount:	CFS3086882 J. SCHULER ACCT# 78624 Net Amount:	PROOF PMreq: SFAIRCLOleg: GLlo Invoice Number Invoice Amt Secondary Ref Distribution Amt Encb PO# / Pmt Discount Amt Product ID Pay Disc Amt Item DescriptionItem Description	
16,011.01 1 92.83 0.00 0.00 92.83	16,011.01 1 15,432.26 0.00 0.00 15,432.26	16,011.01 1 485.92 0.00 0.00 485.92	PROOF PMreq: SFAIRCLOleg: GLloc: PWD Invoice Number Invoice Amt Units Secondary Ref Distribution Amt Tax Encb PO# / Pmt Discount Amt Tax2 Product ID Pay Disc Amt Chrg Item DescriptionItem Description Duty	
SF22811I 07/31/2022 0.00 07/31/2022 0.00 0.00 0.00 0.00 UA	SF22811I 07/31/2022 0.00 07/31/2022 0.00 0.00 0.00 0.00 UA	SF228111 07/31/2022 0.00 07/31/2022 0.00 0.00 0.00 0.00 UA	C P	
22 VEND 22 V003264 P FLYERS ENERGY LLC PO BOX 884517 LOS ANGELES, CA 90088-4517	22 VEND 22 V003264 P 22 V003264 P 22 FLYERS ENERGY LLC PO BOX 884517 LOS ANGELES, CA 90088-4517	22 VEND 22 VO03264 P 22 VO03264 P 22 PO BOX 884517 PO BOX 884517 LOS ANGELES, CA 90088-4517		
.0000 DS 01 CHK SPW 0A NB SFAI	.0000 DS A5 01 CHK SPW 0A NB SFAI	A5 CHK SPW OA NB SFAI	Page 1 rt id: OHBPROOF PTerm Stat Cd Misc Post PType Sec Sc/Tf Prep R1/2 Cktp	

Set ID:

SF22811I

System Computed Total:

16,011.01

User Computed Total:

TOTALS MATCH

Distribution Total:

Net Total:

16,011.01 16,011.01 16,011.01

J. B. B. W.

GRAND TOTAL:		BUDGET UNIT BUDUNIT DO OBJECT DO	COUNTY OF INYO
TAL:	Description	NIT Description Description	F INYO 11, 2022,
System C			COUNTY OF INYO PROOF [Open AP Batch Proof] Set ID: SF22811I Page 2 THU, AUG 11, 2022, 3:49 PMreq: SFAIRCLOleg: GLloc: PWDjob:3230514 J1947prog: OH450 <4.13>report id: OHBPROOI
System Computed Total:	on	er Invoice Amt Unit f Distribution Amt Tax nt Discount Amt Tax2	AIRCLOleg: GL -
16,011.01		Invoice Amt Units ibution Amt Tax Discount Amt Tax2	[Open AP Batch Proof] loc: PWDjob:3
User Computed Total:	Amt Amt	Set ID Inv Date Tax Amt Due Date Tax2 Amt Rcv Date	job:3230514 J1
			Se.947
16,011.01	Vendor Address Line(s) Vendor City, State, Zip	Division Code Pay Terms Vendor ID / PEDB Cd / Addr Cd Vendor Name	Set ID: SF22811I prog: OH450 <4.
TOTALS MATCH		ay Terms P Cd / Addr Cd M	13>report id:
1	Sc/Tf Prep R1/2 Cktp	PTerm Stat Misc Post PType Sec	Page 2 OHBPROOF

16,011.01

Distribution Total:

16,011.01

GRAND NET TOTAL:

Flyers Energy 2360 Lindbergh Street Aubum, CA 95602

(800)899-2376

Original

Remit to:

Flyers Energy, LLC

PO Box 884517

LOS ANGELES, CA 90088-4517

(800)995-0401

Independence, CA 93526

Inyo County - Public Works 034600-5175 =15432.26 011100-5175 = \$485.92

V003264

504605-5175 = \$92.83

Account: 78624

Invoice No: CFS-3086882

PO No:

Invoice Date: 07/31/2022 Closing Date: 07/31/2022 Invoice Amount: 16,011.01

Date/Ti	me	Card	Site	Product	Veh	Manual	Odometer	MPG	Units	Unit Price	Amount
,											
XXXXX	XXXXO	029 - HERBER	T DYER								
07/19/22	3:28p	XXXXXXXXXX	0 Big Pine, CA 93513	Diesel #2	000000	100	926,803	0.00	76.32	6.87395	524.62
07/20/22	3:48p	XXXXXXXXXX	0 Big Pine, CA 93513	Diesel #2	000000	i i	926,803	0.00	77.47	6.87376	532.51
07/26/22	6:54a	XXXXXXXXX	0 Big Pine, CA 93513	Diesel #2	000000		926,803	0.00	79.72	6.67336	532.00
07/27/22	10:42a	XXXXXXXXX	Olindependence, CA 93526	Diesel #2	000000	100	926,803	0.00	42.82	6.17352	264.35
XXXXX	XXXX00	059 - SHANNO	N PLATT								
07/20/22	2:42p	XXXXXXXXXX	0 Bishop, CA 93514	Regular	000000		942,003	0.00	31.20	5.91923	184.68
07/28/22	6:39a	XXXXXXXXX	0 Lone Pine, CA - 93545	Regular	000000	1(41)	942,003	0.00	26.95	5.76327	155.32
XXXXX	(XXXO	062 - DOMINIC	ANDREAS								
07/19/22	4:09p	XXXXXXXXXX	0 Independence, CA 93526	Regular	000000	((*))	7,495	0.00	18.74	6.02081	112.83
07/21/22	7:11a	XXXXXXXXXX	0 Big Pine, CA 93513	Regular	000000	((*))	7,495	0.00	17.24	5.96346	102.81
07/25/22	9:49a	XXXXXXXXX	0 Independence, CA 93526	Regular	000000		7,495	0.00	20.31	5.77302	117.25
07/28/22	3:06p	XXXXXXXXX	0 Independence, CA 93526	Regular	000000		7,495	0.00	27.08	5.77105	156.28
XXXXX	(XXX00	063 - STEVE IV	EY								
07/19/22	7:37a	XXXXXXXXXX	0 Independence, CA 93526	Regular	000000		107,693	0.00	18.49	5.76149	106.53
XXXXX	(XXXOO	064 - DENVER	BROWN								
07/26/22	10:25a	XXXXXXXXXX	0 Bishop, CA 93514	Premium	000000		613,903	999.99	24.49	6.19110	151.62
XXXXX	(XXXO	068 - BRANDOI	NNELSON								
07/21/22	6:49a	XXXXXXXXX0	0/Big Pine, CA 93513	Regular	000000		1,052,103	0.00	34.60	6.56127	227.02
07/21/22	6:56a	XXXXXXXXX0	0/Big Pine, CA 93513	Diesel #2	000000	39	1,052,102	999.99	42.26	6.87293	290.45
07/22/22	7:07a	XXXXXXXXX0	0⊧Big Pine, CA 93513	Diesel #2	000000	SE	730,403	999.99	42.26	6.87293	290.45
07/22/22	7:10a	XXXXXXXXX0	0 Big Pine, CA 93513	Diesel #2	000000	ar.	730,403	0.00	24.27	6.87392	166.83
07/22/22	1:45p	XXXXXXXXX0	0/Big Pine, CA 93513	Diesel #2	000000	3.	730,403	0.00	5.75	6.87478	39.53
07/27/22	8:10a	XXXXXXXXX	0 Big Pine, CA 93513	Diesel #2	000000	9	1,052,102	999.99	29.06	6.67378	193.94
07/28/22	8:29a	XXXXXXXXX	0 Big Pine, CA 93513	Regular	000000	ă	995,603	999.99	22.11	6.36228	140.67
07/29/22	8:00a	XXXXXXXXX	0⊧Big Pine, CA 93513	Diesel #2	000000	29	913,903	999.99	31.55	6.67322	210.54
XXXXXX	XXXX00	069 - SCOTT DI	MOCK								
07/19/22	6:38a	XXXXXXXXX	0 Lone Pine, CA - 93545	Regular	000000	li)	925,503	0.06	15.56	6.02506	93.75
07/25/22	6:43a	XXXXXXXXX	0 Lone Pine, CA - 93545	Regular	000000	110	995,203	999.99	16.85	5.76380	97.12
07/28/22	7:32a	XXXXXXXXX	DLone Pine, CA - 93545	Regular	000000		995,203	0.00	11.71	5.76516	67.51
XXXXXX	XXX00	082 - LUIS HUE	RTA								
07/18/22	10:13a	XXXXXXXXXX	0∣Olancha, CA - 93549	Regular	000000		107,713	0.00	25.47	6.26070	159.46
07/20/22	8:49a	XXXXXXXXX	0⊧Olancha, CA - 93549	Regular	000000) j	107,713	0.00	24.70	6.26113	154.65
07/21/22	11:23a	XXXXXXXXX00	0 Lone Pine, CA - 93545	Regular	000000	16	107,713	0.00	18.99	5.86414	111.36
07/21/22	11:24a	XXXXXXXXX	ULone Pine, CA - 93545	Diesel #2	000000	39	107,712	999.99	51.47	6.57412	338.37
07/26/22	4:12p	XXXXXXXXX	0 Lone Pine, CA - 93545	Regular	000000		107,713	0.04	23.63	5.76217	136.16
07/26/22	4:17p	XXXXXXXXX	DLone Pine, CA - 93545	Diesel #2	000000		107,712	999.99	52.24	6.47397	338.20
			D'Trona, CA 93562	Regular	000000		107,713	0.05	19.07	5.86261	111.80
XXXXXX	XXX00	083 - KYLER H <i>A</i>	ANSON								
07/18/22	11:08a	XXXXXXXXX	Mojave, CA 93501	Diesel #2	000000	0	926,703	239.21	53.51	6.13437	328.25

Inyo County - Public Works Account: 78624 Original Page: 2

Date/Time	Card	Site	Product	Veh	Manual	Odomete	r MPG	Units	Unit Price	Amoun
		0 Independence, CA 93526	Diesel #2	000000	76	911,603	999.99	12.60	6.25714	78.8
7/21/22 7:0	3a XXXXXXXXXXX	0 Independence, CA 93526	Diesel #2	000000		911,603	0.00	17.60	6.25398	110.0
7/26/22 4:0	Sp XXXXXXXXXX	0 Lone Pine, CA - 93545	Diesel #2	000000		710,003	999.99	20.81	6.47429	134.7
7/27/22 3:0	5p XXXXXXXXXX	0 Lone Pine, CA - 93545	Regular	000000		107,713	999.99	15.39	5.76153	88.6
7/28/22 12:5	3p XXXXXXXXXX	0 Olancha, CA - 93549	Diesel #2	000000) i	672,003	999.99	43.12	6.37314	274.8
	00085 - GUILLERI				0.0	•				
7/19/22 7:1	la XXXXXXXXXX	Olindependence, CA 93526	Diesel #2	000000		741,103	999.99	33.49	6.25291	209.4
		0 Lone Pine, CA - 93545	Regular	000000	0.5 3.6	995,203	999.99	16.70	6.02395	100.6
		0 Lone Pine, CA - 93545	Diesel #2	000000	•	995,202	999.99	19.01	6.67333	126.8
		0/Lone Pine, CA - 93545	Diesel #2	000000		700,302	999.99	50.73	6.67337	338.5
		0 Lone Pine, CA - 93545	Diesel #2	000000	(± 00	710,003	598.83	16.20	6.47716	104.9
		0 Lone Pine, CA - 93545	Diesel #2	000000		700,302	999.99	52.24	6.47397	338.2
		· ·	Diesei #2	000000	9	100,302	353.35	J2.24	0.47397	330.2
	00087 - LOREN K									
	•	0 Big Pine, CA 93513	Diesel #2	000000		995,603	999.99	42.26	6.87293	290.4
		0 Big Pine, CA 93513	Diesel #2	000000	2	926,703	999.99	37.18	6.87493	255.6
	-	0 Big Pine, CA 93513	Diesel #2	000000	9	926,703	0.00	42.26	6.87293	290.4
		0 Independence, CA 93526	Diesel #2	000000		995,602	999.99	14.60	6.25342	91.3
		0∣Big Pine, CA 93513	Diesel #2	000000		926,703	999.99	19.49	6.87378	133.9
		0/Big Pine, CA 93513	Diesel #2	000000	4 3	926,703	0.00	43.48	6.67364	290.1
		0 Big Pine, CA 93513	Diesel #2	000000	.x	926,703	0.00	43.48	6.67364	290.1
7/28/22 6:58	a XXXXXXXXXX	0 ^r Big Pine, CA 93513	Diesel #2	000000		926,703	0.00	18.31	6.67395	122.2
XXXXXXXX	00088 - DALE REI	NFRO								
7/25/22 7:53	a XXXXXXXXXXX	0∣Big Pine, CA 93513	Regular	000000		107,703	0.00	29.97	5.76276	172.7
	00090 - DAYNEL (-	Ü		34	•				
		D/Bishop, CA 93514	Regular	000000		995,403	0.00	14.66	5.69031	83.4
		D'Bishop, CA 93514	Regular	000000) * i	995,403	0.00	12.95	5.69189	73.7
		DiBishop, CA 93514	Regular		*	995,403	0.00	5.69	5.59754	31.8
	00091 - JOHN KIN		Regulai	000000	*	990,400	0.00	3.09	3.33734	31.0
						_				
		DBig Pine, CA 93513	Regular	000000	8	0	999.99	10.35	5.96135	61.7
		DBig Pine, CA 93513	Regular	000000	ii.	115	15.46	7.44	5.96371	44.3
		DBig Pine, CA 93513	Regular	000000	30	134,125	999.99	8.47	5.76505	48.8
7/26/22 12:2	p XXXXXXXXXX	Independence, CA 93526	Diesel #2	000000	.6	134,389	12.30	21.46	6.57363	141.0
7/26/22 3:09	p XXXXXXXXX	Independence, CA 93526	Regular	000000		134,415	0.90	29.03	5.77196	167.5
7/28/22 7:21	a XXXXXXXXXXX)Big Pine, CA 93513	Diesel #2	000000	¥.	7,504	999.99	7.99	6.67459	53.3
7/28/22 10:3	a XXXXXXXXXX	Independence, CA 93526	Diesel #2	000000		380,931	999.99	44.12	6.57389	290.0
7/29/22 7:56	a XXXXXXXXXXX	Big Pine, CA 93513	Regular	000000		134,689	999.99	26.15	5.76176	150.6
7/31/22 3:48	p XXXXXXXXXX)Big Pine, CA 93513	Regular	000000	ř	134,771	11.90	6.89	5.76343	39.7
CXXXXXXXX	0092 - CLAUDE F	ELTON								
7/18/22 12:29	n XXXXXXXXX	Lone Pine, CA - 93545	Diesel #2	000000		710,003	0.00	23.71	6.67398	158.2
	•	Lone Pine, CA - 93545	Diesel #2	000000		710,003	0.00	19.81	6.67542	132.2
		Lone Pine, CA - 93545	Diesel #2	000000		672,003	999.99	34.89	6.67383	232.8
		Lone Pine, CA - 93545	Diesel #2	000000	55	710,003	996.85		6.47403	246.7
		Lone Pine, CA - 93545		000000	*			38.12		46.5
		· · · · · · · · · · · · · · · · · · ·	Regular		×.	107,740	999.99	8.07	5.76828	
		Lone Pine, CA - 93545	Diesel #2	000000	2	911,603	999.99	15.97	6.47527	103.4
		Lone Pine, CA - 93545	Regular	000000		995,203	999.99	18.59	5.76116	107.1
	0099 - JOHNPINC									
		Lone Pine, CA - 93545	Regular	000000		10,090	32.19	7.30	6.02740	44.0
//27/22 7:24	a XXXXXXXXXX	Lone Pine, CA - 93545	Regular	000000		10,318	26.92	8.47	5.76505	48.8
XXXXXXXX	0101 - COLTON K	(INZY								
7/18/22 11:29	a XXXXXXXXXX	Bishop, CA 93514	Regular	000000	ψ.	995,303	0.00	19.60	5.94031	116.4
		Big Pine, CA 93513	Diesel #2	000000		984,643	999.99	42.26	6.87293	290.4
		Big Pine, CA 93513	Diesel #2	000000		984,643	0.00	6.78	6.87611	46.6
		Big Pine, CA 93513	Diesel #2	000000	A.	893,803	999.99	42.26	6.87293	290.4
		Bishop, CA 93514	Diesel #2		81 20	613,903	999.99	22.45	6.45256	144.8
	0106 - JOHNNY S		D10301 #4	000000	*	010,500	333.33	22.73	0.73230	144.0
~~~~	0100-20HKK1 2									94.1
4000		Big Pine, CA 93513	Diesel #2	000000		380,600	999.99	14.31	6.57722	

Inyo County - Public Works Account:

78624

Original Page: 3

Date/Time	Card	Site	Product	Veh	Manua	I Odomete	er MPG	Units	Unit Price	Amount
07/18/22 3:00p	XXXXXXXXX	00 Lone Pine, CA - 93545	Regular	000000	(#0)	317,320	999.99	13.19	6.02350	79.45
07/21/22 6:27a	XXXXXXXXX	00 Bishop, CA 93514	Regular	000000	•	31,478	999.99	13.72	5.69096	78.08
07/25/22 7:13a	XXXXXXXXX	00 Bishop, CA 93514	Regular	000000		137,799	999.99	25.08	5.84131	146.50
07/25/22 7:29a	XXXXXXXXX	0 Bishop, CA 93514	Regular	000000	500	377,290	999.99	1.08	5.84259	6.31
07/28/22 7:14a	XXXXXXXXX	00 Bishop, CA 93514	Regular	000000	((€))	1,378,263	999.99	15.64	5.59079	87.44
07/28/22 7:23a	XXXXXXXXX	00 Bishop, CA 93514	Premium	000000	8.5	1,378,461	8.36	23.69	6.19122	146.67
XXXXXXXXX00	108 - MICHAEL	. SHELL								
07/25/22 2:42p	XXXXXXXXX	0 Bishop, CA 93514	Regular	000000		319,500	999.99	10.01	5.86513	58.71
07/26/22 6:41a	XXXXXXXXXX	00 Lone Pine, CA - 93545	Regular	000000	(*)	318,524	999.99	8.16	5.76838	47.07
XXXXXXXXX00	109 - JACOB W	VALDT								
07/18/22 7:13a	XXXXXXXXXX	0 Lone Pine, CA - 93545	Diesel #2	000000	•	911,603	999.99	15.43	6.67660	103.02
07/21/22 7:33a	XXXXXXXXXX	0 Lone Pine, CA - 93545	Regular	000000		803,403	999.99	22.58	6.02170	135.97
07/21/22 3:57p	XXXXXXXXXX	0 Lone Pine, CA - 93545	Diesel #2	000000	300	700,303	999.99	9.95	6.57789	65.45
07/26/22 2:58p	XXXXXXXXXX	0 Lone Pine, CA - 93545	Diesel #2	000000	800	911,603	999.99	23.96	6.47371	155.11
07/28/22 7:01a	XXXXXXXXX	0 Lone Pine, CA - 93545	Regular	000000	3.	803,403	999.99	17.05	5.76305	98.26
07/31/22 9:23p	XXXXXXXXXX	0 Lone Pine, CA - 93545	Regular	000000		995,203	999.99	15.17	5.76137	87.40
XXXXXXXXX00	111 - MICHAEL	. ERRANTE								
7/19/22 4:57p	XXXXXXXXXX	0 Independence, CA 93526	Regular	000000	•	22,212	27.87	12.88	5.76242	74.22
		, To	tal					2,340.19		14,938.41
0										
2820281 - DAN	YEL DONDERO									
7/18/22 12:08p	2820281	Bishop, CA - 5883	Diesel #2	0000	0	995,402	999.99	60.16	6.81578	410.01
7/18/22 12:14p	2820281	Bishop, CA - 5883	Regular	0000	0	995,403	0.05	19.68	5.79480	114.03
7/27/22 8:20a	2820281	Bishop, CA - 5883	Regular	0000	0	995,403	0.00	11.18	5.60186	62.64
6718550 - JASC	ON SCHULER	011100-5175								
7/19/22 11:08a	6718550	Bishop, CA - 4639	Regular	0000	0	8,035	284.63	21.80	5.70917	124.46
7/21/22 9:22a	6718550	Bishop, CA - 4639	Regular	0000	0	8,035	0.00	23.70	5.57890	132.22
7/26/22 10:15a	6718550	Bishop, CA - 4639	Regular	0000	0	8,035	0.00	21.70	5.52903	119.98
7/29/22 9:58a	6718550	Bishop, CA - 4639	Regular	0000	0	8,035	0.00	20.20	5.40891	109.26
		0 T	otal					178.42		1,072.60
		Car	d Transactio	n Totals				2,518.61		16,011.01

Tax Summary	Exception		Tax	Actual
Tax Authority/Tax	Certificate	Tax Basis	Rate	Tax Amount
Bishop, CA - City of Bishop Sales Tax		2,216.97	1.00000 %	22.15
CA County Inyo - Inyo County Sales Tax		13,645.41	0.50000 %	68.23
CA County San Bernardino - San Bernardino County	S/	108.81	0.50000 %	0.54
California Environmental - AB32 Imp fees - DSL		1,579.19	0.00580	9.09
California Environmental - AB32 Imp fees - GAS		939.42	0.00488	4.60
California Excise Tax - Ca Diesel Excise		1,579.19	0.41000	647.51
California Excise Tax - Ca Gas Excise		939.42	0.53900	506.39
California Sales Tax - CA Sales Tax - DSL		8,668.00	13.00000 %	1,126.80
California Sales Tax - CA Sales Tax - GAS		5,357.29	2.25000 %	120.55
Federal Excise Tax - Fed Excise DSL (incl LUST)	956005445	1,579.19	0.00100	1.54
Federal Excise Tax - Fed Excise Eth 10%	956005445	939.42	0.00100	0.96
Federal Excise Tax - Federal Oil Spill Tax DSL		1,579.19	0.00214	3.33
Federal Excise Tax - Federal Oil Spill Tax Eth		938.34	0.00193	1.84
Underground Storage Fee - Underground Storage Ta	ınk	178.42	0.02000	3.55
Tax Summary Tot	tal			2,517.08

Recap by	y Additional Info 2 and Card	Units	Amount	Taxes	Total
9	XXXXXXXXXX00029 - HERBERT DYER	276.33	1,530.72	322.76	1,853,48
	XXXXXXXX00059 - SHANNON PLATT	58.15	297.36	42.64	340.00

Inyo County - Public Works Account: 78624 Original Page: 4

Recap by	Additional Info 2 and Card	Units	Amount	Taxes	Total
	XXXXXXXXX00062 - DOMINIC ANDREAS	83.37	430.49	58.68	489.17
	XXXXXXXXX00063 - STEVE IVEY	18.49	93.56	12.97	106.53
	XXXXXXXXX00064 - DENVER BROWN	24.49	132.75	18.87	151.62
	XXXXXXXXX00068 - BRANDON NELSON	231.86	1,312.04	247.39	1,559.43
	XXXXXXXXX00069 - SCOTT DIMOCK	44.12	227.33	31.05	258.38
	XXXXXXXXX00082 - LUIS HUERTA	215.57	1,151.94	198.06	1,350.00
	XXXXXXXXX00083 - KYLER HANSON	163.03	840.91	174.46	1,015.37
	XXXXXXXXX00085 - GUILLERMO LUQUE	188.37	1,010.24	208.30	1,218.54
	XXXXXXXXX00087 - LOREN KANE	261.06	1,457.85	306.47	1,764.32
	XXXXXXXXX00088 - DALE RENFRO	29.97	151.70	21.01	172.71
	XXXXXXXXX00090 - DAYNEL DONDERO	33.30	163.95	25.03	188.98
	XXXXXXXXX00091 - JOHN KINNEY	161.90	850.38	146.90	997.28
	XXXXXXXXX00092 - CLAUDE FELTON	159.16	855.55	171.63	1,027.18
	XXXXXXXXX00099 - JOHNPINCKNEY	15.77	81.72	11.11	92.83
	XXXXXXXXX00101 - COLTON KINZY	133.35	738.90	149.91	888.81
	XXXXXXXXX00106 - JOHNNY SHOSHONE	14.31	77.63	16.49	94.12
	XXXXXXXXX00107 - CHRISTOPHER AUKE	92.40	474.96	69.49	544.45
	XXXXXXXXX00108 - MICHAEL SHELL	18.17	92.45	13.33	105.78
	XXXXXXXXX00109 - JACOB WALDT	104.14	549.89	95.32	645.21
	XXXXXXXXX00111 - MICHAEL ERRANTE	12.88	65.20	9.02	74.22
	, Total	2,340.19	12,587.52	2,350.89	14,938.41
	2820281 - DANYEL DONDERO	91.02	487.60	99.08	586.68
	6718550 - JASON SCHULER	87.40	418.81	67.11	485.92
	0 Total	178.42	906.41	166.19	1,072.60

Invoice Total	Units	Amount
	2,518.61	16,011.01

****Payment Terms Summary****	
Due by Tue 08/30/2022 (Net 30 Days)	16,011.01

# **CREDIT CARD**

COUNTY OF INYO PROOF [Open AP Batch Proof] Set ID: SF22818A Page 1
THU, AUG 18, 2022, 6:34 AM --req: SFAIRCLO--leg: GL ----loc: PWD------job:3235490 J630-----prog: OH450 <4.13>--report id: OHBPROOF

504605-5175 TRANSPORTATION & PLANNIN MAINTENANCE - FUEL & LUB	034600-5175 ROAD MAINTENANCE - FUEL & LUB	BUDGET UNIT BUDUNIT Description OBJECT Description  Description  ===================================
CFS3108556 I J. PINCKNEY  ACCT# 78624  Net Amount:	CFS3108556  ACCT# 78624  Net Amount:	Invoice Number Invoice Amt Secondary Ref Distribution Amt Encb PO# / Pmt Discount Amt Product ID Pay Disc Amt Item DescriptionItem Description ====================================
19,971.95 1 58.60 0.00 0.00 58.60	19,971.95 1 19,800.80 0.00 0.00 19,800.80	Invoice Amt Units Distribution Amt Tax Discount Amt Tax2 Discount Amt Chrg Pay Disc Amt Chrg -Item Description Duty ====================================
SF22818A 08/15/2022 VEND 0.00 08/15/2022 V00321 0.00 FLYER: 0.00 PO BO: 0.00 UA LOS AI	SF22818A 08/15/2022 VEND 0.00 08/15/2022 V00320 0.00 FLYERO 0.00 PO BOS 0.00 UA LOS AN	Set ID Inv Date Tax Amt Due Date Tax Amt Due Date Tax2 Amt Rcv Date Charge Amt Disc Date Duty Amt Ck ID-No SF22818A 08/15/2022 0.00 08/15/2022 0.00 0.00 0.00 UA
2 VEND 2 V003264 P FLYERS ENERGY LLC PO BOX 884517 LOS ANGELES, CA 90088-4517	0.00 08/15/2022 VEND 0.00 08/15/2022 V003264 P 0.00 FLYERS ENERGY LLC 0.00 PO BOX 884517 0.00 UA LOS ANGELES, CA 90088-4517	Division Code Pay Terms  Vendor ID / PEDB Cd / Addr Cd  Vendor Name  Vendor City, State, Zip
.0000 DS A5 01 CHK SPW OA NB SFAI	.0000 DS A5 01 CHK SPW OA NB SFAI	PTerm Stat PType Sec Sc/Tf Prep R1/2 Cktp

Set ID:

SF22818A

System Computed Total:

19,971.95

Net Total:

Distribution Total: User Computed Total:

19,971.95 19,971.95

19,971.95

TOTALS MATCH

GRAND TOTAL:				BUDUNIT	BUDGET UNIT	COUNTY OF INYO
E:		Description	Description	Description	IT	INYO 18, 2022, 6
System Computed Total:		Product ID Pay Disc Amt Chrg Item DescriptionItem Description Duty		Secondary Ref	Invoice Number	COUNTY OF INYO  PROOF  PROOF
		Pay Disc -Item Descrip	Discount Amt	Distribution Amt	Invoice	0leg: GL
19,971.95	SEES SECURE	Amt Chrg	Amt Tax2	Amt Tax	Amt Units	[Open AP Batch Proof] loc: PWDjob:
User Computed Total:		Charge Amt Disc Date Duty Amt Ck ID-No	Tax2 Amt		Set ID	h Proof] job:32354
		Duty Amt Ck ID-No Vendor	Rcv Date	Due Date	Inv Date	190 Л630
19,971.95		Vendor Address Line(s) Vendor City, State, Zip	Vendor Name	Vendor TD / PEDB (	Division Code Pa	
TOTALS MATCH			/ 500± C0	TD / PRDB Cd / Addr Cd Misc	av Terms	SF22818A Page 2 OH450 <4.13>report id: OHBPROOF
~	BREEF RESERT	Sc/Tf Prep R1/2 Cktp	PType Sec	Min Don't	Prerm Stat	Page 2 d: OHBPROOF

Distribution Total: 19,971,95

GRAND NET TOTAL:

19,971.95

Flyers Energy 2360 Lindbergh Street Auburn, CA 95602

(800)899-2376

Original

Remit to:

Flyers Energy, LLC

PO Box 884517

LOS ANGELES, CA 90088-4517

(800)995-0401

### V003264

Inyo County - Public Works

P.O. Box Q

Independence, CA 93526

034600-5175 = \$19,800.80

504605-5175 = \$58.60

011100-5175 = \$112.55

**Account: 78624** 

Invoice No: CFS-3108556

PO No:

Invoice Date: 08/15/2022 Closing Date: 08/15/2022

Invoice Amount: 19,971.95

Date/Ti	me	Card	Site	Product	Veh	Manual	Odometer	MPG	Units	Unit Price	Amount
E XXXXX	XXXXAA	029 - HERBERT DYER									
		XXXXXXXXXX00Indepe	ndence CA 93526	Diesel #2	000000	•	76,103	999.99	44.12	6.57389	290.04
		XXXXXXXXXX00 Indepe		Diesel #2	000000		697,203	999.99	18.99	5.87467	111.56
	•	XXXXXXXXXX00 Indepe	•	Diesel #2	000000	A1	613,903	999.99	49.36	5.87439	289.96
		XXXXXXXXXX00 Big Pin	· ·	Regular	000000	Mi SV	995,603	999.99	8.34	6.26619	52.26
		XXXXXXXXXX00 Indepen	•	Diesel #2	000000		613,903	999.99	28.93	5.83339	168.76
		XXXXXXXXXX00 Indepen	-	Diesel #2	000000		926,803	999.99	59.92	5.83344	349.54
		XXXXXXXXXX00 Indepen	· · · · · · · · · · · · · · · · · · ·	Diesel #2	000000		697,203	999.99	24.73	5.73474	141.82
		XXXXXXXXXX00 Indepen	-	Diesel #2	000000	5	926,703	999.99	68.45	5.73367	392.47
		032 - DONALD GOCKLE					•				
08/09/22	12:06p	XXXXXXXXXX00 Indepen	ndence. CA 93526	Regular	000000	20	973,803	999.99	12.99	5.77213	74.98
		059 - SHANNON PLATT	· ·	. togula.	00000	N.	0.0,000			•	
08/01/22	6:01a	XXXXXXXXXX00 Big Pin	e. CA 93513	Regular	000000	20	9,954	999.99	14.56	6.36264	92.64
		XXXXXXXXXX00 Bishop.	•	Regular	000000		995,403	999.99	18.07	5.84062	105.54
		XXXXXXXXXX00 Bishop.	•	Regular	000000	- 55 - 6	995,403	0.00	12.50	5.75920	71.99
		XXXXXXXXXX00 Bishop,		Regular	000000		995,403	0.00	26.40	5.75909	152.04
		XXXXXXXXXX00 Indepen		Regular	000000	ř.	995,403	0.00	10.95	5.63196	61.67
		XXXXXXXXXX00 Bishop,	•	Regular	000000	9	0	183.88	25.00	5.73960	143.49
		XXXXXXXXXX00 Bishop,		Regular	000000	0	942,003	999.99	25.08	5.64035	141.46
08/15/22	12:41p	XXXXXXXXXX00 Indeper	ndence, CA 93526	Regular	000000	2	942,003	0.00	24.27	5.49279	133.31
XXXXX	(XXXOO	062 - DOMINIC ANDREA	AS	-							
08/02/22	8:11a	XXXXXXXXXX00 Lone Pi	ine, CA - 93545	Regular	000000	<i>E</i>	7,495	0.00	15.42	5.76135	88.84
08/04/22	7:29a	XXXXXXXXXX00 Lone Pi	ine, CA - 93545	Regular	000000		7,495	0.00	11.76	5.76361	67.78
08/08/22	2:08p	XXXXXXXXX00 Indeper	ndence, CA 93526	Regular	000000	8	7,495	0.00	26.53	5.77196	153.13
08/15/22	6:44a	XXXXXXXXX00 Indeper	ndence, CA 93526	Regular	000000	20	7,495	0.00	29.30	5.77201	169.12
XXXXX	XXX00	68 - BRANDON NELSO	ON								
08/04/22	6:51a	XXXXXXXXXX00 Big Pine	e, CA 93513	Diesel #2	000000	i)	1,052,102	999.99	43.48	6.67364	290.17
		XXXXXXXXXX00 Big Pine	•	Regular	000000	50 (6)	1,052,103	0.03	36.41	6.26229	228.01
08/09/22	7:25a	XXXXXXXXXX00 Indeper	ndence, CA 93526	Diesel #2	000000	50 #0	1,052,102	999.99	22.28	6.57451	146.48
08/10/22	6:37a	XXXXXXXXXX00 Big Pine	e, CA 93513	Diesel #2	000000	Y5.	1,052,102	0.00	44.78	6.47365	289.89
		XXXXXXXXXX00 Big Pine		Diesel #2	000000		1,052,102	0.00	17.91	6.47515	115.97
8/11/22	6:55a	XXXXXXXXXX00 Big Pine	e, CA 93513	Regular	000000	1	1,052,103	0.03	32.21	6.26172	201.69
8/11/22	7:00a	XXXXXXXXXX00 Big Pine	e, CA 93513	Diesel #2	000000	70 10	1,052,102	999.99	44.78	6.47365	289.89
8/11/22	7:02a	XXXXXXXXXX00 Big Pine	e, CA 93513	Diesel #2	000000	e e	1,052,102	0.00	25.09	6.47389	162.43
8/12/22	6:49a	XXXXXXXXXX00 Big Pine	e, CA 93513	Diesel #2	000000	Fit	1,052,102	0.00	44.43	6.47310	287.60
		69 - SCOTT DIMOCK									
08/01/22	6:19a	XXXXXXXXXX00 Lone Pi	ine, CA - 93545	Diesel #2	000000	¥0.	995,202	999.99	33.37	6.47468	216.06
		XXXXXXXXXX00/Lone Pi	•	Diesel #2	000000	¥0	911,602	999.99	45.26	6.47437	293.03
		XXXXXXXXXX00/Lone Pi		Regular	000000	£0	995,203	999.99	22.48	5.76157	129.52
		XXXXXXXXXX00 Lone Pi		Diesel #2	000000	E	995,202	999.99	52.24	6.47397	338.20
		XXXXXXXXXX00 Lone Pi	•	Diesel #2	000000	**	995,202	0.00	52.24	6.47397	338.20

Inyo County - Public Works Account: 78624 Original Page: 2

Date/Time	Card Site	Product	Veh	Manual	Odomete	er MPG	Units	Unit Price	Amount
08/11/22 6:57a	XXXXXXXXXX00 Lone Pine, CA - 93545	Diesel #2	000000	500	911,602	999.99	52.24	6.47397	338.20
	0082 - LUIS HUERTA			1100	SOOD DE ATERO				
08/01/22 6:15a	XXXXXXXXXX00/Lone Pine, CA - 93545	Regular	000000	(1 <b>4</b> )	107,713	0.00	22.67	5.76092	130.60
	XXXXXXXXXX00 Lone Pine, CA - 93545	Regular	000000		107,713	0.00	18.48	5.76190	106.48
	XXXXXXXXXX00 Lone Pine, CA - 93545	Regular	000000	380	107,713	0.00	17.88	5.76398	103,06
08/05/22 11:39a	XXXXXXXXXX00 Trona, CA 93562	Regular	000000		107,713	0.00	17.51	5.36436	93.93
08/09/22 6:40a	XXXXXXXXXX00 Lone Pine, CA - 93545	Premium	000000	900	107,713	0.00	24.42	6.16339	150,51
08/11/22 8:45a	XXXXXXXXXX00 Lone Pine, CA - 93545	Diesel #2	000000	200	107,713	0.00	52.24	6.47397	338.20
08/11/22 8:51a	XXXXXXXXXX00 Lone Pine, CA - 93545	Diesel #2	000000	•	107,712	999.99	32.83	6.47426	212.55
08/11/22 4:08p	XXXXXXXXXX00 Lone Pine, CA - 93545	Regular	000000	(4)	107,713	0.04	22.58	5.76262	130.12
XXXXXXXXXX00	083 - KYLER HANSON								
08/01/22 6:13a	XXXXXXXXXX00 Lone Pine, CA - 93545	Regular	000000		995,203	999.99	18.99	5.76356	109.45
08/02/22 6:33a	XXXXXXXXXX00 Lone Pine, CA - 93545	Diesel #2	000000	190	911,602	999.99	52.24	6.47397	338.20
08/03/22 6:30a	XXXXXXXXXX00 Lone Pine, CA - 93545	Diesel #2	000000	100	710,003	999,99	14.11	6.47484	91.36
	XXXXXXXXXX00 Lone Pine, CA - 93545	Diesel #2	000000		911,602	999.99	52,24	6.47397	338.20
08/11/22 8:06a	XXXXXXXXX00 Olancha, CA - 93549	Diesel #2	000000	3.0	730,403	999.99	53.03	6.37413	338.02
08/15/22 3:44p	XXXXXXXXXX00 Lone Pine, CA - 93545	Diesel #2	000000	190	741,103	333.02	32.13	6.47401	208.01
XXXXXXXXXX00	085 - GUILLERMO LUQUE								
08/01/22 6:20a	XXXXXXXXXX00/Lone Pine, CA - 93545	Diesel #2	000000	30	107,712	999.99	31.76	6.47387	205.61
	XXXXXXXXXX00 Lone Pine, CA - 93545	Diesel #2	000000		672,003	999.99	16.60	6.47349	107.46
	XXXXXXXXXX00 Lone Pine, CA - 93545	Diesel #2	000000		672,003	0.00	27.51	6.47437	178.11
	XXXXXXXXX00 Lone Pine, CA - 93545	Diesel #2	000000	5.	741,103	999.99	46.34	6.47367	299.99
	XXXXXXXXX00 Lone Pine, CA - 93545	Diesel #2	000000	50 C	710,003	999.99	16.80	6.47619	108.80
	XXXXXXXXX00 Lone Pine, CA - 93545	Diesel #2	000000	8	710,003	0.00	27.71	6.47420	179.40
•	XXXXXXXXX00 Lone Pine, CA - 93545	Regular	000000	OF THE RESERVE OF THE	803,403	999.99	28.40	5.76197	163.64
	XXXXXXXXX00 Lone Pine, CA - 93545	Diesel #2	000000	2.0	741,103	999.99	20.83	6.47432	134.86
	XXXXXXXXX00 Lone Pine, CA - 93545	Diesel #2	000000	9.	911,603	999.99	5.64	6.48227	36.56
	XXXXXXXXX00 Big Pine, CA 93513	Diesel #2	000000	(* 2	820,502	999.99	14.92	6.47654	96.63
	XXXXXXXXX00 Lone Pine, CA - 93545	Diesel #2	000000	3	614,103	999.99	32.92	6.47479	213.15
•	087 - LOREN KANE				,				
	XXXXXXXXXX00 Independence, CA 9352	6 Regular	000000		995,603	999.99	9.00	5.63111	50.68
	XXXXXXXXXX00 Big Pine, CA 93513	Diesel #2	000000	114	926,703	999.99	43.48	6.67364	290.17
	XXXXXXXXX00 Independence, CA 93520		000000		926,703	0.00	32.79	5.87344	192.59
	XXXXXXXXX00 Independence, CA 9352		000000	W.	926,703	0.00	32.79	5.87344	192.59
	XXXXXXXXX00 Lone Pine, CA - 93545	Diesel #2	000000	2	105,020	999.99	49.35	6.47416	319.50
	XXXXXXXXX00 Independence, CA 93520		000000		613,903	999.99	17.40	6.57586	114.42
•	XXXXXXXXX00 Independence, CA 93520		000000		671,803	999.99	32.13	6.57361	211.21
	XXXXXXXXX00 Big Pine, CA 93513	Regular	000000	A.F Via	995.603	999.99	18.60	6.26398	116.51
	XXXXXXXXX00 Big Pine, CA 93513	Diesel #2	000000	(III	995,602	999.99	29.76	6.47312	192.64
	XXXXXXXXX00 Independence, CA 93520		000000		926,803	999.99	33.56	5.73361	192.42
	088 - DALE RENFRO	2.000		•	,				
	XXXXXXXXX00Bishop, CA 93514	Regular	000000		107,703	0.00	23.57	5.54137	130.61
	XXXXXXXXXX00 Big Pine, CA 93513	Regular	000000		107,703	0.00	23.54	5.76211	135.64
	XXXXXXXXXX00/Bishop, CA 93514	Regular	000000		107,703	0.00	23.63	5.54084	130.93
•	XXXXXXXXX00/Bishop, CA 93514	Regular	000000	9.8 as	107,703	0.00	11.79	5.54029	65.32
	XXXXXXXXX00 Bishop, CA 93514	Regular	000000	•	107,703	0.00	28.44	5.39030	153.30
•	090 - DAYNEL DONDERO	regular	000000		107,700	0.00	20.44	3.00000	100.00
		December	000000		0 205	200 44	47.60	6.15077	293.33
	XXXXXXXXXX00 Bishop, CA 93514	Premium		<b>∦</b>	8,205	268.44	47.69		
	XXXXXXXXX00/Bishop, CA 93514	Regular	000000	:0	9,953	211.88	8.25	5.53939	45.70 48.74
	XXXXXXXXXX00Bishop, CA 93514	Regular	000000	•	995,403	999.99	9.04	5.39159	40.74
	991 - JOHN KINNEY				404.000	0.00	40.70	F 77000	00.50
	XXXXXXXXX00 Independence, CA 93526	•	000000	0.	134,932	9.63	16.72	5.77333	96.53
	XXXXXXXXX00 Independence, CA 93526	_	000000	<i>a</i>	135,148	10.74	20.11	5.77225	116.08
	XXXXXXXXXX00 Big Pine, CA 93513	Regular	000000	ii.	135,425	10.62	26.08	6.36235	165.93
•	XXXXXXXXX00 Independence, CA 93526		000000	9	7,533	999.99	27.04	6.57470	177.78
	XXXXXXXXX00 Independence, CA 93526	-	000000	3	135,734	999.99	27.03	5.77321	156.05
	XXXXXXXXX00Independence, CA 93526		000000	2	7,540	999.99	17.17	6.57368	112.87
UB/12/22 12:33p	XXXXXXXXX00 Independence, CA 93526	Regular	000000	1	135,937	999.99	19.02	5.77077	109.76

Inyo County - Public Works Account: 78624 Original Page: 3

Date/Time	Card	Site	Product	Veh	Manual	Odomete	er MPG	Units	Unit Price	Amount
XXXXXXXXX	0092 - CLAUDI	FELTON								
08/01/22 9:438	a XXXXXXXXX	(00/Lone Pine, CA - 93545	Diesel #2	000000	98	710,003	999.99	26.28	6.47527	170.17
08/02/22 6:358	a XXXXXXXXX	(00/Lone Pine, CA - 93545	Diesel #2	000000	08	710,003	0.00	29.69	6.47356	192.20
08/04/22 9:01a	a XXXXXXXXX	(00 Lone Pine, CA - 93545	Diesel #2	000000	9	672,003	999.99	20.45	6.47482	132.41
		(00 Lone Pine, CA - 93545	Diesel #2	000000	<b>(</b>	710,003	999.99	22.91	6.47359	148.31
		(00 Lone Pine, CA - 93545	Diesel #2	000000	24	614,103	999.99	23.43	6.47332	151.67
		(00 Lone Pine, CA - 93545	Diesel #2	000000	3	614,103	0.00	43.05	6,47317	278.67
XXXXXXXX0										
		(00 Independence, CA 93526		000000	Ď.	8,937	14.41	50.79	5.73341	291.20
•		00 Independence, CA 93526		000000	22	8,937	0.00	31.84	5.73461	182.59
		(00 Independence, CA 93526	Diesel #2	000000	<b>(i)</b>	8,937	0.00	33.16	5.73432	190.15
		NCKNEY 504605-5175				40.500	07.00	40.45	F 77040	50.00
		(00 Independence, CA 93526	Regular	000000	9	10,599	27.68	10.15	5.77340	58.60
XXXXXXXXX								4.00		07.00
		(00 Bishop, CA 93514	Regular	000000	A.	351,223	999.99	4.93	5.53753	27.30
		(00 Bishop, CA 93514	Premium	000000	<b>*</b>	174,563	999.99	15.80 14.08	6.15380 5.54119	97.23 78.02
		00 Bishop, CA 93514 00 Bishop, CA 93514	Regular	000000	1	175,423 175.423	61.08 0.00	18.08	5.39049	97.46
		00 Bishop, CA 93514	Regular Regular	000000	) <b>x</b>	174,236	999.99	18.08	5.39049	97.46
		OPHER AUKEE	Negulai	000000	2	174,200	333.33	10.00	0.00040	57.40
		00 Bishop, CA 93514	Regular	000000		195,772	999.99	10.78	5.39147	58.12
XXXXXXXXXXX		• •	rtegulai	000000	38	100,112	333.33	10.70	0.00147	00.12
		00 Independence, CA 93526	Regular	000000		319,556	91.98	11.22	5.77451	64.79
		00 Independence, CA 93526	•	000000	3	318,782	999.99	12.62	5.77417	72.87
XXXXXXXXXX			rtogulai	000000	i.s	010,702	000.00	12.02	1/1	
		00 Lone Pine, CA - 93545	Diesel #2	000000		911,603	999.99	19.94	6.47492	129.11
		00 Lone Pine, CA - 93545	Regular	000000	W.	995,203	999.99	24.04	5.76206	138.52
•		00 Lone Pine, CA - 93545	Diesel #2	000000		995,203	0.00	52.24	6.47397	338.20
		00 Lone Pine, CA - 93545	Regular	000000		995,203	0.00	21.60	5.76296	124.48
		00 Lone Pine, CA - 93545	Regular	000000		995,203	0.00	6.44	5.76398	37.12
08/06/22 1:46p	XXXXXXXX	00 Lone Pine, CA - 93545	Regular	000000		995,203	0.00	26.33	5.76301	151.74
08/08/22 9:41a	XXXXXXXX	00 Lone Pine, CA - 93545	Regular	000000	7	10,774	999.99	7.50	5.76133	43.21
08/09/22 6:39a	XXXXXXXX	00 Lone Pine, CA - 93545	Diesel #2	000000	v.	700,303	999.99	12.19	6.47416	78.92
08/09/22 6:44a	XXXXXXXX	00 Lone Pine, CA - 93545	Regular	000000	36	10,774	999.99	4.50	5.76444	25.94
08/10/22 6:47a	XXXXXXXX	00 Lone Pine, CA - 93545	Regular	000000	¥	10,774	0.00	8.73	5.76060	50.29
08/11/22 7:03a	XXXXXXXX	00 Lone Ріпе, СА - 93545	Regular	000000		995,203	999.99	11.19	5.76318	64.49
		00 Lone Pine, CA - 93545	Regular	000000	¥	995,203	0.00	12.22	5.76268	70.42
•		00 Lone Pine, CA - 93545	Diesel #2	000000	X	700,303	999.99	19.76	6.47318	127.91
		00 Lone Pine, CA - 93545	Regular	000000	2	100,774	999.99	6.92	5.76879	39.92
XXXXXXXXX										
08/03/22 5:03p	XXXXXXXXX	00 Big Pine, CA 93513	Regular	000000	( <b>V</b> )	22,707	37.61	13.16	5.56155	73.19
0		, To	tal					3,097.73		19,024.62
2820281 - DAN	YEL DONDER	0								
08/01/22 7:35a		Bishop, CA - 5883	Regular	0000	0	820,503	999.99	10.52	5.66049	59.52
08/02/22 10:44a		Bishop, CA - 5883	Regular	0000	0	995,303	999.99	9.16	5.54888	50.80
08/02/22 10.44a		Bishop, CA - 5883	Diesel #2	0000	0	995,302	999.99	74.13	6.51018	482.60
08/04/22 4:10p		Bishop, CA - 5883	Regular	0000	0	995,303	0.06	18.04	5.45933	98.47
08/10/22 7:12a		Bishop, CA - 5883	Diesel #2	0000	0	995,402	4.38	22.58	6.35003	143.39
6718550 - JASC		011100-5175								
08/11/22 4:07p		Bishop, CA - 4639	Regular	0000	0	8,035	0.00	21.90	5.13927	112.55
		0 Te				-,		156.32		947.33
		-	d Transaction	1 Totals				3,254.05		19,971.95
Tax Summa			Exception				ax	176	Actual	
Tax Authority	y/ Tax		Certificate		Tax Bas	is Ra	ate		Γax Amount	

Inyo County - Public Works Account: 78624 Original Page: 4

<i>Tax Summary</i> Tax Authority∕Tax	Exception Certificate	Tax Basis	Tax Rate	Actual Tax Amount
Bishop, CA - City of Bishop Sales Tax		2,689.83	1.00000 %	26.89
CA County Inyo - Inyo County Sales Tax		17,334.72	0.50000 %	86.71
CA County San Bernardino - San Bernardino County	S/	91.41	0.50000 %	0.46
California Environmental - AB32 Imp fees - DSL		2,100.36	0.00580	12.16
California Environmental - AB32 Imp fees - GAS		1,153.70	0.00488	5.62
California Excise Tax - Ca Diesel Excise		2,100.36	0.41000	861.15
California Excise Tax - Ca Gas Excise		1,153.70	0.53900	621.87
California Sales Tax - CA Sales Tax - DSL		10,962.71	13.00000 %	1,425.15
California Sales Tax - CA Sales Tax - GAS		6,463.42	2.25000 %	145.40
Federal Excise Tax - Fed Excise DSL (incl LUST)	956005445	2,100.36	0.00100	2.04
Federal Excise Tax - Fed Excise Eth 10%	956005445	1,153.70	0.00100	1.16
Federal Excise Tax - Federal Oil Spill Tax DSL		2,100.36	0.00214	4.50
Federal Excise Tax - Federal Oil Spill Tax Eth		1,153.70	0.00193	2.21
Underground Storage Fee - Underground Storage Ta	nk	156.33	0.02000	3.12
Tax Summary Tot	al			3,198.44

Recap by A	ecap by Additional Info 2 and Card		Amount	Taxes	Total	
1	XXXXXXXXXX00029 - HERBERT DYER	302.84	1,473.96	322.45	1,796.41	
	XXXXXXXXX00032 - DONALD GOCKLEY	12.99	65.88	9.10	74.98	
	XXXXXXXXX00059 - SHANNON PLATT	156.83	786.47	115.67	902.14	
	XXXXXXXXX00062 - DOMINIC ANDREAS	83.01	420.66	58.21	478.87	
	XXXXXXXXX00068 - BRANDON NELSON	311.37	1,685.02	327.11	2,012.13	
	XXXXXXXXX00069 - SCOTT DIMOCK	257.83	1,369.11	284.10	1,653.21	
	XXXXXXXXX00082 - LUIS HUERTA	208.61	1,081.77	183.68	1,265.45	
	XXXXXXXXX00083 - KYLER HANSON	222.74	1,178.24	245.00	1,423.24	
	XXXXXXXXX00085 - GUILLERMO LUQUE	269.43	1,429.43	294.78	1,724.21	
	XXXXXXXXX00087 - LOREN KANE	298.86	1,549.91	322.82	1,872.73	
	XXXXXXXXX00088 - DALE RENFRO	110.97	534.14	81.66	615.80	
	XXXXXXXXX00090 - DAYNEL DONDERO	64.98	338.23	49.54	387.77	
	XXXXXXXXX00091 - JOHN KINNEY	153.17	807.23	127.77	935.00	
	XXXXXXXXX00092 - CLAUDE FELTON	165.81	884.39	189.04	1,073.43	
	XXXXXXXXX00097 - AARON DONDERO	115.79	542.12	121.82	663.94	
	XXXXXXXXX00099 - JOHNPINCKNEY	10.15	51.48	7.12	58.60	
	XXXXXXXXX00106 - JOHNNY SHOSHONE	70.97	344.29	53.18	397.47	
	XXXXXXXXX00107 - CHRISTOPHER AUKE	10.78	50.13	7.99	58.12	
	XXXXXXXXX00108 - MICHAEL SHELL	23.84	120.95	16.71	137.66	
	XXXXXXXXX00109 - JACOB WALDT	233.60	1,210.80	209.47	1,420.27	
	XXXXXXXXX00111 - MICHAEL ERRANTE	13.16	64.04	9.15	73.19	
	, Total	3,097.73	15,988.25	3,036.37	19,024.62	
	2820281 - DANYEL DONDERO	134.42	689.18	145.60	834.78	
	6718550 - JASON SCHULER	21.90	96.08	16.47	112.55	
	0 Total	156.32	785.26	162.07	947.33	

Invoice Total	Units	Amount
	3,254.05	19,971.95

****Payment Terms Summary****	
Due by Wed 09/14/2022 (Net 30 Days)	19,971.95

Inyo County - Public Works Account: 78624 Original Page: 5

## ** CREDIT CARD **

Net Total:

Distribution Total: User Computed Total:

14,704.26 14,704.26

14,704.26

GRAND TOTAL:	计计划的现在分词 化二氯甲基甲基甲基甲基甲基甲基甲基甲基甲基甲基甲基甲基甲基甲基甲基甲基甲基甲基甲基	BUDGET UNIT BUDUNIT Description OBJECT Description Description	COUNTY OF INYO PROOF [Open AP Batch Proof] Set ID: TUE, SBP 13, 2022, 11:10 AMreq: SFAIRCLOleg: GLloc: PWDjob:3251751 J3974prog:
System Computed Total:		Invoice Number Secondary Ref Encb PO# / Pmt Product ID Item Description-	PROOF AMreq: SFAIRCI
	nean theatenannan	Invoice Number Invoice Amt Units Secondary Ref Distribution Amt Tax Encb PO# / Pmt Discount Amt Tax2 Product ID Pay Disc Amt Chrg Item Description Duty	Oper : "Jeg: GLO
14,704.26 Use:	***************************************	Ω	[Open AP Batch Proof] loc: PWDjob:
User Computed Total:	PRINCIPLE OFFICE	Set ID Inv Date Tax Amt Due Date Tax2 Amt Rcv Date Charge Amt Disc Date Duty Amt Ck ID-No	of] ob:3251751 J3974
14,704.26		Divis Vendo Vendo Vendo Vendo	Set ID: SF22913A prog: OH450 <4.13>
TOTALS MATCH		sion Code Pay Terms PTerm Stator ID / PRDB Cd / Addr Cd Misc Postor Name PType Secor Address Line(s) Sc/Tf Prepor City, State, Zip R1/2 Cktp	Page 2 0H450 <4.13>report id: OHBPROOF

Distribution Total: 14,704.26

GRAND NET TOTAL:

14,704.26

Flyers Energy 2360 Lindbergh Street Aubum, CA 95602

(800)899-2376

Original

Remit to:

Flyers Energy, LLC

PO Box 884517

LOS ANGELES, CA 90088-4517

(800)995-0401

Inyo County - Public Works

P.O. Box Q

Independence, CA 93526

**Account:** 78624 Invoice No: CFS-3121207

PO No:

034600-5175= \$14,542.00

Invoice Date: 08/31/2022 Closing Date: 08/31/2022 Invoice Amount: 14,704.26

076900-5311= \$107.43 504605-5175= \$54.83

Date/Tir	ne	Card	Site	Product	Veh	Manual	Odometer	MPG	Units	Unit Price	Amount
•											
		029 - HERBERT DY					77.000	000.00	0.40	E 40404	22.04
			dependence, CA 93526	Regular	000000		77,303	999.99	6.18	5.49191 5.73501	33.94 113.84
			dependence, CA 93526	Diesel #2	000000	40	697,203	999.99	19.85 45.61	5.67463	258.82
			dependence, CA 93526	Diesel #2	000000	•	697,402	4.36 0.00	80.74	5.67315	458.05
			dependence, CA 93526	Diesel #2	000000	•	697,402	999.99	23.37	5.85451	136.82
			dependence, CA 93526	Diesel #2	000000	•	697,203	999,99	23.37	5,05451	130.02
		032 - DONALD GO			000000		070.000	000.00	0.00	5.95978	54.83
		XXXXXXXXXX00·Bi		Regular	000000	4	678,003	999.99	9.20	5.95976	34.03
		059 - SHANNON PI							10.70	F 70000	440.70
			one Pine, CA - 93545	Regular	000000	•	942,003	0.00	19.73	5.76280	113.70
			dependence, CA 93526	Regular	000000	**	942,003	0.00	10.65	5.31174	56.57
XXXXX	CXXX00	062 - DOMINIC ANI	DREAS								
08/16/22	6:56a	XXXXXXXXXX00·Lo	one Pine, CA - 93545	Regular	000000		7,495	0.00	19.45	5.76144	112.06
			dependence, CA 93526	Regular	000000	€0	7,495	0.00	26.07	5.77292	150.50
			dependence, CA 93526	Regular	000000	•0	7,495	0.00	20.45	5.77262	118.05
08/25/22	7:34a	XXXXXXXXXX00 Inc	dependence, CA 93526	Regular	000000	•	7,495	0.00	28.68	5.77301	165.57
			dependence, CA 93526	Regular	000000	•))	7,495	0.00	19.46	5.77287	112.34
			one Pine, CA - 93545	Regular	000000	<b>6</b> 0	7,495	0.00	18.02	5.76138	103.82
XXXXX	(XXXO	063 - STEVE IVEY									
08/18/22	7:40a	XXXXXXXXXX00 Inc	dependence, CA 93526	Regular	000000	*	107,693	0.00	14.98	5.39119	80.76
XXXXXX	(XXXO	068 - BRANDON NI	ELSON								
08/16/22	7:08a	XXXXXXXXXX00 Inc	dependence, CA 93526	Diesel #2	000000	£.	1,052,102	0.00	24.02	6.67444	160.32
08/16/22	8:05a	XXXXXXXXXXX00 Lo	one Pine, CA - 93545	Diesel #2	000000	40	10,521	999.99	34.34	6.47467	222.34
08/17/22	6:34a	XXXXXXXXXX00/Big	g Pine, CA 93513	Regular	000000	•	1,052,103	999.99	28.57	6.26146	178.89
08/17/22	9:39a	XXXXXXXXXX00/Big	g Pine, CA 93513	Diesel #2	000000	•	730,403	999.99	33.69	6.47373	218.10
08/24/22	6:35a	XXXXXXXXXX00 Big	g Pine, CA 93513	Diesel #2	000000		1,052,102	999.99	42.29	6.37314	269.52
08/24/22	2:24p	XXXXXXXXXX00 Big	g Pine, CA 93513	Diesel #2	000000	•	613,903	999.99	30.04	6.37317	191.45
08/25/22	3:14p	XXXXXXXXXX00 Big	g Pine, CA 93513	Diesel #2	000000	•	613,903	0.00	28.30	6.37279	180.35
08/31/22	7:13a	XXXXXXXXXX00/Big	g Pine, CA 93513	Diesel #2	000000	•	1,052,102	999.99	16.40	6.37683	104.58
XXXXXX	XXXX00	069 - SCOTT DIMO	CK								
08/16/22	8:32a	XXXXXXXXXX00 Lo	one Pine, CA - 93545	Diesel #2	000000	187	995,202	999.99	52.24	6.47397	338.20
08/17/22	6:51a	XXXXXXXXXXX00 Lo	one Pine, CA - 93545	Diesel #2	000000	•	995,202	0.00	32.48	6.47321	210.25
08/22/22	3:05p	XXXXXXXXXX00/Lo	one Pine, CA - 93545	Diesel #2	000000		913,803	999.99	30.41	6.47320	196.85
XXXXXX	XXXOO	82 - LUIS HUERTA	4 '								
08/16/22	4:16p	XXXXXXXXXX00iLo	one Pine, CA - 93545	Regular	000000	•	107,713	0.00	26.82	5.76137	154.52
08/16/22	4:23p	XXXXXXXXXX00/Lo	one Pine, CA - 93545	Diesel #2	000000		107,712	999.99	52.24	6.47397	338.20
08/17/22	3:57p	XXXXXXXXXX00 Lo	one Pine, CA - 93545	Diesel #2	000000	•:	107,712	0.00	52.24	6.47397	338.20
08/17/22	4:02p	XXXXXXXXXX00 Lo	one Pine, CA - 93545	Regular	000000	i)	107,713	0.08	13.10	5.76031	75.46
08/22/22	3:06p	XXXXXXXXXX00 Lo	ne Pine, CA - 93545	Regular	000000	•	107,713	0.00	25.03	5.76109	144.20
08/24/22			dependence, CA 93526		000000	•	107,713	0.00	23.37	5.31151	124.13
08/25/22	3:43p	XXXXXXXXXX00·Lo	ne Pine, CA - 93545	Regular	000000	•0	107,713	0.00	25.15	5.76302	144.94

- FUEL & LUB		Description	BUDUNIT Description OBJECT Description	COUNTY OF INYO THU, SEP 15, 2022, 2:58
FUEL REIMBURSEMENT Net Amount:	091522	Product ID Item Description:	Invoice Number Secondary Ref Encb PO# / Pmt	PROOF PMreq: SFAIRCLO
55 0.000 0.000 60 000 1	EE 61 1			[Open AP Batch Proof] leg: GLloc: PWDjob:
0.00 09/15/2022 0.00 09/15/2022 0.00 0.00 0.00 0.00 UA		Charge Amt Disc Date 1 Duty Amt Ck ID-No 1	Units Set ID Inv Date D: Tax Tax Amt Due Date Ve Tax2 Tax2 Amt Rcv Date Ve	h Proof] job:3253687 J4374
VEND 000000002528 P KOKX, AMY JUSTINE	***************************************	Vendor Address Line(s) Vendor City, State, Zip	Division Code Pay Terms Vendor ID / PEDB Cd / Addr Cd Vendor Name	COUNTY OF INYO PROOF THU, SEP 15, 2022, 2:58 PMreq: SFAIRCLOleg: GLloc: PWDjob:3253687 J4374prog: OH450 <4.13>report id: OHBPROOF
.0000 DS DM 01 OHK SPW NB SFAI 1		Sc/Tf Prep R1/2 Cktp	PTerm Misc	Page 1 : id: OHBPROOF

Set ID: SF22915B System Computed Total: 55.61 User Computed Total: Distribution Total: 55.61 55.61 TOTALS MATCH

Net Total:

55.61

Description GRAND TOTAL:	BUDGET UNIT BUDUNIT Description OBJECT Description	COUNTY OF INYO THU, SEP 15, 2022, 2:
Item DescriptionItem Description Duty Duty Amt Ck ID-No System Computed Total:  Pay Disc Amt Chrg Charge Amt Disc Date Duty Amt Ck ID-No System Computed Total:  55.61 User Computed Total:	Invoice Number Invoice Amt Units Secondary Ref Distribution Amt Tax Encb PO# / Pmt Discount Amt Tax2	COUNTY OF INYO PROOF [Open AP Batch Proof] Set ID: SF22915B Page 2 THU, SEP 15, 2022, 2:58 PMreq: SFAIRCLOleg: GLloc: PWDjob:3253687 J4374prog: OH450 <4.13>report id: OHBPROOF
Vendor Address Line(s) Vendor City, State, Zip 55.61 TOTALS MATOR		Set ID: SF22915B 7 J4374prog: OH450 <4.13>report id: OHBPROOF

GRAND NET TOTAL:

55.61

User Computed Total: Distribution Total:

55.61

TOTALS MATCH

Big Pine CA 93513 101 N. Main Street

12:17:02 PM 09/15/2022 627180612 BIG PINE, CA TOT N MAIN STREET 86867500 HI COUNTRY MARKET

1441SI HTUA INADICE E\0880250 ASIV 9099XXXXXXXXXXXXX

*** KEPRINT *** REPRINT *** REPRINT ***

660'9\$ PRICE/GAL 9,1186 UNLEAD REG

FUEL TOTAL \$ 55.61

*** KEPRINT *** REPRINT *** REPRINT *** 19,82 \$ = JATOT

19.88 \$ CREDIT

**NISA DEBIT** Chip Read

OF01E000000000A : GIA Mode: Issuer

tor details. card, See app Techron Advantage Chevron with a every fill-up at Get rewarded on

according to card issuer agreement. I agree to pay the above total amount

Thank You For Your Bustness!!!

Customer Copy

SLIS SONTOS



**BTAO** 

AMY JUSTINE KOKX

09/22/22

FIFTY FIVE Dollars and SIXTY ONE Cents

яэллоятиоэ - вотіпия утийоэ

[9.99******

	97	Ř	CONTRACT# C1802	28			
	Vendor:	LSC	_V0038	366			
	Address:	1889	York Street		Department:		Transportation nission
		Denv	ver, CO 80206		Budget Unit#:	50460	5
					Object Code#:	<u>5265</u>	
	Length of C	Contra	ct: _April 10, 2018–December 31, 2023 (A	Amendment #2)	Enc. Amount:	\$178,8	387
	Board Orde	er date	d and approved on: March 1, 2016		Date:	06/15/	2022
	•		Signature: Michael Erran  my Shepherd, Auditor-Controller BY:	te BV:	John Hu	16-16	Deputy Deputy
	Approved i	51; A.		V WWW.			Deputy
				RD OF PAYMENTS			
	DE	EPAR	rment only I	AUDITOR ONLY		-	
2/2	Amoun	ıt	Description	Date	Amount		Balance
Y	\$30,000		Please encumber Estimated FY 2021- 2022	4/21/22	30,000.9	<b>3</b> 6	30,000.00
/	\$15,670.00		Invoice # 62031 dated 06/07/2022	JUN 2 2 2022	15,670.0	)C	14,330.00
12	\$7,24	5	Inv#62256 7/7/2022	JUL 2 2 2022	7045.°	O	7085.00
V	\$45,00	00	Pleasencember 22-23		30 20 2		
7-23	\$772	.0	Inv# 62420 8/10/22				
u							u u
		= 7x					
8		-					
0							



LSC Transportation Consultants, Inc. 1889 York St. Denver, CO 80206 303-333-1105

Inyo County Local Transportation Commiss

John Pinckney

P.O. Drawer Q

Independence, CA 93526

Invoice number

62420

Date

08/10/2022

Project T217511 Inyo County Local Roadway

Safety Plan

Project Manager: Gordon R. Shaw

Professional Services rendered through 07/31/2022 Minimusia Mvu UNIV

Professional Fees							
							Billed
					Hours		Amount
Alexandra C. Silve	erman				12.00	80.00	960.00
Genevieve A. Eva	ns				5.50	150.00	825.00
Gordon R. Shaw					18.00	210.00	3,780.00 -
Jeremy LaPorte					18.50	45.00	832.50 -
Sierra M. Brown					11.00	115.00	1,265.00
William C. Suen					0.50	115.00	57.50
			Professi	ional Fees subtota	al 65.50		7,720.00
						Invoice total =	7,720.00
Invoice Summary							
Description				Contract Maximum	Prior Billed	Current Billed	Remaining
Traffic Engineering				69,510.00	22,915.00	7,720.00	38,875.00
			Total	69,510.00	22,915.00	7,720.00	38,875.00
Aging Summary							
Invoice Number	Invoice Date	Outstanding	Current	Over 30	Over 60	Over 90	Over 120
62420	08/10/2022	7,720.00	7,720.00				
	Total	7,720.00	7,720.00	0.00	0.00	0.00	0.00

	CONTRACT# C18028				
Vendor:	LSC Transportation Consultants, Inc.		PEID# V00	3866	
Address:	1889 York Street			al Transportation nmission	
	Denver, CO 80206		Budget Unit#:504	605	i i
			Object Code#: 526	5	
Length of	Contract: _April 10, 2018–December 31, 2023 (Ame	endment #2)	Enc. Amount: \$17	3,887	_
Board Ord	er dated and approved on: March 1, 2016		Date: 06/1	5/2022	
Departmen	t Head Signature: Michael Errante	BY:	V- photock of	Deputy Deputy	
Approved 1	BY: Amy Shepherd, Auditor-Controller BY:	Maluk	little	Deputy	
	RECORD	OF PAYMENTS			
DI	EPARTMENT ONLY	AUDITOR ONLY		·	
Amour	nt Description	Date	Amount	Balance	
\$30,000	Please encumber Estimated FY 2021- 2022	6/21/22	30,000.00	30,000.00	

1/2	Amount	Description	Date	Amount	Balance
Y	\$30,000	Please encumber Estimated FY 2021- 2022	6/21/22	30,000.00	30,000.00
1	\$15,670.00	Invoice # 62031 dated 06/07/2022	JUN 2 2 2022	15,670.00	14,330.00
122	\$7,245	Inv#62256 7/7/2022	JUL 2 2 2022	7045.00	7085.00
<i>V</i>	\$45,000	Pleasencumber 22-23	815/2017	45,000.00	52,085.00
7 23	\$7720_	Inv# 62420 8/10/22	AUG 1 8 2022	7720.00	4488500
	\$7972.50	Inv# 625879/2/22			· )
	_8				
		4			
		-		7	
Ī					V
				n & (T	
Į.					



LSC Transportation Consultants, Inc. 1889 York St.
Denver, CO 80206
303-333-1105

Inyo County Local Transportation Commiss John Pinckney

P.O. Drawer Q

Independence, CA 93526

Invoice number

62587

Date

09/12/2022

Project T217511 Inyo County Local Roadway Safety Plan

Professional Services rendered through 08/26/2022

Project Manager: Gordon R. Shaw

Professi	onal Fees
----------	-----------

	Hours	Rate	Amount
Alexandra C. Silverman	8.50	80.00 √	680.00
Genevieve A. Evans	3.50	150.00 🏑	525.00 🗸
Gordon R. Shaw	25.00	210.00 📝	5,250.00 🗸
Jeremy LaPorte support Shill	3.00	45.00 🗸	135.00 🗸
Jeremy LaPorte รนุกุกประโป Patricia K. Eagan รุงทุกประธาน	19.50	65.00 🗸	1,267 <i>.</i> 50 🗸
William C. Suen	1.00	115.00 V	115.00
Professional I	Fees subtotal 60.50	\ <del></del>	7,972.50

Invoice total 7,972.50

Invoice Summary

Description		Contract Maximum	Prior Billed	Current Billed	Remaining
Traffic Engineering		69,510.00	30,635.00	7,972.50	30,902.50
	Total	69,510.00	30,635.00	7,972.50	30,902.50

### **Aging Summary**

Invoice Number	Invoice Date	Outstanding	Current	Over 30	Over 60	Over 90	Over 120
62587	09/12/2022	7,972.50	7,972.50				
	Total	7.972.50	7.972.50	0.00	0.00	0.00	0.00

### PRICE PAIGE & COMPANY

Accountancy Corporation 570 N. Magnolia Avenue, Suite 100 Clovis, CA 93611

Phone: (559) 299-9540

Fax: (559) 299-2344

Email: ppc@ppcpas.com

Website: www.ppcpas.com

Amy Shepherd County of Inyo - Local Transportation Commission PO Box Drawer R Independence, CA 93526

Invoice:

22410

Invoice Date:

08/31/22

Due Date:

Due upon receipt

Client ID:

**INYOLTC** 

### For professional services rendered:

Work in progress on the June 30, 2021 audited financial statements.

880.00

Invoice Total

\$880.00

Beginning Balance

\$0.00

Invoices

880.00

Amount Due

\$880.00

	CONTRACT# C18028		
Vendor:	LSC Transportation Consultants, Inc.	PEID#	V003866
Address:	1889 York Street	Department:	Local Transportation Commission
	Denver, CO 80206	Budget Unit#:	504605
		Object Code#:	5265
Length of	Contract: April 10, 2018–December 31, 2023 (Amendme	nt #2) Enc. Amount:	\$178,887
Board Ord	er dated and approved on: March 1, 2016	Date:	06/15/2022
Departmen	t Head Signature: Michael Errante	BY: Anthu	Make Deputy
Approved 1	BY: Amy Shepherd, Auditor-Controller BY:	HUV SIMIL	Deputy
	RECORD OF P.	AYMENTS	

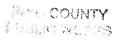
	DEPART	TMENT ONLY	AUDITOR ONLY		<u>ā</u>
12	Amount	Description	Date	Amount	Balance
Y	\$30,000	Please encumber Estimated FY 2021- 2022	6/21/22	30,000.00	30,000.00
	\$15,670.00	Invoice # 62031 dated 06/07/2022	JUN 2 2 2022	15,670.00	14,330.00
2/12	\$7,245	Inv#62256 7/7/2022	JUL 2 2 2022	7045.00	7085.00
ν	\$45,000	Pleasencumber 22-23	819202	45,000.00	52,085.00
22-23	\$7720_	Inv# 62420 8/10/22	AUG 1 8 2022	7720.to	44,36500
	\$7972.50	Inv# 625879/2/22	SEP 1 9 2022	7972.50	36,392.50
	\$1440.00	Inv# 62576 9/2/22			
	- x				
		×			
}					
			of ing		
				17	
L					





SEP 1 6 2022

LSC Transportation Consultants, Inc. 1889 York St. Denver, CO 80206 303-333-1105



Inyo County Local Transportation Commiss

Justine Kokx

P.O. Drawer Q

Independence, CA 93526

Invoice number

62576

Date

09/12/2022

Project T217510 Inyo County 2023 Regional **Transportation Plan Update** 

Professional Services rendered through 08/26/2022 Project Manager: Genevieve A. Evans

**Professional Fees** 

Genevieve A. Evans A Sociate

Billed Hours Rate Amount 9.00 160.00 V 1,440.00

Invoice total

1,440.00

**Invoice Summary** 

Description		Contract Maximum	Prior Billed	Current Billed	Remaining
Transit		45,097.00	0.00	1,440.00	43,657.00
	Total	45,097.00	0.00	1,440.00	43,657.00

**Aging Summary** 

Invoice Number	Invoice Date	Outstanding	Current	Over 30	Over 60	Over 90	Over 120
62576	09/12/2022	1,440.00	1,440.00				
	Total	1,440.00	1,440.00	0.00	0.00	0.00	0.00

023200-5311 BUILDING & SAFETY GENERAL OPERATING	* * * WARN	011500-5311 PUBLIC WORKS GENERAL OPER		BUDGET UNIT BUDUNIT D OBJECT D	COUNTY OF INYO THU, JUL 28, 2022,
023200-5311 BUILDING & SAFETY GENERAL OPERATING EXPENS	INTO COUNTY 2 0.00 UA SAN FRANCISCO, CA 94105  Net Amount: 40.00 40.00  ** WARNING * * * DATA EXCEPTION =====> WARN: 011500-5100 (BUDG/OBJT) over 22 WORKING by 112,345.00 (-112,305.00). [0,2]	011500-5311 PUBLIC WORKS GENERAL OPERATING EXPENS	Description	T Description Description	
37 JE	TA EX		75	E S E D	04 AM
378008 JF, TS, CT	Ne CEPTI	378008 TD, NF, J	Product ID Item Descri	voice conda cb PO	re P
H	Net Amount:  Net Amount:  EXCEPTION =====>	378008 TD, NF, JP, GW, EF	Product ID  Them DescriptionItem Description Duty	Invoice Number Secondary Ref Encb PO# / Pmt	PROOF [Open AP Batch Proof] Set ID: MC22726B Page 1 8:04 AMreq: MCHAPMANleg: GLloc: PWDjob:3218792 J3222prog: OH450 <4.13>report id: OHBPROOF
	WARN		Ite	Dis	AN1
	: 0115		Pay Disc Item Descrip	Invoice Amt Distribution Amt Discount Amt	eg: GI
80.00 24.00	40. 500-51	40.00 0.00 0.00	Pay Disc Amt Description	Invoice Pibution Piscount P	2]
80.00 1 24.00	.00 (E	0.000	unt Chrg	Amt Uni Amt Tax Amt Tax	)pen A
	NDG/c		ıty	Units Tax Tax2	[Open AP Batch Proof] loc: PWDjob:
ĸ	BJT)	<u>z</u>	Cha D	⊢∃ _	ch Pr
MC22726B	0.0	MC22726B 0.00 0.00 0.00	Charge Amt Duty Amt	Set ID Tax Amt Tax2 Amt	oof] job:32
5B 07/	00 UA 22 WOF	2726B 07/ 0.00 08/ 0.00	nt Dis	ID Inv	218792
09/20 01/20	KING	07/09/2022 VEND 08/01/2022 V005 CLIC 282	Disc Date Ck ID-No	NV Date Ne Date	. Ј322
22 VE	SA by 11	22 VE 22 VO 22 CI 28			2
726B 07/09/2022 VEND 0.00 08/01/2022 V005561	SAN FRANCISCO, CA 94105 112,345.00 (-112,305.00	2726B 07/09/2022 VEND 0.00 08/01/2022 V005561 P 0.00 CLICKTIME 0.00 282 SECOND STREET 4TH FLOOR	Vendor Address Line(s) Vendor City, State, Zip	Division Code Pay Terms Vendor ID / PEDB Cd / Addr Cd Vendor Name	Set ID: MC22726B prog: OH450 <4
<b>S</b>	NCISC	OND S	Addre City,	n Cod	MC22 OH45
Ы	o, CA -112,3	PREET	ss Lir State	e Pa PEDB (	726B 0 <4.3
	94105	4TH E	ne(s)	ay Ter Cd / A	L3>
	0) . [0	육		ms ddr c	eport
AP .000	,2]	AP CHK	R1		id.
0	٢	NB 00 I	Sc/Tf Pre R1/2 Ckt	PTerm S Misc P	Pag OHBPR
DS DS		DS 01 BLDG SFAI	Cktp	Stat	e 1 00F
				0	\ \

504605-5311 TRANSPORTATION & PLANNIN J. KOKX GENERAL OPERATING EXPENS INYO CO	150100-5311 BISHOP AIRPORT GENERAL OPERATING EXPENS	GENERAL OPERATING EXPENS
378008 J. KOKX INYO COUNTY 2 Net Amount:	378008 A. HELMS INYO COUNTY 2 Net Amount:	INYO COUNTY 2 Net Amount:
80.00 1 8.00 0.00 0.00	80.00 1 8.00 0.00 0.00	0.00 0.00 24.00
MC22726B 07/09/2022 VEND 0.00 08/01/2022 V005561 0.00 CLICKTI 0.00 282 SEC 0.00 UA SAN FRA	MC22726B 07/09/2022 VEND 0.00 08/01/2022 V005561 0.00 CLICKTIME 0.00 282 SECOND 0.00 SAN FRANCI	0.00 0.00 0.00 UA
P OND STREET 4TH FLOOR NCISCO, CA 94105	P STREET 4TH FLOOR SCO, CA 94105	CLICKTIME 282 SECOND STREET 4TH FLOOR SAN FRANCISCO, CA 94105
.0000 DS AP 01 CHK BLDG NB SFAI	.0000 DS AP 01 CHK BLDG NB SFAI	CHK BLDG NB CBRO 2

maday D

Net Total:

80.00

Set ID:

MC22726B

System Computed Total:

80.00

User Computed Total:
Distribution Total:

TOTALS MATCH

29/33

Description GRAND TOTAL:	BUDGET UNIT BUDUNIT Description OBJECT Description	COUNTY OF INYO FHU, FUL 28, 2022, 8:0
Product ID Pay Disc Amt Chrg Item DescriptionItem Description Duty  System Computed Total: 80.00	Invoice Number Invoice Amt Units Secondary Ref Distribution Amt Tax Encb PO# / Pmt Discount Amt Tax2	PROOF [Open AP B AMreq: MCHAPMANleg: GLloc: PWD
Charge Amt Disc Date Duty Amt Ck ID-No User Computed Total:	Set ID Inv Date Tax Amt Due Date Tax2 Amt Rcv Date	COUNTY OF INYO PROOF PROOF [Open AP Batch Proof] Set ID: MC22726B Page 2 IHU, באן 28, 2022, 8:04 AMreq: MCHAPMANleg: GLloc: PWDjob:3218792 J3222prog: OH450 <4.13>report id: OHBPROOF
Sc/Tf Prep R1/2 Cktp	PTerm Stat r Cd Misc Post PType Sec	Page 2 ort id: OHBPROOF

GRAND NET TOTAL:

80.00

Distribution Total:

80.00

# Payable Transactions by Vendor

		i							
	952.00	d 	Grand						
	952.00				CKTIME	Total CLICKTIME			
	80.00	PD	06/23/2022	004285		06/20/2022 06/23/2022 INYO COUNTY 2	06/20/2022 06/23/	06/09/2022	<u>375623</u>
	80.00	PD	00427507 05/25/2022	004275		2022 INYO COUNTY 2	05/24/2022 05/25/2022	05/13/2022	373260
	80.00	PD	00426379 04/26/2022	004263		2022 INYO COUNTY 2	04/21/2022 04/26/2022	04/14/2022	370868
	88.00	PD	14 03/30/2022	00425314				03/10/2022	368504
	88.00	PD	17 03/09/2022	00424517		2022 INYO COUNTY 2	03/07/2022 03/09/2022	01/13/2022	363748
	88.00	PD	50 03/01/2022	00424150		2022 INYO COUNTY 2 / MO. SUB		02/10/2022	366116
	88.00	PD	27 12/22/2021	00422027		12/22/2021 INYO COUNTY 2 / MO. SUB	12/20/2021 12/22/	12/09/2021	<u>361351</u>
	80.00	PD	39 11/19/2021	00420939		2021 INYO COUNTY 2 / MO. SUB	11/16/2021 11/19/2021	11/12/2021	359007
MONTHLY SUB	72.00	PD	84 10/22/2021	00419984		2021 INYO COUNTY 2	10/21/2021 10/22/2021	10/14/2021	356644
WEB TIMESHEET	64.00	PD	58 09/20/2021	00418658				09/09/2021	354284
WEB TIMESHEET	72.00	PD	60 08/19/2021	00417560		2021 INYO COUNTY PUBLIC WORKS	_	08/11/2021	351922
WEB TIMESHEET	72.00	PD	44 07/21/2021	00416444		07/21/2021 INYO COUNTY PUBLIC WORKS	_	07/14/2021	349561
							E	CLICKTIME	V005561
Reference	Amount	Status	Date	Check #	R# PO#	e Description PR	Date Date	Date	Number
Secondary			Check			e	Post Due	Invoice	Invoice

User: MCHAPMAN
Report: AP_Payables_by_Vendor



# **INVOICE**

Clicktime.com, Inc. 282 Second Street, 4th Floor San Francisco, CA 94105

Bill to:

Inyo County 2 Justine Kokx PO Drawer Q Independence, CA 93526 USA ok to port 1/11/2020

Date

Invoice No.

7/9/2022

378008

Date	Description		Amount
7/7/2022	ClickTime Monthly Subscription for ClickTime for Non-Profits 6/7/2022 - 7/6/2022 10 users (average) @ \$8.00 per user		\$80.00
		Sales Tax	\$0.00
	1	TOTAL	\$80.00

011508 40.00 033300 24.00 504605 8.00 150100 8.00

nyo County 2 ustine Kokx PO Drawer Q ndependence, CA 93526	Invoice Date: 7/9/2022 Invoice Number:	Pay this invoice by credit card.	
JSA	378008	Card Number	Expiration
Amount Due: <b>\$80.00</b>	Date Due: 8/8/2022	Name as it appears on the card	
		Card Billing Address	
Payment Enclosed:		Authorized Signature	
Check Number:		Authorized Signature	

Please send payment to: ClickTime.com, Inc. 282 Second Street, 4th Floor San Francisco, CA 94105

For fastest service, please send billing inquiries to billing@clicktime.com.
Our phone number is (415) 684-1180, fax (415) 684-1099
Has your address changed? Please include a note with your payment.

Personal Company

Dashboard

Timesheets

Time Off

Reports

More

People

Em

Search		8	
Full Name P	erformance Report	Email Address	Security
Ashley Helms 150100	Performance	ahelms@inyocounty.us	Administrator
$\checkmark$ Cindy Truelsen $023200$	Performance	ctruelsen@inyocounty.us	Standard Use
Elsa Fitch $0 1 \le 0^{0}$	Performance	efitch@inyocounty.us	Administrator
Greg Waters 011500	Performance	gwaters@inyocounty.us	Manager
√James Feeney 023200	Performance	jfeeney@inyocounty.us	Standard Use
John Pinckney 0 11500	Performance	jpinckney@inyocounty.us	Administrator
✓ Justine Kokx 504605	Performance	jkokx@inyocounty.us	Administrator
Nolan Ferguson 011500	Performance	nferguson@inyocounty.us	Manager
Travis Dean 01500	Performance	tdean@inyocounty.us	Administrator
Tyson Sparrow 02320	Performance	tsparrow@inyocounty.us	Standard User

PAGE 1 OF 1

show 50 → Rows

© 1999-2022 Clicktime.com, Inc.

≺ Refer a friend

Ĭ

504605-5311 TRANSPORTATION & PLANNIN GENERAL OPERATING EXPENS	150100-5311 BISHOP AIRPORT GENERAL OPERATING EXPENS	023200-5311 BUILDING & SAFETY GENERAL OPERATING EXPENS	311 ORKS OPERATING EXPENS RNING * * * DATA	COUNTY OF INYO  MON, AUG 15, 2022, 4:48  BUDGET UNIT  BUDUNIT Description  OBJECT Description
380397 J. KOKX INYO COUNTY 2 Net Amount:	380397 A. HELMS INYO COUNTY 2 Net Amount:	380397 JF,TS,CT INYO COUNTY 2 Net Amount:	TD, NE, JP, GW, EF, D  INYO COUNTY 2  Net Amount:  EXCEPTION =====> WARN:	ANleg Disti I
80.00 1 0.00 0.00	80,00 1 8,00 0,00 0,00	80.00 1 24.00 0.00 0.00	80,00 1 MC228 48.00 0 0.00 0 0,00 0 0,00 0 048.00 (BUDG/OBJT) over	[Open AP Batchloc: PWDice Amt Units ion Amt Tax unt Amt Tax2 isc Amt Chrg cription Duty
MC22815C 08/12/2022 0.00 08/03/2022 0.00 0.00 0.00 0.00 UA	MC22815C 08/12/2022 0.00 08/03/2022 0.00 0.00 0.00 0.00 UA	MC22815C 08/12/2022 0.00 08/03/2022 0.00 0.00 0.00 0.00 UA	15C 08/12/20 .00 08/03/20 .00 UA .00 UA	3097 J216 Inv Date Due Date RCV Date Disc Date Ck ID-No
VEND V005561 P CLICKTIME 282 SECOND STREET 4TH FLOOR SAN FRANCISCO, CA 94105	VEND V005561 P CLICKTIME 282 SECOND STREET 4TH FLOOR SAN FRANCISCO, CA 94105	VEND V005561 P CLICKTIME 282 SECOND STREET 4TH FLOOR SAN FRANCISCO, CA 94105	VEND VOO5561 P CLICKTIME 282 SECOND STREET 4TH FLOOR SAN FRANCISCO, CA 94105 105,439.83 (-105,391.83). [0	Set ID: MC22815C Page 1prog: OH450 <4.13>report id: OHBPROOF  Division Code Pay Terms PTerm Stat Vendor ID / PEDB Cd / Addr Cd Misc Post Vendor Name  Vendor Address Line(s)  Vendor City, State, Zip  R1/2 Cktp
.0000 DS AP 01 CHK BLDG NB SFAI	AP .0000 DS 01 CHK BLDG NB SFAI	AP .0000 DS 01 CHK BLDG NB CBRO	AP CHK BLDG NB SFAI	Page 1 id: OHBPROOF  PTerm Stat  Misc Post  PType Sec  Sc/Tf Prep  R1/2 Cktp

roughy IS

Set ID:

MC22815C

System Computed Total:

88.00

User Computed Total:
Distribution Total:

TOTALS MATCH

Net Total:

88.00

30/03

	GRA	BUDGET BUDUNI OBJECT	COU
	ND TO	BUDGET UNIT BUDUNIT DO OBJECT DO	NTY (
	De GRAND TOTAL:	=	COUNTY OF INYO MON, AUG 15, 20
	Description L:	NIT Description Description	YO 2022
	ption	ption	2, 4
	i	파 Ħ 10 ㅂ	:48 E
	tem 1	Invoice Number Secondary Ref Encb PO# / Pmt Product In	MG
	ystem	ce Nu dary PO# /	PROOF
	Item Description	mber Ref Pmt	E MCHAI
	DescriptionItem Des	Đ	MAN
	-Item Descr	istri Di	-leg:
	escri	nvoic butic	GL -
	ption		1 do]
	Item DescriptionItem Description Duty  System Computed Total:  88.00	Invoice Amt Units Distribution Amt Tax Discount Amt Tax2 Pay Disc Amt Chro	en AP
	00	12 %	Batc WD
Dis	Use	H H H	COUNTY OF INYO PROOF PROOF [Open AP Batch Proof] MON, AUG 15, 2022, 4:48 PMreq: MCHAPMANleg: GLloc: PWDjob:3233097 J216
Distribution Total:	Duty Amt Ck ID-No  Ser Computed Total:	Set ID Tax Amt Tax2 Amt	of] ob:32
tion	it C)		33097
Tota	t ID-J	Inv Date Due Date Rcv Date	7 J21
	(a.e. 1)		6S
	Vendor Address Line(s) Vendor City, State, Zip  88.00 TOTA	Division Co Vendor ID / Vendor Name	Set ID: MC22815C prog: OH450 <4
88.00	City, 88.00	on Co	OH OH
.00	7, St	ode / PED	22815 150 <
	ate,	Pay B Cd	C 4.13>
	Zip	Terms / Ado	rep
	City, State, Zip  88.00 TOTALS MATCH	Division Code Pay Terms Vendor ID / PEDB Cd / Addr Cd Vendor Name	Set ID: MC22815C prog: OH450 <4.13>report id: OHBPROOF
	R1/2		id: 0
	2 Cktp	10 3	Page (
	# t @	CRE	OF OF

88.00

GRAND NET TOTAL:

Ve 	MC CC
Vendor ID 	COUNTY OF INYO MON, AUG 15, 2022,
INV 380397	2022,
)7	4:48
11 11 11 11	PM1
Distri	PROOF
cibutio	CHAPMAI
Distribution Tot	Nleg
Invoic	: GL
е Али	[Open
80.00	Open AP Batch Proof
First	ch Pro
First Record Records	PROOF [Open AP Batch Proof] 4:48 PMreq: MCHAPMANleg: GLloc: PWDjob:3233097
d Rec	3097 5
cords	7216
	Set II
	Set ID: MC22815C prog: OH450 <4
	2815C
	L3>r
	Set ID: MC22815C 7 J216prog: OH450 <4.13>report id: OHBPROOF
	id: OH
	Page 3 BPROOF



Clicktime.com, Inc. 282 Second Street, 4th Floor San Francisco, CA 94105

## INVOICE

Bill to:

Inyo County 2 Justine Kokx PO Drawer Q Independence, CA 93526 USA Date

Invoice No.

8/12/2022

380397

Date	Description		Amount
8/7/2022	ClickTime Monthly Subscription for ClickTime for Non-Profits 7/7/2022 - 8/6/2022 11 users (average) @ \$8.00 per user		\$88.00
		Sales Tax	\$0.00
		TOTAL	\$88.00

OK phas Shahow

	Please return this portion with	n your payment	
nyo County 2 ustine Kokx O Drawer Q dependence, CA 93526	Invoice Date: 8/12/2022 Invoice Number:	Pay this invoice by credit card.	This invoice only  Automatically every month
SA	380397	Card Number	Expiration
Amount Due: \$88.00	Date Due: <b>9/11/2022</b>	Name as it appears on the card	
		Card Billing Address	
Payment Enclosed:			
Check Number:		Authorized Signature	

Please send payment to: ClickTime.com, Inc. 282 Second Street, 4th Floor San Francisco, CA 94105

For fastest service, please send billing inquiries to billing@clicktime.com.
Our phone number is (415) 684-1180, fax (415) 684-1099
Has your address changed? Please include a note with your payment.

Personal Company

Dashboard

Timesheets

Time Off

Reports

More

People

Em

Search

Full Name	Performance Report	Email Address	Security
Ashley Helms 150100	Performance	ahelms@inyocounty.us	Administrator
Cindy Truelsen V023200	Performance	ctruelsen@inyocounty.us	Standard User
Don Gockley OTSOTOP	N Performance	dgockley@inyocounty.us	Standard User
Elsa Fitch PW /	Performance	efitch@inyocounty.us	Manager
Greg Waters ( WV	Performance	gwaters@inyocounty.us	Manager
James Feeney \$ 23 200	Performance	jfeeney@inyocounty.us	Standard User
John Pinckney PWV	Performance	jpinckney@inyocounty.us	Administrator
Justine Kokx 🗸 SU460 S	Performance	jkokx@inyocounty.us	Administrator
Nolan Ferguson PW /	Performance	nferguson@inyocounty.us	Standard User
Travis Dean PW /	Performance	tdean@inyocounty.us	Manager
Tyson Sparrow 623200	Performance	tsparrow@inyocounty.us	Standard User

PAGE 1 OF 1

SHOW 50 ▼ ROWS

© 1999-2022 Clicktime.com, Inc.

Refer a friend

# Activity Summary by Person

Date Range: 7/1/2022 - 7/31/2022



Employee	Activity		Hours	Amount
Justine Kokx				
	100.1 - LTC - COMPLIANCE & OVERSIGHT 100.1		7.00	\$523.95
	110.1 - LTC-OWP 110.1		2.00	\$149.70
	1500 - LRSP GRANT 4กก (		6.50	\$486.53
	300.1 - LTC - ADMINISTER TRANSIT 300.1		3.00	\$224.55
	400.1 - LTC - PROJECT DEV. & MONITORING 400.1		110.00	\$8,233.50
	500.1 - LTC - COORD & REGIONAL PLANNING 500.1		11.00	\$823.35
		Total	139.50	\$10,441.58
		Grand Total	139.50	\$10,441.58

# Activity Summary by Person

Date Range: 8/1/2022 - 8/31/2022



Employee	Activity		Hours	Amount
Justine Kokx				
	100.1 - LTC - COMPLIANCE & OVERSIGHT 100.1		49.50	\$3,705.08
	110.1 - LTC-OWP 110.1		10.00	\$748.50
	1500 - LRSP GRANT 400 , (		5.00	\$374.25
	300.1 - LTC - ADMINISTER TRANSIT 300.1		12.00	\$898.20
	400.1 - LTC - PROJECT DEV. & MONITORING 400.1		68.00	\$5,089.80
	400.1A - LTC - LRSP DEV. & MONITORING 400.1A		2.00	\$149.70
	400.1B - Administer Clean California Grant		0.50	\$37.43
	500.1 - LTC - COORD & REGIONAL PLANNING 500.1		4.00	\$299.40
	700.1 - LTC-Planning, Programming & Monitoring		7.00	\$523.95
		Total	158.00	\$11,826.30
		Grand Total	158.00	\$11,826.30

# Activity Summary by Person

Date Range: 9/1/2022 - 9/30/2022



Employee	Activity		Hours	Amount
Justine Kokx				
	100.1 - LTC - COMPLIANCE & OVERSIGHT 100.1		46.00	\$3,443.10
	110.1 - LTC-OWP 110.1		10.00	\$748.50
	400.1 - LTC - PROJECT DEV. & MONITORING 400.1		54.00	\$4,041.90
	400.1A - LTC - LRSP DEV. & MONITORING 400.1A		2.00	\$149.70
	500.1 - LTC - COORD & REGIONAL PLANNING 500.1		3.00	\$224.55
	700.1 - LTC-Planning, Programming & Monitoring		3.00	\$224.55
		Total	118.00	\$8,832.30
		Grand Total	118.00	\$8,832.30

COUNTY OF INYO Verbose [Account Directors' Report with Encumbrance] 07/01/2022-07/31/2022 Page 1 TUE, OCT 11, 2022, 9:05 AM --req: JKOKX-----leg: GL ----loc: PWD------job;3268898 J2790----prog: GL508 <1.73>--report id: GLPDEF01

SORT ORDER: OBJECT within NEW OBJ within BUDUNIT within FUND

SELECT BUDGET UNIT: 504605; OBJECT: 5001-5043 BUDGET: WORKING; OBJECT and Budgets shown July 2022 Salf Boxs

5022	5021	5021	5012	5012	5005	5005	5004	5004	5003	5003	5001		OBJECT	5440	FUND	popular.
PERS RETIREMENT 2 PERS - Emplo 2 PERS - Regul. 2 PERS - Speci. 2 PERS on PERS JE 7/01 PAYROLL 2 PERS - Emplo 2 PERS - Regul. 2 PERS - Regul. 2 PERS - Speci.	SOCIAL SECURITY	RETIREMENT & SOC 2 FICA-Employr 2 MEDI-Employr JE 7/01 PAYROLL 2 FICA-Employr 2 MEDI-Employr JE 7/15 PAYROLL 2 FICA-Employr 2 FICA-Employr 2 MEDI-Employr	PART TIME EM	PART TIME EM	HOLIDAY OVER	HOLIDAY OVER	STANDBY TIME	STANDBY TIME	OVERTIME	OVERTIME	SALARIED EMP	SALARIED 3 TRANS JE 7/01 P 3 TRANS JE 7/15 P 3 TRANS	OBJECT Tra	TRANSPORTATION	FUND Titl	WORNING, OBOECT
Employer S Regular Pa Special Pa PERS INYO YROLL ACCR Employer S Regular Pa Special Pa	YTIS	SHRM SHRM SHRM ACCR SHRM SHRM SHRM SHRM SHRM SHRM	EMPLOYEES	EMPLOYEES	OVERTIME	OVERTIME					EMPLOYEES	TRS ACC TRS ACC	ns Desc.	βn	le	alia
07/01/22 07/01/22 07/01/22 07/01/22 07/01/22 07/01/22 07/01/22 07/15/22 07/15/22	NEW OBJ	07/01/22 07/01/22 07/01/22 07/01/22 07/15/22 07/15/22 07/15/22 07/15/22 07/29/22	NEW OBJ	07/01/22	NEW OBJ	07/01/22	NEW OBJ	07/01/22	NEW OBJ	07/01/22	NEW OBJ	222222	Date	PLANNING TRST		panders silveit
Prior 02130DP 02130DP 02130DP 02130DP 100PYACCRUAL0701 02140DP 02140DP 02140DP	TOTAL*	Prior 02130DP 02130DP 100PYACCRUAL0701 02140DP 02140DP 60PYACCRUAL0715 02150DP 02150DP	TOTAL*	Prior	TOTAL*	Prior	TOTAL*	Prior	TOTAL*	Prior	TOTAL*	ior 130DP 0PYACCRUAL0701 140DP PYACCRUAL0715	Primary Ref.	504605	BUDUNIT	WII
506.52 209.05 8.53 15.23 -739.33 508.75 212.25	588.28*	0.00 309.13 72.29 -381.42 319.04 74.61 -236.18 349.15 81.66	0.00*	0.00	0.00*	0.00	0.00*	0.00	0.00*	0.00	7,932.61*	5,182.4 -5,182.4 -5,339.1 -3,203.4 5,796.9	1	TRANSPORTATION &	BUDUNIT Title	
0.00	0.00*	0.00	0.00*	0.00	0.00*	0.00	0.00*	0.00	0.00*	0.00	0.00*	0.00	ances	PLANNING		
0.00	588.28*	0.00	0.00*	0.00	0.00*	0.00	0.00*	0.00	0.00*	0.00	7,932.61*	0.00	to Date	TRS	Acco.	c
22,407.00	13,050.00*	13,050.00	*		1,000.00*	1,000.00	*		2,000.00*	2,000.00	170,388.00*	170,388.00	Budget	WORKING	Account Director	
22,407.00	12,461.72	13,050.00			1,000.00 *	1,000.00			2,000.00 *	2,000.00	162,455.39 *	170,388.00	Acct-To-Date	Budget Minus		
	* 4.5				*				*		* 4.7		Budget Note	o⁄⁄•		

COUNTY OF INYO Verbose [Account Directors' Report with Encumbrance] 07/01/2022-07/31/2022 Page 2 TUE, OCT 11, 2022, 9:05 AM --req: JKOKX-----leg: GL ----loc: PWD------job:3268898 J2790----prog: GL508 <1.73>--report id: GLPDEF01

SORT ORDER: OBJECT within NEW OBJ within BUDUNIT within FUND SELECT BUDGET UNIT: 504605; OBJECT: 5001-5043 BUDGET: WORKING; OBJECT and Budgets shown

12.5	268,012.10 *	306,443.00*	38,430.90*	0.00*	38,430.90*			* TOTAL EXPENSES **	*
		*	0.00*	0.00*	0.00*	TOTAL*	NEW OBJ	OTHER BENEFITS	5043 0
			0.00	0.00	0.00	Prior	07/01/22	OTHER BENEFITS	5043 0
		*	0.00*	0.00*	0.00*	TOTAL*	NEW OBJ	SICK LEAVE BUY OUT	5042 S
			0.00	0.00	0.00	Prior	07/01/22	SICK LEAVE BUY OUT	5042 S
3.7	1,787.14 *	1,855.00*	67.86*	0.00*	67.86*	TOTAL*	NEW OBJ	DISABILITY INSURANCE	5032 D
	1,855.00	1,855.00	0.00	0.00	0.00 44.50 -44.50 45.52 -27.30 49.64	Prior 02130DP 100PYACCRUAL0701 02140DP 60PYACCRUAL0715 02150DP	07/01/22 07/01/22 07/01/22 07/15/22 07/15/22 07/15/22	DISABILITY INSURANCE 2 CTY Disability IN JE 7/01 PAYROLL ACCR 2 CTY Disability IN JE 7/15 PAYROLL ACCR CTY Disability IN	5032 2 2 2 2 2
6.7	30,897.49 *	33,109.00*	2,211.51*	0.00*	2,211.51*	TOTAL*	NEW OBJ	MEDICAL INSURANCE	5031 M
	33,109.00	33,109.00	0.00	0.00	2,089.00 93.00 23.25 6.26	Prior 02130DP 02130DP 02130DP 02130DP	07/01/22 07/01/22 07/01/22 07/01/22 07/01/22 07/01/22	EDICAL INSURANCE HEALTH INS CHOICE Dental Insurance Vision Insurance Life Insurance	5031 ME 2 2 2 2 2 2 2
	36,552.00 *	36,552.00*	0.00*	0.00*	6.00*	TOTAL*	NEW OBJ	RETIREE HEALTH BENEF	5025 R
	36,552.00	36,552.00	0.00	0.00	\dol_{\text{8}}	Prior	07/01/22	RETIREE HEALTH BENEF	5025 R
100.0	0.00 *	26,082.00*	26,082.00*	0.00*	26,082.00*	TOTAL*	NEW OBJ	RETIREMENT-UNFUND LI	5024 R
	26,082.00	26,082.00	0.00	0.00	26,082,00	Prior PULPY72922	07/01/22 07/29/22	ETIREMENT-UNFUNDED E PERS UNFUNDED LIA	5024 RE JE
6.9	20,858.36 *	22,407.00*	1,548.64*	0.00*	1,548.64*	TOTAL*	NEW OBJ	ERS RETIREMENT	5022 P
					15.46 551.93 225.91 9.22 16.46	02140DP 02150DP 02150DP 02150DP 02150DP	/22 /22 /22	S La V	N N N N N
Budget Note	Acct-To-Date B	Budget	to Date	Encumbrances	Expense Encu	Primary Ref.	Date	OBJECT Trans Desc.	OBJECT O
e D h		WORKING	TRST	& PLANNING	TRANSPORTATION	504605	LANNING TRST	TRANSPORTATION & PLA	5440 T
		Account Director	Acco		UDUNIT Titl	BUDUNIT		FUND Title	
						WII	punders silvaii	WORKENS, OBOECT AND D	DODGE . WO

SORT ORDER: OBJECT within NEW OBJ within BUDUNIT within FUND SELECT BUDGET UNIT: 504605; OBJECT: 5001-5043 BUDGET: WORKING; OBJECT and Budgets shown

	OBJECT	5440	FUND
TRANSPOF	OBJECT	TRANSPOR	FUND
RTATION & PLA	Trans Desc.	TRANSPORTATION & PLANNING TRST 504605	FUND Title
FUND	Date	NING TRST	
TRANSPORTATION & PLA FUND EXPENSE TOTAL*	Primary Ref.	504605	BUDUNIT
38,430.90*	Expense	TRANSPORTAI	BUDUNIT Title
	Encumb	TRANSPORTATION & PLANNING TRST	.tle
38,430.90	to Date	JG TRST	0 0 11 11 11
0.00* 38,430.90* 306,443.00* 268,012.10 * 12.5	Budget	1	Account Director
268,012.10 *	Acct-To-Date Budget Note		
12.5		o h	

COUNTY OF INYO Verbose [Account Directors' Report with Encumbrance] 08/01/2022-08/31/2022 Page 1 TUE, OCT 11, 2022, 9:06 AM --req: JKOKX-----leg: GL ----loc: PWD------job:3268899 J2791----prog: GL508 <1.73>--report id: GLPDEF01

0.00 * 100.0	*	26,082.00*	26,082.00*	0.00*	26,082.00*	NEW OBJ TOTAL*	RETIREMENT-UNFUND LI	5024
T00.0		20,002.0	•		1000	0/0+/40 #++	F FIXERED IN F ONE ON DE	1
	0	26.082 00	26.082.00	0_00	26.082	08/01/22 Prior	RETIREMENT-UNFUNDED	5024
19,251.32 * 14.1		22,407.00*	3,155.68*	0.00*	3,155.68*	NEW OBJ TOTAL*	PERS RETIREMENT	5022
			2	Ho. Log/		08/12/22 02160DP 08/12/22 02160DP 08/12/22 02160DP 08/26/22 02170DP 08/26/22 02170DP 08/26/22 02170DP 08/26/22 02170DP	A H H H H H H H H H H H H H H H H H H H	
20,858.36 6.9		22,407.00	1,548.64	0.00	1,548.64 551.93	/01/22 /12/22	দ	5022
11,603.32 * 11.1		13,050.00*	1,446.68*	0.00*	1,446.68*	NEW OBJ TOTAL*	SOCIAL SECURITY	5021
			0	858,40	81.35 347.85 81.35	08/12/22 02160DP 08/26/22 02170DP 08/26/22 02170DP	EDI-Employr SHRM ICA-Employr SHRM EDI-Employr SHRM	
12,461.72 4.5		13,050.00	588, 28	0.00	588.28 347.85	/01/22 /12/22	TIREMENT & SOCIAL	5021
	*		0.00*	0.00*	0.00*	NEW OBJ TOTAL*	PART TIME EMPLOYEES	5012
			0.00	0.00	0.00	08/01/22 Prior	PART TIME EMPLOYEES	5012
1,000.00 *		1,000.00*	0.00*	0.00*	0.00*	NEW OBJ TOTAL*	HOLIDAY OVERTIME	5005
1,000.00		1,000.00	0.00	0.00	0.00	08/01/22 Prior	HOLIDAY OVERTIME	5005
	*		0.00*	0.00*	0.00*	NEW OBJ TOTAL*	STANDBY TIME	5004
			0,00	0.00	0.00	08/01/22 Prior	STANDBY TIME	5004
2,000.00 *		2,000.00*	0.00*	0.00*	0.00*	NEW OBJ TOTAL*	OVERTIME	5003
2,000.00		2,000.00	0.00	0.00	0.00	08/01/22 Prior	OVERTIME	5003
150,861.47 * 11.5		170,388.00*	19,526.53*	0.00*	19,526.53*	NEW OBJ TOTAL*	SALARIED EMPLOYEES	5001
162,455.39 4.7	1	170,388.00	97, 932.61	0.00	7,932.61 5,796.96 5,796.96	08/01/22 Prior 08/12/22 02160DP 08/26/22 02170DP	SALARIED EMPLOYEES 3 TRANS & PLAN TRS 3 TRANS & PLAN TRS	5001
% Of Budget	Budge Acct-	WORKING Budget	Account to Date	& PLANNIN umbrances	TRANSPORTATION Income Expense Enc	LANNING TRST 504605	TRANSPORTATION & POBJECT Trans Des	H
	JY.	Account Director		11 12 8	BUDUNIT Title	BUL	FUND Title	FUND
Sed & Share	P		2200 4	\$ 200 mg		; OBJECT: 5001-5043 Budgets shown	BUDGET UNIT: 504605; WORKING; OBJECT and Bu	SELECT BUDGET:
)				>	In FUND	OBJ within BUDUNIT within	ORDER: OBJECT within NEW	SORT OR

16,326,74

COUNTY OF INYO Verbose [Account Directors' Report with Encumbrance] 08/01/2022-08/31/2022 Page 2 TUE, OCT 11, 2022, 9:06 AM --req: JKOKX-----leg: GL ----loc: PWD------job:3268899 J2791----prog: GL508 <1.73>--report id: GLPDEF01

SORT ORDER: OBJECT within NEW OBJ within BUDUNIT within FUND

		5043	5043	5042	5042	5032	5032	5031		5031	5025	5025	OBJECT	5440		SELECT BUDGET:
TRANSPORTATION & PLA	** TOTAL EXPENSES **	OTHER BENEFITS	OTHER BENEFITS	SICK LEAVE BUY OUT	SICK LEAVE BUY OUT	DISABILITY INSURANCE	DISABILITY INSURANCE 2 CTY Disability IN 2 CTY Disability IN	MEDICAL INSURANCE	2 Dental Insurance 2 Vision Insurance 2 Life Insurance	MEDICAL INSURANCE 2 HEALTH INS CHOICE	RETIREE HEALTH BENEF	RETIREE HEALTH BENEF	OBJECT Trans De	TRANSPORTATION &		BUDGET UNIT: 504605; WORKING; OBJECT and B
FUND		NEW OBJ	08/01/22	NEW OBJ	08/01/22	NEW OBJ	08/01/22 08/12/22 08/26/22	NEW OBJ	08/12/22 08/12/22 08/12/22 08/12/22	08/01/22 08/12/22	NEW OBJ	08/01/22		PLANNING TRST		; OBJECT: 5001-5043 Budgets shown
EXPENSE TOTAL*		TOTAL*	Prior	TOTAL*	Prior	TOTAL*	Prior 02160DP 02170DP	TOTAL*	02160DP 02160DP 02160DP	Prior 02160DP	TOTAL*	Prior	Primary Ref.	T 504605	BUDUNIT	5001-5043 own
54,757.64*	54,757.64*	0.00*	0.00	0.00*	0.00	166.70*	67.86 49.42 49.42	4,380.05*	93.60 23.40 6.30	2,211.51 2,045.24	0.00*	0.00		TRANSPORTATION	BUDUNIT Title	
0.00*	0.00*	0.00*	0.00	0.00*	0.00	0.00*	98,84	0.00*	2/168,54	0.00	0.00*	0.00	umbrances	ON & PLANNING TRST		
54,757.64*	54,757.64*	0.00*	0.00	0.00*	0.00	166.70*	67.86	4,380.05*	2	2,211.51	0.00*	0.00	e t		l.	
306,443.00*	306,443.00*	*		*		1,855.00*	1,855.00	33,109.00*		33,109.00	36,552.00*	36,552.00	WORKING Budget		Account Director	
251,685.36 *	251,685.36 *					1,688.30 *	1,787.14	28,728.95 *		30,897.49	36,552.00 *	36,552.00				
* 17.9	17.9					9.0	3.7	13.2		6.7	••		% Of Budget Note			

COUNTY OF INYO Verbose [Account Directors' Report with Encumbrance] 09/01/2022-09/30/2022 Page 1 TUE, OCT 11, 2022, 9:06 AM --req: JKOKX-----leg: GL ----loc: PWD------job:3268901 J2792----prog: GL508 <1.73>--report id: GLPDEF01

Sohmer 2022 Salt Suns

SORT ORDER: OBJECT within NEW OBJ within BUDUNIT within FUND SELECT BUDGET UNIT: 504605; OBJECT: 5001-5043 BUDGET: WORKING; OBJECT and Budgets shown

5022 5024 5024	5022	5021	5012	5012	5005	5005	5004	5004	5003	5003	5001	5001	OBJECT	5440	FUND
PERS RETIREMENT RETIREMENT-UNFUNDED RETIREMENT-UNFUND LI	PERS RETIREMENT  2 PERS - Employer S  2 PERS - Regular Pa  2 PERS - Special Pa  2 PERS - Employer S  2 PERS - Employer S  2 PERS - Regular Pa  2 PERS - Regular Pa  2 PERS - Special Pa  2 PERS - Special Pa  2 PERS - Special Pa	RETIREMENT & SOCIAL  2 FICA-Employr SHRM  2 MEDI-Employr SHRM  2 FICA-Employr SHRM  2 MEDI-Employr SHRM	PART TIME EMPLOYEES	PART TIME EMPLOYEES	HOLIDAY OVERTIME	HOLIDAY OVERTIME	STANDBY TIME	STANDBY TIME	OVERTIME	OVERTIME	SALARIED EMPLOYEES	SALARIED EMPLOYE 3 TRANS & PLAN 3 TRANS & PLAN		TRANSPORTATION & PLA	
NEW OBJ 09/01/22 NEW OBJ	09/09/22 09/09/22 09/09/22 09/09/22 09/09/22 09/23/22 09/23/22 09/23/22 23/22 23/22 23/22 23/22	09/01/22 09/09/22 09/09/22 09/09/23 09/23/22 09/23/22	NEW OBJ	09/01/22	NEW OBJ	09/01/22	NEW OBJ	09/01/22	NEW OBJ	09/01/22	NEW OBJ	/2	Date	PLANNING TRST	
TOTAL* Prior TOTAL*	Prior 02180DP 02180DP 02180DP 02180DP 02190DP 02190DP 02190DP 02190DP 02190DP	Prior 02180DP 02180DP 02190DP 02190DP	TOTAL*	Prior	TOTAL*	Prior	TOTAL*	Prior	TOTAL*	Prior	TOTAL*	Prior 02180DP 02190DP	Primary Ref.	504605	BUDUNIT
4,762.72* 26,082.00 26,082.00*	3,155.68 551.93 225.91 9.22 16.46 551.93 225.91 9.22 16.46	1,446.68 350.98 82.08 347.85 81.35	0.00*	0.00	0.00*	0.00	0.00*	0.00	0.00*	0.00	31,120.45*	19,526.53 5,796.96 5,796.96	Income Expense	TRANSPORTATION	BUDUNIT Title
0.00	0.00	862,24	0.00*	0.00	0.00*	0.00	0.00*	0.00	0.00*	0.00	0.00*		Encumbrances	ON & PLANNING	le
4,762.72* 26,082.00 26,082.00*	3,155.68	1,446.68	0.00*	0.00	0.00*	0.00	0.00*	0.00	0.00*	0.00	31,120.45*	,526.53	Account to Date	TRST	
22,407.00* 26,082.00 26,082.00*	22,407.00	13,050.00	*		1,000.00*	1,000.00	*		2,000.00*	2,000.00	170,388.00*	170,388.00	Budget		Account Director
17,644.28 * 0.00 * 0.00 *	19,251.32	11,603.32			1,000.00 *	1,000.00			2,000.00 *	2,000.00	139,267.55 *		Acct-To-Date		
* 21.3 100.0 * 100.0	14.1	11.1			~				79		18.3	11.5			

STATE OF THE STATE

COUNTY OF INYO Verbose [Account Directors' Report with Encumbrance] 09/01/2022-09/30/2022 Page 2 TUE, OCT 11, 2022, 9:06 AM --req: JKOKX-----leg: GL ----loc: PWD------job:3268901 J2792----prog: GL508 <1.73>--report id: GLPDEF01

SORT ORDER: OBJECT within NEW OBJ within BUDUNIT within FUND

SELECT BUDGET UNIT: 504605; OBJECT: 5001-5043 BUDGET: WORKING; OBJECT and Budgets shown

FUND	FUND FUND Title	י המקמטיי מדדי	BUDUNIT	BUDUNIT Title	BUDUNIT Title	п	Account Director		
OBJECT	OBJECT Trans Desc.	ssc. Date	Primary Ref	Income Expense Enc	umbrances	Account To Date	WORKING Budget	Budget Minus Acct-To-Date I	% Of Budget Note
5025	HEALTH	09/01/22		0.00	0.00	0.00	36,552.00		
5025	RETIREE HEALTH BENEF	NEW OBJ	TOTAL*	0.00*	0.00*	0.00*	36,552.00*	36,552.00 *	
5031	EDICAL INSURANCE	09/01/22	Prior 02180DP	4,380.05	0.00	4,380.05	33,109.00	28,728.95	13.2
	[H]	09/09/22 09/09/22 09/09/22 09/09/22 09/09/22	02180DP 02180DP 02180DP 02180DP 02180DP	2,045.24 93.60 23.40 6.30	2218.54	3			
5031	MEDICAL INSURANCE	NEW OBJ	TOTAL*	6,598.59*	0.00*	6,598.59*	33,109.00*	26,510.41 *	19.9
5032	DISABILITY INSURANCE 2 CTY Disability IN 2 CTY Disability IN	09/01/22 09/09/22 09/23/22	Prior 02180DP 02190DP	166.70 49.97 49.42	99.39 99.39	166.70	1,855.00	1,688.30	9.0
5032	DISABILITY INSURANCE	NEW OBJ	TOTAL*	266.09*	0.00*	266.09*	1,855.00*	1,588.91 *	14.3
5042	SICK LEAVE BUY OUT	09/01/22	Prior	0.00	0.00	0.00			
5042	SICK LEAVE BUY OUT	NEW OBJ	TOTAL*	0.00*	0.00*	0.00*	*		
5043	OTHER BENEFITS	09/01/22	Prior	0.00	0.00	0.00			
5043	OTHER BENEFITS	NEW OBJ	TOTAL*	0.00*	0.00*	0.00*	*		
	** TOTAL EXPENSES **			71,138.79*	0.00*	71,138.79*	306,443.00*	235,304.21 *	23.2
	TRANSPORTATION & PLA	FUND	EXPENSE TOTAL*	71,138.79*	0.00*	71,138.79*	306,443.00*	235,304.21 *	23.2

					#	5001			5021	5021	5022	5032	5031	5031	
Key	ID	Name	Check Date	Period	lotssV	(IS Adj Gross	Auto	Travel	FICA	Medicare	PERS	CDI	Oth Ins	Hith Ins	
504605	00000003427	CHAPMAN, MARJOF	7/1/2022	2202130	DP	559.61	-	-	32.50	7.60	52.49	5.24	19.76	352.87	
504605	000000003427	CHAPMAN, MARJOF	7/15/2022	2202140	DP	425.31	-	-	24.70	5.78	38.92	3.99	-	-	
504605	00000003427	CHAPMAN, MARJOF	7/29/2022	2202150	DP	232.80	-	-	13.56	3.17	21.30	2.19	-	-	
			Accrual	8%		-681.7355			-50.2079		-60.10395	-5.837			
						535.98	-	-	20.55	16.55	52.61	5.58	19.76	352.87	1,003.91
504605	000000003232	ERRANTE, MICHAEL	7/1/2022	2202130	DP	599.26	-	-	36.17	8.46	56.21	5.31	7.90	183.49	
		ERRANTE, MICHAEL		2202140	DP	671.18	-	_	40.51	9.47	61.41	5.95	-	-	
		ERRANTE, MICHAEL		2202150	DP	810.17	20.67	-	50.27	11.76	74.13	7.45	-	-	
		,	Accrual	12%		-998.5448			-73.54		-88.03486	-8.5495			-
				1-11		1,082.07			53.41	29.69	103.72	10.16	7.90	183.49	1,470.43
						1,002.01					100.12				.,
504605	000000002528	KOKX, AMY JUSTINI	7/1/2022	2202130	DP	3,169.92		_	188.20	44.01	550.56	28.35	79.04	1,411.49	
		KOKX, AMY JUSTINI		2202140	DP DP	3.169.92	_	_	188.20	44.01	542.77	28.35	-	-	
		KOKX, AMY JUSTINI		2202150	DP	3,296.64	_	_	196.14	45.87	564.67	29.75	-	_	
001000	000000000000000000000000000000000000000	110101,711111 00011111	Accrual	61%		-5137.407			-378.356		-452.93				
			71001441	0170		4.499.07		_	194.18	133.89	1.205.07	42.46	79.04	1.411.49	7.565.21
						4,400.01		_	104.10	100.00	1,200.07	72.70	7 0.04	1,411.40	7,000.21
504605	000000002268	NELUMS, BREANNE	7/15/2022	2202140	DP	48.32		_	2.91	0.68	8.29	0.51	_	_	
		NELUMS, BREANNE		2202150	DP	125.63		_	7.57	1.77	21.57	1.33	-	_	
304003	000000002200	NLLUWO, DILLANNL	Accrual	0.99%		-82.70317		-	-6.09085		-7.291372		-	-	
			Accidal	0.5570		91.25		_	4.39	2.45	22.57	1.13	-	-	121.79
						91.25	-	-	4.33	2.45	22.51	1.13	-	-	121.79
E0460E	000000003333	PINCKNEY IV. JOHN	7/1/2022	2202130	DP	853.66		_	52.26	12.22	80.07	5.60	15.81	141.15	
		PINCKNEY IV, JOHN		2202130	DP	1,024.40	-	-	62.72	14.67	93.73	6.72	-	- 141.10	
		PINCKNEY IV, JOHN		2202140	DP	1,331.72		-	81.61	19.09	121.85	8.92	-	-	
504605	000000003323	PINCKINET IV, JOHN		17.71%		-1485.539	<u>-</u>	-			-130.9698			-	
			Accrual	17.71%		1,724.24			-109.406 <b>87.18</b>	45.98	164.68	8.52		141.15	2,187.57
						1,724.24	-	-	07.10	45.90	104.00	0.52	15.01	141.15	2,107.57
								A I	0	I					
						5004	7,000,04	Accrual		June days					40.040.00
						5001	7,932.61	-8385.93							12,348.90
						5021	588.28	-617.6							
						5022	1,548.64	-739.33							
						5031	2,211.51								
						5032	67.86	-71.8							
							12,348.90	(9,814.66)							

					5001	5001			5021	5021	5022	5032	5031	5031	
Key	ID	Name	<b>Check Date</b>	erio No	ote oss PVOIS	Adj Gross	Auto	rave	FICA	Medicare	PERS	CDI	Oth Ins	Hith Ins	
504605	00000	CHAPMAN, MARJOI	8/12/2022	220: DF	P ###	232.80	-	#	13.56	3.17	21.30	2.19	7.90	141.15	
504605	00000	CHAPMAN, MARJOI	8/26/2022	220: DF	P ###	232.80	-	#	13.56	3.17	21.30	2.19	-	-	
						465.60	-	#	27.12	6.34	42.60	4.38	7.90	141.15	695.09
		ERRANTE, MICHAE		220: DF		810.17	-	#	48.97	11.45	74.13	7.23	10.28	238.54	
504605	00000	ERRANTE, MICHAE	8/26/2022	220: DF	P ###	810.17	-	#	48.97	11.45	74.13	7.23	-	-	
						1,620.34	-	#	97.94	22.90	148.26	14.46	10.28	238.54	2,152.72
504605	00000	KOKX, AMY JUSTIN	8/12/2022	220: DF		3,296.64	-	#	196.14	45.87	564.67	29.75	79.04	1,411.49	
504605	00000	KOKX, AMY JUSTIN	8/26/2022	220: DF		3,296.64	-	#	196.14	45.87	564.67	29.75	-	-	
						6,593.28	-	#	392.28	91.74	1,129.34	59.50	79.04	1,411.49	9,756.67
504605	00000	NELUMS, BREANNE	8/12/2022	220; DF	D ###	125.63		#	7.57	1.77	21.57	1.33	2.37	42.34	
		NELUMS, BREANNE		220: DF		125.63	_	#	7.57	1.77	21.57	1.33	-	-	
		- ,				251.26	-	#	15.14	3.54	43.14	2.66	2.37	42.34	360.45
504605	00000	PINCKNEY IV, JOHN	8/12/2022	220; DF	P ###	1,331.72	_	#	81.61	19.09	121.85	8.92	23.71	211.72	
		PINCKNEY IV, JOHN		220: DF		1,331.72	_	#	81.61	19.09	121.85	8.92	-	-	
001000	0000		0,20,2022	220.2.		2,663.44	-	#	163.22	38.18	243.70	17.84	23.71	211.72	3,361.81
															16,326.74
															10,020.74
						5001	11,593.92								
						5021	858.40								
						5022	1,607.04								
						5031	2,168.54								
						5032	98.84								
							16,326.74		-						

						5001			5001			5021	5021	5022	5032	5031	5031
Key	ID	Name	Check Date	erio	Note		wo	ISI	Adj Gross	Auto	Trave	FICA	Medicare	PERS	CDI	Oth Ins	Hith Ins
504605	00000003427	CHAPMAN, MARJORIE	.9/9/2022	220	DP	###	#		282.80	-	#	16.69	3.90	21.30	2.74	7.90	141.15
504605	00000003427	CHAPMAN, MARJORIE	9/23/2022	220	DP	###	#	#	232.80	-	#	13.56	3.17	21.30	2.19	-	-
									515.60	-	#	30.25	7.07	42.60	4.93	7.90	141.15
504605	000000003232	ERRANTE, MICHAEL JO	9/9/2022	220		###	#		810.17	-	#	48.97	11.45	74.13	7.23	10.28	238.54
504605	000000003232	ERRANTE, MICHAEL JO	9/23/2022	220	DP	###	#	#	810.17	-	#	48.97	11.45	74.13	7.23	-	-
									1,620.34	-	#	97.94	22.90	148.26	14.46	10.28	238.54
		KOKX, AMY JUSTINE	9/9/2022	220		###	#		3,296.64	-	#	196.14	45.87	564.67	29.75	79.04	1,411.49
504605	000000002528	KOKX, AMY JUSTINE	9/23/2022	220	DP	###	#	#	3,296.64	-	#	196.14	45.87	564.67	29.75	-	-
									6,593.28	-	#	392.28	91.74	1,129.34	59.50	79.04	1,411.49
		NELUMS, BREANNE MA		220		###	#		125.63	-	#	7.57	1.77	21.57	1.33	2.37	42.34
504605	000000002268	NELUMS, BREANNE MA	9/23/2022	220	DP	###	#	#	125.63	-	#	7.57	1.77	21.57	1.33	-	-
									251.26	-	#	15.14	3.54	43.14	2.66	2.37	42.34
		PINCKNEY IV, JOHN MO		220		###	#		1,331.72	-	#	81.61	19.09	121.85	8.92	23.71	211.72
504605	000000003323	PINCKNEY IV, JOHN MO	9/23/2022	220	DP	###	#	#	1,331.72	-	#	81.61	19.09	121.85	8.92	-	-
									2,663.44	-	#	163.22	38.18	243.70	17.84	23.71	211.72
									5001	11,643.92							
									5021	862.26							
									5022	1,607.04							
									5031	2,168.54							
									5032	99.39							
										16,381.15							

749.50 2,152.72 9,756.67 360.45 3,361.81 16,381.15



The Place to Be

December 6, 2022

To the Board of Commissioners County of Inyo Local Transportation Commission Independence, California

We have audited the financial statements of the governmental activities, the Planning Fund, and the aggregate remaining fund information of Inyo County Local Transportation Commission (the Commission) for the year ended June 30, 2021. Professional standards require that we provide you with information about our responsibilities under generally accepted auditing standards and *Government Auditing Standards*, as well as certain information related to the planned scope and timing of our audit. We have communicated such information in our letter to you dated June 14, 2022. Professional standards also require that we communicate to you the following information related to our audit.

### Significant Audit Matters

### Qualitative Aspects of Accounting Practices

Management is responsible for the selection and use of appropriate accounting policies. The significant accounting policies used by the Commission are described in Note 1 to the financial statements. No new accounting policies were adopted and the application of existing policies was not changed during 2021. We noted no transactions entered into by the Commission during the year for which there is a lack of authoritative guidance or consensus. All significant transactions have been recognized in the financial statements in the proper period.

Accounting estimates are an integral part of the financial statements prepared by management and are based on management's knowledge and experience about past and current events and assumptions about future events. Certain accounting estimates are particularly sensitive because of their significance to the financial statements and because of the possibility that future events affecting them may differ significantly from those expected. There were no sensitive estimates affecting the Commission's financial statements.

The financial statement disclosures are neutral, consistent, and clear.

### Difficulties Encountered in Performing the Audit

We encountered no significant difficulties in dealing with management in performing and completing our audit.

### Corrected and Uncorrected Misstatements

Professional standards require us to accumulate all known and likely misstatements identified during the audit, other than those that are clearly trivial, and communicate them to the appropriate level of management. Management has corrected all such misstatements. The following attached material misstatements detected as a result of audit procedures were corrected by management.

### Disagreements with Management

For purposes of this letter, a disagreement with management is a financial accounting, reporting, or auditing matter, whether or not resolved to our satisfaction, that could be significant to the financial statements or the auditor's report. We are pleased to report that no such disagreements arose during the course of our audit.

570 N. Magnolia Avenue, Suite 100 Clovis, CA 93611

> tel 559.299.9540 fax 559.299.2344

### Management Representations

We have requested certain representations from management that are included in the management representation letter dated December 6, 2022.

### Management Consultations with Other Independent Accountants

In some cases, management may decide to consult with other accountants about auditing and accounting matters, similar to obtaining a "second opinion" on certain situations. If a consultation involves application of an accounting principle to the Commission's financial statements or a determination of the type of auditor's opinion that may be expressed on those statements, our professional standards require the consulting accountant to check with us to determine that the consultant has all the relevant facts. To our knowledge, there were no such consultations with other accountants.

### Other Audit Findings or Issues

We generally discuss a variety of matters, including the application of accounting principles and auditing standards, with management each year prior to retention as the Commission's auditors. However, these discussions occurred in the normal course of our professional relationship and our responses were not a condition to our retention.

### Other Matters

We applied certain limited procedures to the management's discussion and analysis and budgetary comparison information, which are required supplementary information (RSI) that supplements the basic financial statements. Our procedures consisted of inquiries of management regarding the methods of preparing the information and comparing the information for consistency with management's responses to our inquiries, the basic financial statements, and other knowledge we obtained during our audit of the basic financial statements. We did not audit the RSI and do not express an opinion or provide any assurance on the RSI.

We were engaged to report on the Combining Statements of the Private Purpose Trust Funds, Budget and Actual by Funding Source – Planning Fund statement, Schedule of Allocations and Expenditures – Local Transportation Fund, and the Schedule of Allocations and Expenditures – State Transit Assistance Fund (the supplementary information), which accompany the financial statements but are not RSI. With respect to this supplementary information, we made certain inquiries of management and evaluated the form, content, and methods of preparing the information to determine that the information complies with accounting principles generally accepted in the United States of America, the method of preparing it has not changed from the prior period, and the information is appropriate and complete in relation to our audit of the financial statements. We compared and reconciled the supplementary information to the underlying accounting records used to prepare the financial statements or to the financial statements themselves.

### Restriction on Use

This information is intended solely for the information and use of the Board of Commissioners and management of the Commission and is not intended to be, and should not be, used by anyone other than these specified parties.

Very truly yours,

Prue Parge & Company

Client: INYO, COUNTY OF - LOCAL TRANSPORATION COMMISSION

**Engagement:** 6-30-2021 LTC Audit

**Current Period:** 06/30/2021

Workpaper: Attachment: Corrected Audit Adjustments

		Workpaper			Net Income
Account	Description	Reference	Debit	Credit	Effect
AJE 01		RE300			
To correct revenues for the current period and	reconcile them to the records of CDTFA				
5423-03-504602-3500	Prior Period Adjustment		106,161.00	0.00	
5423-03-504602-4061	LOCAL TRANS TAX		0.00	106,161.00	
Total			106,161.00	106,161.00	106,161.00
AJE 02		RE200			
To correct revenues for the current period and	reconcile them to the records of the SCO				
5432-03-504604-3500	Prior Period Adjustment		0.00	39,415.00	
5432-03-504604-4061	LOCAL TRANS TAX		39,415.00	0.00	
Total			39,415.00	39,415.00	(39,415.00)
AJE 03		N100			
To adjust for prior audit adjustment not reflec	ted in the opening fund balance				
5423-03-504602-3500	Prior Period Adjustment		0.00	53,080.00	
5423-03-504602-3000	FUND BAL AVAIL		53,080.00	0.00	
Total			53,080.00	53,080.00	0.00
GRAND TOTAL			198,656.00	198,656.00	66,746.00

# INYO COUNTY LOCAL TRANSPORTATION COMMISSION

### **FINANCIAL STATEMENTS**

FOR THE YEAR ENDED JUNE 30, 2021

### INYO COUNTY LOCAL TRANSPORTATION COMMISSION JUNE 30, 2021

### **TABLE OF CONTENTS**

<u>Pa</u>	ge
INDEPENDENT AUDITOR'S REPORT1	ı
MANAGEMENT'S DISCUSSION AND ANALYSIS	3
BASIC FINANCIAL STATEMENTS:	
Government-Wide Financial Statements:	
Statement of Net Position	)
Statement of Activities	ı
Fund Financial Statements:	
Balance Sheet – Governmental Fund14	1
Reconciliation of the Balance Sheet of Governmental Funds to the Statement of Net Position15	5
Statement of Revenues, Expenditures, and Changes in Fund Balance – Governmental Funds16	3
Reconciliation of the Statement of Revenues, Expenditures, and Changes in Fund Balance to the Statement of Activities	7
Statement of Fiduciary Net Position – Fiduciary Fund	3
Statement of Changes in Fiduciary Net Position – Fiduciary Fund19	)
Notes to the Financial Statements	)
REQUIRED SUPPLEMENTARY INFORMATION:	
Budgetary Comparison Schedule – Planning Fund30	)
Note to the Required Supplementary Information31	ĺ

## INYO COUNTY LOCAL TRANSPORTATION COMMISSION JUNE 30, 2021

## **TABLE OF CONTENTS**

(Continued)

SUPPLEMENTARY INFORMATION:	<u>Page</u>
Combining Statement of Fiduciary Net Position  – Private Purpose Trust Funds	34
Combining Statement of Changes in Fiduciary Net Position  – Private Purpose Trust Funds	36
Statement of Revenues, Expenditures, and Changes in Fund Balance- Budget and Actual by Funding Source – Planning Fund	38
Schedule of Allocations and Expenditures – Local Transportation Fund	39
Schedule of Allocations and Expenditures – State Transit Assistance Fund	40
OTHER AUDITOR'S REPORT:	
Independent Auditor's Report on Internal Control Over Financial Reporting and on Compliance and Other Matters Based on an Audit of Financial Statements Performed in Accordance with <i>Government Auditing Standards</i> and the Rules and Regulations of the Transportation Development Act	43



The Place to Be

#### INDEPENDENT AUDITOR'S REPORT

To the Board of Commissioners Inyo County Local Transportation Commission Independence, California

#### **Report on the Financial Statements**

We have audited the accompanying financial statements of the governmental activities, the Planning Fund, and the aggregate remaining fund information of the Inyo County Local Transportation Commission (the Commission), as of and for the year ended June 30, 2021, and the related notes to the financial statements, which collectively comprise the Commission's basic financial statements as listed in the table of contents.

#### Management's Responsibility for the Financial Statements

Management is responsible for the preparation and fair presentation of these financial statements in accordance with accounting principles generally accepted in the United States of America; this includes the design, implementation, and maintenance of internal control relevant to the preparation and fair presentation of financial statements that are free from material misstatement, whether due to fraud or error.

#### Auditor's Responsibility

Our responsibility is to express opinions on these financial statements based on our audit. We conducted our audit in accordance with auditing standards generally accepted in the United States of America and the standards applicable to financial audits contained in *Government Auditing Standards*, issued by the Comptroller General of the United States. Those standards require that we plan and perform the audit to obtain reasonable assurance about whether the financial statements are free from material misstatement.

An audit involves performing procedures to obtain audit evidence about the amounts and disclosures in the financial statements. The procedures selected depend on the auditor's judgment, including the assessment of the risks of material misstatement of the financial statements, whether due to fraud or error. In making those risk assessments, the auditor considers internal control relevant to the entity's preparation and fair presentation of the financial statements in order to design audit procedures that are appropriate in the circumstances, but not for the purpose of expressing an opinion on the effectiveness of the entity's internal control. Accordingly, we express no such opinion. An audit also includes evaluating the appropriateness of accounting policies used and the reasonableness of significant accounting estimates made by management, as well as evaluating the overall presentation of the financial statements.

We believe that the audit evidence we have obtained is sufficient and appropriate to provide a basis for our audit opinions.

#### **Opinions**

In our opinion, the financial statements referred to above present fairly, in all material respects, the respective financial position of the governmental activities, the Planning Fund, and the aggregate remaining fund information of the Commission, as of June 30, 2021, and the respective changes in financial position thereof for the year then ended in accordance with accounting principles generally accepted in the United States of America.

570 N. Magnolia Avenue, Suite 100

Clovis, CA 93611

tel 559.299.9540 fax 559.299.2344

1

#### Other Matters

#### Required Supplementary Information

Accounting principles generally accepted in the United States of America require that the management's discussion and analysis and budgetary comparison information as listed in the table of contents be presented to supplement the basic financial statements. Such information, although not a part of the basic financial statements, is required by the Governmental Accounting Standards Board, who considers it to be an essential part of financial reporting for placing the basic financial statements in an appropriate operational, economic, or historical context. We have applied certain limited procedures to the required supplementary information in accordance with auditing standards generally accepted in the United States of America, which consisted of inquiries of management about the methods of preparing the information and comparing the information for consistency with management's responses to our inquiries, the basic financial statements, and other knowledge we obtained during our audit of the basic financial statements. We do not express an opinion or provide any assurance on the information because the limited procedures do not provide us with sufficient evidence to express an opinion or provide any assurance.

#### Other Information

Our audit was conducted for the purpose of forming opinions on the financial statements that collectively comprise the Commission's basic financial statements. The combining and individual fund statements and schedules (supplementary information) listed in the table of contents are presented for purposes of additional analysis and are not a required part of the basic financial statements.

The supplementary information is the responsibility of management and was derived from and relates directly to the underlying accounting and other records used to prepare the basic financial statements. Such information has been subjected to the auditing procedures applied in the audit of the basic financial statements and certain additional procedures, including comparing and reconciling such information directly to the underlying accounting and other records used to prepare the basic financial statements or to the basic financial statements themselves, and other additional procedures in accordance with auditing standards generally accepted in the United States of America. In our opinion, the supplementary information is fairly stated in all material respects in relation to the basic financial statements as a whole.

#### Other Reporting Required by Government Auditing Standards

In accordance with *Government Auditing Standards*, we have also issued our report dated December 6, 2022, on our consideration of the Commission's internal control over financial reporting and on our tests of its compliance with certain provisions of laws, regulations, contracts, and grant agreements and other matters. The purpose of that report is solely to describe the scope of our testing of internal control over financial reporting and compliance and the results of that testing, and not to provide an opinion on the effectiveness of the Commission's internal control over financial reporting or on compliance. That report is an integral part of an audit performed in accordance with *Government Auditing Standards* in considering the Commission's internal control over financial reporting and compliance.

Clovis, California December 6, 2022

Price Page & Company

As management of the Commission, we offer readers of our financial statements this narrative overview and analysis of the financial activities for the year ended June 30, 2021.

#### **FINANCIAL HIGHLIGHTS**

- The assets of the Commission exceeded its liabilities at the close of the year by \$623,642. Of this amount, \$623,642 may be used to meet the Commission's ongoing current obligations to citizens and creditors.
- As of the close of the current fiscal year, the Commission's governmental fund reported an ending fund balance of \$485,532, an increase of \$204,123 in comparison with the prior year.
- At the end of the current year, unrestricted net position for the planning fund was \$623,642 or 112% of total planning and administration expenditures.

#### **OVERVIEW OF THE FINANCIAL STATEMENTS**

This discussion and analysis is intended to serve as an introduction to the Commission's basic financial statements. The Commission's basic financial statements comprise three components:

1) government-wide financial statements, 2) fund financial statements, and 3) notes to the financial statements. This report also contains required and other supplementary information in addition to the basic financial statements themselves.

#### **Government-Wide Financial Statements**

The government-wide financial statements are designed to provide readers with a broad overview of the Commission's finances, in a manner similar to a private sector business.

The *statement of net position* presents information on all of the Commission's assets and liabilities, with the difference between the two reported as *net position*. Over time, increases or decreases in net position may serve as a useful indicator whether the financial position of the Commission is improving or deteriorating.

The *statement of activities* presents information showing how the Commission's net position changed during the most recent fiscal year. All changes in net position are reported as soon as the underlying event giving rise to the change occurs, *regardless of the timing of related cash flows*. Thus, revenues and expenses are reported in the statement for some items that will only result in cash flows in future fiscal periods (e.g., earned but unused vacation leave).

Fund Financial Statements. A fund is a grouping of related accounts that is used to maintain control over resources that have been segregated for specific activities or objectives. The Commission, like other local governments, uses fund accounting to ensure and demonstrate compliance with finance related legal requirements. All of the funds of the Commission can be divided into two categories: governmental funds and fiduciary funds.

Governmental fund financial statements report essentially the same functions as those reported in the government-wide financial statements.

#### **OVERVIEW OF THE FINANCIAL STATEMENTS** (Continued)

#### **Government-Wide Financial Statements** (Continued)

However, unlike the government-wide financial statements, governmental fund financial statements focus on *near-term inflows and outflows of spendable resources*, as well as on *balances of spendable resources* available at the end of the fiscal year.

Because the focus of governmental funds is narrower than that of the government-wide financial statements, it is useful to compare the information presented. Both the governmental fund balance sheet and the governmental fund statement of revenues, expenditures, and changes in fund balance provide a reconciliation to facilitate the comparison between governmental funds and government-wide statements.

Fiduciary funds are used to account for resources held for the benefit of parties outside the Commission. Fiduciary funds are not reflected in the government-wide statements because the resources of those funds are not available indiscriminately to support the Commission's own programs. The Commission's fiduciary funds consist solely of private purpose trust funds, which are used to account for the Local Transportation Fund, the State Transit Assistance Fund, the TEA Exchange Program Fund, and other transit related funding.

The Commission adopts an annual appropriated budget for its planning fund. A budgetary comparison statement has been provided for the fund to demonstrate compliance with the budget.

The government-wide and fund financial statements can be found on pages 10-19 of this report.

The notes to the financial statements provide additional information that is essential to understand these financial statements. The notes to the financial statements can be found on pages 20-27 of this report.

#### **Government-Wide Financial Analysis**

The statement of net position and statement of activities report information about the Commission activities in a way that will reflect the changes from the prior year to the current year. These two statements report the net position of the Commission and the changes in them. The Commission's net position—the difference between assets and liabilities—is one way to measure financial health or financial position. Over time, increases or decreases in the Commission's net position are an indicator of whether its financial health is improving or deteriorating. However, other nonfinancial factors such as changes in economic or changed governmental legislation should be considered.

The following table summarizes the net position at June 30, 2021 and 2020:

	2021		 2020		llar Change
ASSETS					
Current and other assets Long-term assets	\$	633,859 19,135	\$ 433,457 -	\$	200,402 19,135
Total assets		652,994	 433,457	-	219,537
LIABILITIES					
Current and other liabilities		1,576	47,365		(45,789)
Long-term liabilities		8,641	 8,581		60
Total liabilities		10,217	55,946		(45,729)
NET POSITION					
Net investment in capital assets		19,135	-		19,135
Unrestricted		604,507	 377,511		226,996
Total net position	\$	623,642	\$ 377,511	\$	246,131

The Commission's capital assets are disclosed in the notes to these financial statements. Unrestricted net position represents the remaining 100% of the total net position and may be used to meet the Commission's ongoing obligations to citizens and creditors.

Net position may serve over time as a useful indicator of a government's financial position. In the case of the Commission, assets exceed liabilities by \$623,642 at the close of the most recent fiscal year. The most significant portion of the Commission's assets is the \$486,687 of cash invested in the County's investment pool.

#### **Governmental Activities**

The Commission's net position increased overall by \$246,131 during the 2021 fiscal year. This increase is due to slightly lower expenditures incurred compared to the amount of operating grants received during the year.

### Commission's Change in Net Position Year Ended June 30, 2021 and 2020

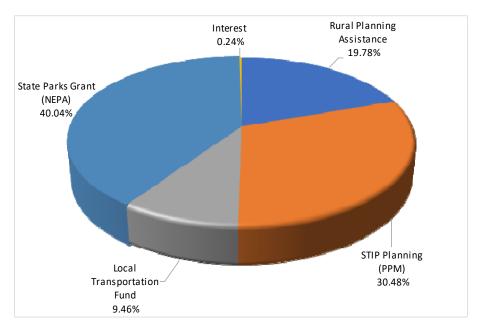
	2021		 2020		llar Change
PROGRAM REVENUES					
Local transportation funds	\$	92,512	\$ 32,115	\$	60,397
Rural planning assistance		145,452	268,143		(122,691)
RSTP exchange		-	127,723		(127,723)
STIP planning (PPM)		224,057	100,000		124,057
Other Agencies		294,339	-		294,339
GENERAL REVENUES					
Unrestricted interest and investment earnings		1,775	 8,460		(6,685)
Total revenues		758,135	 536,441		221,694
EXPENSES					
Planning and administration		539,340	 687,014		(147,674)
Total expenses		539,340	 687,014		(147,674)
Change in net position	\$	218,795	\$ (150,573)	\$	369,368

## Financial Analysis of the Commission's Governmental Fund

As noted earlier, the Commission uses fund accounting to ensure and demonstrate compliance with finance-related legal requirements.

Governmental Fund: The focus of the Commission's governmental fund is to provide information on near-term inflows, outflows, and balances of spendable resources. Such information is useful in assessing the Commission's financing requirements. In particular, unrestricted fund balance may serve as a useful measure of a government's net resources available for spending at the end of the fiscal year.

For the year-ended June 30, 2021, the Commission reported an ending fund balance of \$485,532, an increase of \$204,123 from the prior year. Total revenues were \$735,202 and total expenditures were \$531,079. The chart below depicts revenues by source for all governmental funds.



## **Fund Budgetary Highlight**

Total revenues for the planning fund were under budget by \$62,073 and total expenditures were under budget by \$118,661.

#### **Capital Assets and Debt Administration**

#### Capital Assets

The Commission's investment in capital assets for its governmental activities as of June 30, 2021, is \$19,135 which is comprised of a purchased vehicle in fiscal year 2020. There is no outstanding debt associated with its acquisition of capital assets.

More detailed information about the Commission's capital assets is presented in Note 2 of the notes to the financial statements.

## **Capital Assets and Debt Administration** (Continued)

#### Debt Administration

The Commission did not have any long-term obligations as of June 30, 2021 except for compensated absences. More detailed information about the Commission's long-term debt is presented in Note 3 of the notes to the financial statements.

#### **Requests for Information**

This financial report is designed to provide a general overview of the Commission's finances for all those interested. Questions concerning, any of the information provided in this report or requests for additional financial information should be addressed to Inyo County Local Transportation Commission, P.O. Drawer Q, Independence, CA 93526 or Inyo County Auditor-Controller, P.O. Drawer R, Independence, CA 93526.

GOVERNMENT-WIDE FINANCIAL STATEMENTS

## INYO COUNTY LOCAL TRANSPORTATION COMMISSION STATEMENT OF NET POSITION JUNE 30, 2021

	Governmental Activities			
ASSETS				
Cash and investments	\$	486,687		
Interest receivable		421		
Due from Other Agencies:				
(STIP) Planning PPM		127,616		
Capital assets, net of accumulated depreciation		19,135		
Total assets		633,859		
LIABILITIES				
Accounts payable		1,576		
Long-term liabilities:				
Compensated absences, due in more than one year		8,641		
		<u>.</u>		
Total liabilities		10,217		
		<u> </u>		
NET POSITION				
Net investment in capital assets		19,135		
Unrestricted		604,507		
Total net position	\$	623,642		

## INYO COUNTY LOCAL TRANSPORTATION COMMISSION STATEMENT OF ACTIVITIES FOR THE YEAR ENDED JUNE 30, 2021

	E:	xpenses	Charges for Services		Operating Grants and Contributions	Capital Grants and Contributions	 ernmental ctivities
<u>Functions/Programs</u> Governmental activities:							 
Transportation planning	\$	539,340	\$ -	9	756,360	\$ -	\$ 217,020
Total governmental activities	\$	539,340	\$ -	9	756,360	\$ -	 217,020
	General Revenues: Unrestricted Investment Earnings					 1,775	
	Total General Revenues						 1,775
			Change in net p	009	sition		218,795
			Net position - be	eg	inning (restated	d)	 404,847
			Net position - e	nd	ing		\$ 623,642

THIS PAGE IS LEFT BLANK INTENTIONALLY.

FUND FINANCIAL STATEMENTS

## INYO COUNTY LOCAL TRANSPORTATION COMMISSION BALANCE SHEET – GOVERNMENTAL FUND JUNE 30, 2021

		Planning Fund
ASSETS		
Cash and investments	\$	486,687
Interest receivable Due from other agencies:	•	421
(STIP) Planning PPM		127,616
Total assets	<u>\$</u>	614,724
LIABILITIES		
Accounts payable	\$	1,576
Accounts payable	φ	1,370
Total liabilities		1,576
DEFERRED INFLOWS OF RESOURCES		
Unavailable revenue		127,616
Chavallable revenue		127,010
FUND BALANCE		
Unassigned		485,532
Onablighed		400,002
Total fund balance		485,532
i otai iuliu balalioc		400,002
Total liabilities, deferred inflows of		
Total liabilities, deferred inflows of resources and fund balance	\$	614,724
resources and fully balance	Ψ	014,724

# INYO COUNTY LOCAL TRANSPORTATION COMMISSION RECONCILIATION OF THE BALANCE SHEET OF GOVERNMENTAL FUNDS TO THE STATEMENT OF NET POSITION JUNE 30, 2021

Fund balances - total governmental funds:	\$ 485,532
Amounts reported for governmental activities in the statement of net position are different because:	
Receivables not available to pay for current period expenditures are deferred in the governmental funds and recognized as revenue in the statement of activities.	127,616
Capital assets of \$27,336, net of accumulated depreciation of \$8,201, used in governmental activities are not financial resources and, therefore, are not reported in the fund.	19,135
Long-term liabilities applicable to the Commission's governmental activities are not due and payable in the current period, and accordingly, are not reported as fund liabilities. All liabilities, both current and long-term, are reported in the statement of net position as follows:	
Compensated absences	 (8,641)
Net position of governmental activities	\$ 623,642

# INYO COUNTY LOCAL TRANSPORTATION COMMISSION STATEMENT OF REVENUES, EXPENDITURES, AND CHANGES IN FUND BALANCE GOVERNMENTAL FUNDS FOR THE YEAR ENDED JUNE 30, 2021

	Planning Fund
REVENUES  Local transportation funds Rural planning assistance STIP planning (PPM) State Parks Grant (NEPA) Interest	\$ 69,579 145,452 224,057 294,339 1,775
Total revenues	735,202
EXPENDITURES Planning and administration	531,079
Total expenditures	531,079
Change in fund balance	204,123
Fund balance - beginning	281,409
Fund balance - ending	\$ 485,532

# INYO COUNTY LOCAL TRANSPORTATION COMMISSION RECONCILIATION OF THE STATEMENT OF REVENUES, EXPENDITURES, AND CHANGES IN FUND BALANCE TO THE STATEMENT OF ACTIVITIES FOR THE YEAR ENDED JUNE 30, 2021

Net change in fund balances - total governmental funds	\$ 204,123
Amounts reported for governmental activities in the statement of activities are different because:	
Revenues in the statement of activities that do not provide current financial resources are not reported as revenues in the governmental funds.	22,933
Governmental funds report capital outlays as expenditures. However, in the statement of activities, the cost of these assets is allocated over their estimated useful lives and reported as depreciation expense. This is the amount by which capital outlays exceeded depreciation expense in the current period	(8,201)
Some expenses reported in the statement of activities do not require the use of current financial resources and, therefore, are not reported as expenditures in governmental funds.	
Change in compensated absences	 (60)
Change in net position of governmental activities	\$ 218,795

# INYO COUNTY LOCAL TRANSPORTATION COMMISSION STATEMENT OF FIDUCIARY NET POSITION FIDUCIARY FUND JUNE 30, 2021

ASSETS	Private Purpose Trust Funds
Current assets:	
Cash and investments	\$ 1,061,521
Due from other governments	153,103
Interest receivable	1,673
Total assets	1,216,297
LIABILITIES	
Accounts Payable	
Total liabilities	
NET POSITION	
Restricted for:	
Individuals and organizations	1,216,297
Total net position	\$ 1,216,297

# INYO COUNTY LOCAL TRANSPORTATION COMMISSION STATEMENT OF CHANGES IN FIDUCIARY NET POSITION FIDUCIARY FUND FOR THE YEAR ENDED JUNE 30, 2021

	Private Purpose Trust Funds		
ADDITIONS			
Sales taxes	\$	1,152,966	
Interest income		7,388	
Total additions		1,160,354	
DEDUCTIONS			
Allocations:			
Planning and administration		69,580	
Transit operations		816,209	
Total deductions		885,789	
Net increase (decrease) in fiduciary net position		274,565	
Net position - beginning, restated		941,732	
Net position - ending	\$	1,216,297	

#### **NOTE 1 - SUMMARY OF SIGNIFICANT ACCOUNTING POLICIES**

The basic financial statements of the Inyo County Local Transportation Commission are prepared in accordance with accounting principles generally accepted in the United States of America (GAAP). The Commission's reporting entity applies all relevant Governmental Accounting Standards Board (GASB) pronouncements.

#### A. Reporting Entity

The Inyo County Local Transportation Commission (the Commission), the regional transportation planning agency for the County of Inyo, was created pursuant to Title 3 of Government Code Section 29535. The Commission is responsible for transportation planning activities as well as administration of the Local Transportation Fund and the State Transit Assistance Fund. It is comprised of three members appointed by the Bishop City Council and three members appointed by the Inyo County Board of Supervisors. The Commission does not exercise control over any other governmental agency of authority and no governmental agency exercises control over it. Criteria used in determining the reportable entity was based on control or dependence determined on the basis of budget adoption, funding and appointment of the respective governing board.

The Inyo County Local Transportation Commission receives monies from the state of California and allocates those monies for the planning, management, and operation of public transportation systems within the County of Inyo. The Commission also has the authority to allocate monies for other transportation-related activities including pedestrian and bicycle and street and road projects.

#### **B.** Basis of Presentation

Government-Wide Statements: The statement of net position and the statement of changes in net position report information on all of the governmental activities of the Commission. These statements distinguish between governmental and business-type activities of the Commission. Governmental activities, which are supported by taxes and intergovernmental revenues, are reported separately from business-type activities (formerly known as enterprise funds), which rely to an extent on charges and fees from the public for support. The Commission had no business-type activities to report for the year ended June 30, 2021.

The statement of activities demonstrates the degree to which the program expenses of a given governmental function are offset by program revenues. Program expenses include direct expenses which are clearly identifiable with a specific function and allocated indirect expenses. Program revenues include charges paid by recipients of goods or services offered by the programs and grants and contributions that are restricted to meeting the operational or capital requirements of a particular program. Taxes and other items, which are properly not included among program revenues, are reported instead as general revenues.

Fund Financial Statements: The fund financial statements provide information about the Commission's funds. The emphasis of fund financial statements is on major governmental funds, each displayed in a separate column. Any remaining governmental funds are aggregated and reported as nonmajor funds.

#### NOTE 1 - SUMMARY OF SIGNIFICANT ACCOUNTING POLICIES (Continued)

#### B. <u>Basis of Presentation</u> (Continued)

The Commission reports the following major governmental fund:

*Planning Fund* – The planning fund acts as the general fund for the Commission and all planning and administrative activities are accounted for in this fund.

The Commission did not have any nonmajor governmental funds for the year ended June 30, 2021.

The Commission reports the following fiduciary fund:

Private Purpose Trust Fund – used to account for the Local Transportation Funds, State Transit Assistance Funds, TEA Exchange Funds, Public Transportation Modernization, Improvement, and Service Enhancement Account Fund (PTMISEA), Transportation Security Grant Fund, LTF Bike & Pedestrian Fund, Low Carbon Transit Fund, and the SB1 State of Good Repair Fund held by the Commission in a trustee capacity.

#### C. Basis of Accounting

The government-wide and fiduciary financial statements are reported using the economic resources measurement focus and the accrual basis of accounting. Revenues are recorded when earned and expenses are recorded when a liability is incurred. Grants are recognized as revenue as soon as all eligibility requirements imposed by the grantor have been met.

Governmental fund financial statements are reported using the current financial resources measurement focus and the modified accrual basis of accounting. Revenues are recognized as soon as they are both measurable and available. "Measurable" means the amount of the transaction can be determined and "available" means collectible within the current period or soon enough thereafter to be used to pay liabilities of the current period. The Commission utilizes a sixty-day availability period for revenue recognition for governmental fund revenues.

Those revenues susceptible to accrual are sales taxes, intergovernmental revenues (grants), and interest revenues. Nonexchange transactions, in which the Commission gives (or receives) value without directly receiving (or giving) equal value in exchange include sales taxes, grants, entitlements and donations. On the modified accrual basis, revenues from sales taxes are recognized when the underlying transactions take place and the availability criteria have been met. Revenues from grants, entitlements and donations are recognized in the fiscal year in which all eligibility requirements have been satisfied.

A fund may report unearned or unavailable revenues on its balance sheet. Unavailable revenues arise when potential revenue does not meet the "measurable" and "available" criteria for recognition in the current period. Unearned revenues may arise when resources are received by the fund before it has a legal claim to them, as when grant monies are received prior to the incurrence of qualifying expenditures. In subsequent periods, when both revenue recognition criteria are met, or when the fund has a legal claim to the resources, the liability for unearned revenue is removed from the combined balance sheet and revenue is recognized.

#### NOTE 1 - SUMMARY OF SIGNIFICANT ACCOUNTING POLICIES (Continued)

#### D. Cash in County Treasury

Cash is held by the Inyo County Treasurer in an investment pool. The County maintains a cash and investment pool in order to facilitate the management of cash. Cash in excess of current requirements is invested in various interest-bearing securities. Information regarding categorization and fair value of investments can be found in the County's financial statements. The Treasurer's investments and policies are overseen by the Inyo County Treasury Oversight Committee.

Governmental Accounting Standards Board Statement No. 40 requires additional disclosures about a government's deposits and investments risks that include credit risk, custodial risk, concentration of risk and interest rate risk. The Commission did not have a deposit or investment policy that addresses specific types of risk.

Required risk disclosures for the Commission's investment in the Inyo County Investment Pool at June 30, 2021 were as follows:

Credit Risk Not Rated
Custodial Risk Not Applicable
Concentration of Credit Risk Not Applicable

Interest Rate Risk 661 Days Average Maturity

The fair value of the Commission's investment in the Inyo County Investment Pool is determined on an amortized cost basis which approximates fair value.

#### E. Due from Other Agencies

Receivables consist of grants from other government agencies and sales tax revenues. Management believes its receivables to be fully collectible and accordingly no allowance for doubtful accounts is required.

#### F. Capital Assets

Capital Assets, which include only equipment, are reported in the applicable governmental activities column in the government-wide financial statements. The assets are recorded at historical cost or estimated cost if historical cost is unavailable. Donated capital assets are recorded at estimated fair value at the date of donation. The Commission defines capital assets as assets with an initial individual cost of more than \$5,000 and an estimated useful life in excess of one year.

The costs of normal maintenance and repairs that do not add to the value of the asset or materially extend asset lives are not capitalized. Capital assets are depreciated using the straight-line method over the following useful lives:

Equipment and Furniture 5 years Computer Software 3 years

#### NOTE 1 - SUMMARY OF SIGNIFICANT ACCOUNTING POLICIES (Continued)

#### G. Insurance and Risk of Loss

The Commission is exposed to various risks of loss related to torts; theft of, damage to, and destruction of assets; errors and omissions; injuries to employees; and natural disasters. The Commission participates in the County of Inyo's risk pool, which is governed by a joint powers' agreement. The County's risk pool has workers' compensation and liability insurance with a third-party insurer and is self-insured for property claims for the first \$100,000. The Commission has excess coverage for claims in excess of these amounts.

#### H. Compensated Absences

It is the Commission's policy to permit employees to accumulate a limited amount of earned but unused vacation and personal leave, which will be paid to employees upon separation from Commission service.

#### I. Use of Estimates

The preparation of the financial statements in conformity with accounting principles generally accepted in the United States of America requires management to make estimates and assumptions that affect the reported amounts of assets and liabilities at the date of the financial statements and the reported amount of revenue and expenses during the reporting period. Actual results could differ from these estimates.

#### J. Net Position

The government-wide financial statements utilize a net position presentation. Net position is categorized as invested capital assets (net of related debt), restricted and unrestricted.

Net Investment in Capital Assets – This category groups all capital assets, including infrastructure, into one component of net assets. Accumulated depreciation and the outstanding balances of debt that are attributable to the acquisition, construction or improvement of these assets reduce the balance in this category.

Restricted Net Position – This category presents external restrictions imposed by creditors, grantors, contributors or laws or regulations of other governments and restrictions imposed by law through constitutional provisions or enabling legislation. At June 30, 2021, the Commission did not have any restricted net position.

*Unrestricted Net Position* – This category represents net position of the Commission, not restricted for any project or other purpose.

When both restricted and unrestricted net positions are available, unrestricted resources are used only after the restricted resources are depleted.

#### NOTE 1 - SUMMARY OF SIGNIFICANT ACCOUNTING POLICIES (Continued)

#### K. Fund Balances

In the fund financial statements, in accordance with GASB Statement No. 54, governmental funds report fund balance as nonspendable, restricted, committed, assigned or unassigned based primarily on the extent to which the County is bound to honor constraints on how specific amounts can be spent.

Nonspendable fund balance – amounts that cannot be spent because they are either not spendable in form or legally or contractually required to remain intact.

Restricted fund balance – amounts with constraints placed on their use by those external to the Commission, including creditors, grantors, contributors or laws and regulations of other governments. It also includes constraints imposed by law through constitutional provisions or enabling legislation.

Committed fund balance – amounts that can only be used for specific purposes determined by formal action of the Commission's highest level of decision-making authority (the Commission's Board) and that remain binding unless removed in the same manner. The underlying action that imposed the limitation needs to occur no later than the close of the reporting period.

Assigned fund balance – amounts that are constrained by the Commission's intent to be used for specific purposes. The intent can be established at either the highest level of decision making or by a body or an official designated for that purpose.

*Unassigned fund balance* – the residual classification that includes amounts not contained in the other classifications.

The Commission's Board establishes, modifies or rescinds fund balance commitments and assignments by passage of a resolution. When restricted and unrestricted resources are available for use, it is the Commission's policy to use restricted resources first, followed by unrestricted committed, assigned and unassigned resources as they are needed.

### **NOTE 2 – CAPITAL ASSETS**

The following is a summary of capital assets for the year end June 30, 2021:

	Ве	ginning					
	Ва	alance				Е	nding
	(re	stated)	Additions		Deletions	В	alance
Capital assets being depreciated:	•	07.000	•		•	•	07.000
Machinery and equipment	\$	27,336	<u>\$</u>		\$ -	<u>\$</u>	27,336
Total capital assets being depreciated		27,336		<u>-</u>			27,336
Less accumulated depreciation for:  Machinery and equipment		(2,734)		(5,467)			(8,201)
Total accumulated depreciation		(2,734)		(5,467)			(8,201)
Total capital assets being depreciated, net		24,602		(5,467)			19,135
Total capital assets, net	\$	24,602	\$	(5,467)	\$ -	\$	19,135

Depreciation expense was charged to the Transportation Planning function for \$5,467.

### **NOTE 3 – LONG-TERM LIABILITIES**

The following is a summary of long-term liability transactions for the year end June 30, 2021:

	В	alance				В	Salance	[	Amount Due Within
	July	/ 1, 2020	 Additions		Retirements		30, 2021	One Year	
Governmental activities:									
Compensated absences	\$	8,581	\$ 2,897	\$	(2,837)	\$	8,641	\$	-

#### **NOTE 4 – RELATED PARTY TRANSACTIONS**

The County of Inyo personnel provide management, planning and administration services. The County also provides engineering and planning services. During the fiscal year ended June 30, 2021, the Commission paid to the County of Inyo, a related party, the following amounts:

\$ 217,958
161
43,087
577
3,229
502
4,126
291
 6,234
\$ 276,165
\$ 

### NOTE 5 - PTMISEA

In November 2006, California voters passed a bond measure enacting the Highway Safety, Traffic Reduction, Air Quality and Port Security Bond Act of 2006. Of the \$19.925 billion of state general obligation bonds authorized, \$4 billion was set aside by the state as instructed by statute as the Public Transportation Modernization Improvement and Service Enhancement Account (PTMISEA). These funds are available to the California Department of Transportation for intercity rail projects and to transit operators in California for rehabilitation, safety or modernization improvements, capital service enhancements or expansions, new capital projects, bus rapid transit improvements or for rolling stock procurement, rehabilitation or replacement.

During the fiscal year ended June 30, 2021, the commission did not receive any additional funding from the state's PTMISEA account. As of June 30, 2021, PTMISEA funds received and expended were verified in the course of our audit as follows:

Balance at beginning of fiscal year	\$ 91,382
Proceeds received:	
Interest received	689
Expended: Other adjustments	401
Other adjustifiertis	 401
Unexpended proceeds - June 30, 2021	\$ 92,472

Funds will be passed through to Eastern Sierra Transit Authority for capital projects identified by ESTA such as support vehicles as well as scheduling and dispatch software. Qualifying expenditures must be encumbered within three years from the date of the allocation and expended within three years from the date of the encumbrance.

### NOTE 6 - PRIOR PERIOD RESTATEMENT

The following funds have prior period adjustments. The Planning Fund did not include a previously purchased vehicle. The Private Purpose Trust Funds are adjusted due to revenue previously not recognized in the prior year and the beginning fund balance not incorporating a prior year audit adjustment.

Planning Fund  Net position - beginning of year	\$	377,511
Prior period adjustment		27,336
Net position - beginning of year, restated	<u>\$</u>	404,847
<u>Private Purpose Trust Funds</u> Net position - beginning of year	\$	955,398
Prior period adjustment		(13,666)
Net position - beginning of year, restated	\$	941,732

THIS PAGE IS LEFT BLANK INTENTIONALLY.

REQUIRED SUPPLEMENTARY INFORMATION

# INYO COUNTY LOCAL TRANSPORTATION COMMISSION BUDGETARY COMPARISON SCHEDULE – PLANNING FUND YEAR ENDED JUNE 30, 2021

		Original Budget				Actual	 iance with al Budget
REVENUES							
Allocations from LTF	\$	69,579	\$	69,579	\$	69,579	\$ -
Rural planning assistance		322,000		208,000		145,452	(62,548)
STIP planning (PPM)		100,000		224,057		224,057	-
State Parks Grant (NEPA)		294,339		294,339		294,339	-
Interest		1,300		1,300		1,775	475
Total Revenues		787,218		797,275		735,202	(62,073)
<b>EXPENDITURES</b> Planning and administration Total expenditures	_	511,319 511,319		649,740 649,740	_	531,079 531,079	118,661 118,661
Change in fund balance	\$	275,899	\$	147,535		204,123	\$ 56,588
Fund balance - beginning						281,409	
Fund balance - ending					\$	485,532	

# INYO COUNTY LOCAL TRANSPORTATION COMMISSION NOTE TO THE REQUIRED SUPPLEMENTARY INFORMATION JUNE 30, 2021

#### **NOTE 1 – BUDGETARY ACCOUNTING**

The Commission annually adopts a budget through the preparation of an overall work program. This work program describes the projects, or work elements, that are to be funded, and the type of funds that will pay for the expenditures, such as Rural Planning Assistance, Local Transportation, or State Transportation Improvement Program (STIP). The work program, in draft form, is prepared by Commission staff, submitted and approved by the Commission, and submitted to the State of California, Department of Transportation (CALTRANS) before June 30. CALTRANS, as the grantor of Rural Planning Assistance and uses STIP funds, approves the work program, which then becomes the budget for the operating fund of the Commission.

Additional sources and uses of revenue not included in the Commission's overall work program are incorporated to compute the Commission's budget that reflects all anticipated activities for the year.

Budgets are adopted on a basis consistent with accounting principles generally accepted in the United States of America. Budget amendments are made periodically to reflect unanticipated changes in revenues and expenditures. Appropriations lapse at fiscal year-end, except for items already encumbered.

THIS PAGE IS LEFT BLANK INTENTIONALLY.

SUPPLEMENTARY INFORMATION

# INYO COUNTY LOCAL TRANSPORTATION COMMISSION COMBINING STATEMENT OF FIDUCIARY NET POSITION PRIVATE PURPOSE TRUST FUNDS JUNE 30, 2021

(WITH COMPARATIVE TOTALS AS OF JUNE 30, 2020)

	Local Transportation Fund			State Transit ssistance	TEA Exchange Funds		PTMISEA Fund			ransport Security Grant
ASSETS	_		_				_		_	
Cash and Investments Due from other governments Interest receivable	\$	642,245 120,302 1,051	\$ 	169,432 32,801 259	\$ 	17,441 - 26	\$	92,335 - 137	\$ 	1 - -
Total assets		763,598		202,492		17,467		92,472		1
LIABILITIES Accounts Payable										<u>-</u>
Total liabilities										<u>-</u>
NET POSITION  Restricted for: Individuals and organizations		763,598		202,492		17,467		92,472		1
Total net position	\$	763,598	\$	202,492	\$	17,467	\$	92,472	\$	1

# INYO COUNTY LOCAL TRANSPORTATION COMMISSION COMBINING STATEMENT OF FIDUCIARY NET POSITION PRIVATE PURPOSE TRUST FUNDS JUNE 30, 2021

## (WITH COMPARATIVE TOTALS AS OF JUNE 30, 2020)

(Continued)

	LTF Bike		Low		SB1					
	&		Carbon n Transit		State of Good Repairs		Totals			
	Pedestrian						2021			2020
ASSETS		_								
Cash and Investments	\$	138,225	\$	130	\$	1,712	\$	1,061,521	\$	789,188
Due from other governments		-		-		-		153,103		162,307
Interest receivable		187				13		1,673		3,903
Total assets		138,412	_	130		1,725	_	1,216,297		955,398
LIABILITIES Accounts Payable		<u>-</u> ,		<u>-</u>		<u> </u>		<u>-</u>		<u>-</u>
Total liabilities				<u>-</u>				<u>-</u>		<u>-</u>
NET POSITION										
Restricted for: Individuals and organizations		138,412		130		1,725	-	1,216,297		955,398
Total net position	\$	138,412	\$	130	\$	1,725	\$	1,216,297	\$	955,398

# INYO COUNTY LOCAL TRANSPORTATION COMMISSION COMBINING STATEMENT OF CHANGES IN FIDUCIARY NET POSITION PRIVATE PURPOSE TRUST FUNDS YEAR ENDED JUNE 30, 2021 (WITH COMPARATIVE TOTALS AS OF JUNE 30, 2020)

	Local Transportation			State Transit	TEA Exchange	PTMISEA	Transport Security
	IIa	Fund		ssistance	Funds	Fund	Grant
ADDITIONS							
Sales taxes	\$	986,804	\$	127,242	\$ -	\$ -	\$ -
Other revenue		4 242		4 050	-	-	-
Interest income	-	4,312	_	1,252	130	689	
Total additions		991,116		128,494	130	689	
DEDUCTIONS							
Allocations:		00.570					
Planning and administration Transit operations		69,579 619,621		- 165,570	-	-	1
Operating transfers out		-		-			
Total deductions		689,200		165,570			1
Net increase (decrease) in fiduciary net position		301,916		(37,076)	130	689	(1)
Net Position - Beginning of Year		514,763		200,153	17,337	91,783	2
Prior Period Adjustment		(53,081)		39,415			
Net Position - beginning, restated		461,682		239,568	17,337	91,783	2
Net position - ending	\$	763,598	\$	202,492	\$ 17,467	\$ 92,472	\$ 1

### **LOCAL TRANSPORTATION COMMISSION COMBINING STATEMENT OF CHANGES IN FIDUCIARY NET POSITION** PRIVATE PURPOSE TRUST FUNDS YEAR ENDED JUNE 30, 2021 (WITH COMPARATIVE TOTALS AS OF JUNE 30, 2020)

(Continued)

	LT	F Bike &		Low Carbon	c	SB1 State of		To	tals
	Ped	destrian		Transit		d Repairs		2021	2020
ADDITIONS									
Sales taxes	\$	12,393	\$	-	\$	26,527	\$	1,152,966	\$1,107,287
Other revenue		-		-		-			149,567
Interest income		940				65		7,388	15,418
Total additions		13,333	_			26,592	_	1,160,354	1,272,272
DEDUCTIONS									
Allocations:								00 500	45.074
Planning and administration Transit operations		-		-		- 31,018		69,580 816,209	45,071 969,284
Operating transfers out				-		31,010		010,209	124,323
operating transfers out	-		_						124,020
Total deductions						31,018		885,789	1,138,678
Net increase (decrease) in fiduciary net position		13,333	_			(4,426)		274,565	133,594
Net Position - Beginning of Year		125,079		130		6,151		955,398	759,567
Prior Period Adjustment		-				-		(13,666)	62,237
Net Position - beginning, restated		125,079		130		6,151		941,732	821,804
Net position - ending	\$	138,412	\$	130	\$	1,725	\$	1,216,297	\$ 955,398

## INYO COUNTY LOCAL TRANSPORTATION COMMISSION STATEMENT OF REVENUES, EXPENDITURES, AND CHANGES IN FUND BALANCE BUDGET AND ACTUAL BY FUNDING SOURCE – PLANNING FUND YEAR ENDED JUNE 30, 2021

						Actual				
						Local				
		Final	Fe	deral and	Trai	nsportation			Va	riance with
		Budget	Sta	ate Funds		Funds		Total	Fir	nal Budget
REVENUES										
Allocations from LTF	\$	69,579	\$	_	\$	69,579	\$	69,579	\$	_
State and federal grants:										
STBG-RSTP Exchange		294,339		294,339		-		294,339		-
Rural Planning Assistance		208,000		145,452		-		145,452		(62,548)
STIP planning (PPM)		224,057		224,057		-		224,057		-
Interest income		1,300		1,775		<u>-</u>	_	1,775		475
Total revenues		797,275		665,623		69,579		735,202		(62,073)
EXPENDITURES										
100.1 Compliance and Oversight		99,000		92,576		-		92,576		6,424
110.1 Overall Work Program		26,000		8,036		-		8,036		17,964
200.1 Regional Transportation Improvement		5,000		1,069		_		1,069		3,931
300.1 Administer Transit		59,579		-		59,679		59,679		(100)
310.1 Coordinate Transit Services		10,000		-		4,716		4,716		5,284
400.1 Local Project Development and Monitoring		57,000		38,150		-		38,150		18,850
500.1 Coordination and Regional Planning		49,405		36,694		-		36,694		12,711
600.1 PMS/GIS		29,000		28,953		_		28,953		47
700.1 Planning, Programming and Monitoring		100,000		137,152		-		137,152		(37,152)
Unassigned Expenditures		214,756		124,054				124,054		90,702
Total expenditures	_	649,740		466,684		64,395		531,079		118,661
Change in fund balance	\$	147,535	\$	198,939	\$	5,184		204,123	\$	56,588
Fund balance - beginning								281,409		
Fund balance - ending							\$	485,532		

## INYO COUNTY LOCAL TRANSPORTATION COMMISSION SCHEDULE OF ALLOCATIONS AND EXPENDITURES LOCAL TRANSPORTATION FUND YEAR ENDED JUNE 30, 2021

	PUC	Οι	locations itstanding e 30, 2020	 Allocated	<u>E</u>	xpended	0	Illocations utstanding ne 30, 2021
ALLOCATIONS								
Inyo County Local Transportation								
Commission	99233.1	\$	12,489	\$ 76,171	\$	69,579	\$	19,081
Inyo County / City of Bishop - Bike & Pedestrian	99233.3		83,095	12,393		12,394		83,094
Eastern Sierra Transit Authority	99260(a)		-	576,866		576,866		-
City of Bishop	99400(c)		31,960	-		30,361		1,599
Eastern Sierra Area Agency on Aging	99400(c)			 30,361		<u>-</u>	_	30,361
Total allocations		\$	127,544	\$ 695,791		689,200	\$	134,135
Transfer to LTF Bike & Pedestrian Fund								
Total LTF deductions					\$	689,200		

## INYO COUNTY LOCAL TRANSPORTATION COMMISSION SCHEDULE OF ALLOCATIONS AND EXPENDITURES STATE TRANSIT ASSISTANCE FUND YEAR ENDED JUNE 30, 2021

	PUC	Ou	locations itstanding e 30, 2020	,	Allocated	E	Expended	O	Illocations utstanding ne 30, 2021
ALLOCATIONS Eastern Sierra Transit Authority	6731 (b)	\$	107,384	\$	161,181	\$	165,570	\$	102,995
Total allocations		\$	107,384	\$	161,181	\$	165,570	\$	102,995

OTHER AUDITOR'S REPORT

THIS PAGE IS LEFT BLANK INTENTIONALLY.



The Place to Be

INDEPENDENT AUDITOR'S REPORT ON INTERNAL CONTROL OVER FINANCIAL REPORTING AND ON COMPLIANCE AND OTHER MATTERS BASED ON AN AUDIT OF FINANCIAL STATEMENTS PERFORMED IN ACCORDANCE WITH GOVERNMENT AUDITING STANDARDS AND THE RULES AND REGULATIONS OF THE TRANSPORTATION DEVELOPMENT ACT

To the Board of Commissioners Inyo County Local Transportation Commission Independence, California

We have audited, in accordance with the auditing standards generally accepted in the United States of America and the standards applicable to financial audits contained in *Government Auditing Standards* issued by the Comptroller General of the United States, the financial statements of the governmental activities, Planning Fund, and the aggregate remaining fund information of the Inyo County Local Transportation Commission (the Commission), as of and for the year ended June 30, 2021, and the related notes to the financial statements, which collectively comprise the Commission's financial statements, and have issued our report thereon dated December 6, 2022.

### **Internal Control over Financial Reporting**

In planning and performing our audit of the financial statements, we considered the Commission's internal control over financial reporting (internal control) as a basis for designing audit procedures that are appropriate in the circumstances for the purpose of expressing our opinions on the financial statements, but not for the purpose of expressing an opinion on the effectiveness of the Commission's internal control. Accordingly, we do not express an opinion on the effectiveness of the Commission's internal control.

A deficiency in internal control exists when the design or operation of a control does not allow management or employees, in the normal course of performing their assigned functions, to prevent, or detect and correct, misstatements on a timely basis. A material weakness is a deficiency, or a combination of deficiencies, in internal control, such that there is a reasonable possibility that a material misstatement of the entity's financial statements will not be prevented, or detected and corrected, on a timely basis. A significant deficiency is a deficiency, or a combination of deficiencies, in internal control that is less severe than a material weakness, yet important enough to merit attention by those charged with governance.

Our consideration of internal control was for the limited purpose described in the first paragraph of this section and was not designed to identify all deficiencies in internal control that might be material weaknesses or significant deficiencies. Given these limitations, during our audit we did not identify any deficiencies in internal control that we consider to be material weaknesses. However, material weaknesses may exist that have not been identified.

### **Compliance and Other Matters**

As part of obtaining reasonable assurance about whether the Commission's financial statements are free from material misstatement, we performed tests of its compliance with certain provisions of laws, regulations, contracts, and grant agreements, noncompliance with which could have a direct and material effect on the financial statements. Our audit was further made to determine that Transportation Development Act Funds allocated to and received by the Commission were expended in conformance with applicable statutes, rules and

570 N. Magnolia Avenue, Suite 100

Clovis, CA 93611

tel 559.299.9540 fax 559.299.2344 regulations of the Transportation Development Act and the allocation instructions and resolutions of the Commission as required by sections 6666 and 6667 of Title 21 of the California Code of Regulations. However, providing an opinion on compliance with those provisions was not an objective of our audit, and accordingly, we do not express such an opinion. The results of our tests disclosed no instances of noncompliance or other matters that are required to be reported under Government Auditing Standards or the Rules and Regulations of the Transportation Development Act.

### Purpose of this Report

Price Page & Company

The purpose of this report is solely to describe the scope of our testing of internal control and compliance and the results of that testing, and not to provide an opinion on the effectiveness of the entity's internal control or on compliance. This report is an integral part of an audit performed in accordance with *Government Auditing Standards* in considering the entity's internal control and compliance. Accordingly, this communication is not suitable for any other purpose.

Clovis, California

### **ESTA STAFF REPORT**

Presented by: Phil Moores, Executive Director

Date: December 1, 2022

### Administration and Recruitment

ESTA is fully staffed in the office and with Bishop drivers. We are about 85% staffed with Mammoth drivers.

### Ridership

Overall ridership is up a little over last year. This is very encouraging, but we are still 17% down from 2019 pre-Covid numbers.

		October	Ridershi	p Report		
						%
					Change	Change
	Pre-				Current	Current
	Covid				vs. Last	vs Pre-
Route	2019	2020	2021	2022	year	Covid
BEN	54.00	6.00	5.00	14.00	9	-74%
BISDAR	3,792.00	2,439.00	2,762.00	3,590.00	828	-5%
BPTCAR	19.00	10.00	6.00	20.00	14	5%
LANC	476.00	215.00	350.00	395.00	45	-17%
LP/BIS	289.00	158.00	228.00	291.00	63	1%
LPDAR	473.00	312.00	396.00	501.00	105	6%
MAMFR	15,620.00	6,795.00	11,569.00	12,191.00	622	-22%
MDAR	266.00	124.00	150.00	196.00	46	-26%
MXP	369.00	190.00	180.00	226.00	46	-39%
NRIDER	322.00	134.00	275.00	332.00	57	3%
RENO	591.00	289.00	513.00	637.00	124	8%
WLK	27.00	12.00	5.00	16.00	11	100%
Total	22,298	10,684	16,439	18,409	1,970	-17%

### Bishop Facility

There is no progress to report on the lease for the new building. Inyo and Mono County Supervisors and Staff are each attacking the issue on different fronts. Supervisor Bob Gardner, is meeting with the LADWP Board Chair December 14th. County CAO, Nate Greenberg, has picked up the torch for ESTA too. The latest word is that efforts to develop an easement relationship, rather than the leases of the past. Our \$457,000 FTA grant expires December 15, 2023.

### Fleet

The Electrification Plan is still underway, and expected to be finished by Spring. Efforts to procure new buses is a constant activity at ESTA. Recent additions to the fleet are a hybrid trolley, and two small cutaway buses. Five Dial-a-Ride Dodge vans, six freightliner cutaways, a small cutaway, and another trolley are on order also.

### Service

Microtransit is a hot topic in transportation right now. ESTA is evaluating the application of the app-based style of service for Mammoth and Bishop. Bishop is a clear and strong market for microtransit, while Mammoth remains uncertain. Primarily, Mammoth passenger loads are a challenge for microtransit solutions.

### **Finance**

ESTA's financial condition remains strong, however, recent MOU negotiations with the employees will strain the budget next year.

The attachment below details the year-to-date revenue and expenses by budget line item and includes a year-end forecast.

Financial information as of:

11/11/2022

% of Fiscal Year: 37%

Revenue & Expenses Still Outstanding

15	3	29	19	- ,	EAS	TERN	I SIEI	RRA	TRAN	SIT -	- ROL	L t	JP

OPERATING	3	FY 22/23			% of	Year End	YE Forecast	
Revenue	4	Budget	YTD Actual	Balance	Budget	Forecast	Variance	Comments
4061	LOCAL TRANSPORTATION TAX	1,590,020	659,354	930,666	41%	1,590,020		
4065	STATE TRANSIT ASST	478,666	68,403	410,263	14%	478,666		
4301	INTEREST FROM TREASURY	35,000	9,858	25,142	28%	35,000		
4498	STATE GRANTS	80,044	125,243	7.51	156%	80,044		
4499	STATE OTHER	78,839	121	78,839	0%	78,839		
4555	FEDERAL GRANTS	961,740		961,740	0%	961,740		
4599	OTHER AGENCIES	1,078,792	114,901	963,891	11%	1,078,792		
4747	INSURANCE PAYMENTS					/♥:		
4819	SERVICES & FEES	2,405,107	775,275	1,629,832	32%	2,405,107		
4959	MISCELLANEOUS REVENUE	24,000	15,607	8,393	65%	24,000		
4999	PRIOR YEARS REIMBURSEMENTS	(E)	550	0		( <del>=</del> )		
	Revenue Total:	6,732,208	1,769,191	5,008,766	26%	6,732,208		

		FY21/22			% of	Year End	YE Forecast	
Operating I	Expenditure:	Budget	YTD Actual	Balance	Budget	Forecast	Variance	Comments
5001	SALARIED EMPLOYEES	1,709,481	410,656	1,298,825	24%			
5003	OVERTIME	125,820	47,265	78,555	38%			
5005	HOLIDAY OVERTIME	124,726	21,108	103,618	17%			
5012	PART TIME EMPLOYEES	535,472	146,571	388,901	27%			
	Wages subtotal	2,495,499	625,600	1,869,899	25%			
5021	RETIREMENT & SOCIAL SECURITY	61,898	13,289	48,609	21%			
5022	PERS RETIREMENT	260,870	82,963	177,907	32%			
5025	RETIREE HEALTH BENEFITS	3,720	= =	3,720	0%	3,720		
5031	MEDICAL INSURANCE	329,850	61,478	268,372	19%	329,850		
5043	OTHER BENEFITS	37,983	6,022	31,961	16%	37,983		
5045	COMPENSATED ABSENCE EXPENSE	204,239	59,311	144,928	29%	204,239		
	OPEB EXPENSE	60,000		60,000	0%	60,000		
5047	EMPLOYEE INCENTIVES	7,400	1,353	6,047	18%			
	CLOTHING	2,500	100	2,400	4%	2,500		
5152	WORKERS COMPENSATION	100,638	105,028	(4,390)	104%	100,638		Prepaid
5154	UNEMPLOYMENT INSURANCE	40,000	16	40,000	0%	40,000		
5158	INSURANCE PREMIUM	195,440	190,893	4,547	98%			Prepaid
5171	MAINTENANCE OF EQUIPMENT	727,333	159,738	567,595	22%			
5173	MAINTENANCE OF EQUIPMENT-M	18,400	5,511	12,889	30%			Does not include Aug Sept OCT TOML

5191 MAINTENANCE OF STRUCTURES	5,000	(£	5,000	0%	5,000		
	FY21/22			% of	Year End	YE Forecast	
Operating Expenditure:	Budget	YTD Actual	Balance	Budget	Forecast	Variance	Comments
5211 MEMBERSHIPS	1,400	229	1,171	16%	1,400		
5232 OFFICE & OTHER EQUIP < \$5,000	16,900	6,303	10,597	37%	22,206		
5238 OFFICE SUPPLIES	9,000	1,652	7,348	18%	9,000		
5253 ACCOUNTING & AUDITING SERVIC	51,168	9,088	42,081	18%	51,168		
5260 HEALTH - EMPLOYEE PHYSICALS	7,001	2,078	4,923	30%	7,001		
5263 ADVERTISING	45,902	6,769	39,133	15%	45,902		
5265 PROFESSIONAL & SPECIAL SERVICE	312,595	62,601	249,994	20%	312,595		
5291 OFFICE, SPACE & SITE RENTAL	229,740	66,332	163,408	29%	224,528		
5311 GENERAL OPERATING EXPENSE	89,376	38,786	50,590	43%	89,376		
5326 LATE FEES & FINANCE CHARGES	300	10	290	3%	300		
5331 TRAVEL EXPENSE	17,099	2,526	14,573	15%	17,099		
5332 MILEAGE REIMBURSEMENT	28,000	7,175	20,825	26%	28,000		
5351 UTILITIES	81,846	8,646	73,200	11%	81,846		
5352 FUEL & OIL	895,964	224,424	671,540	25%	895,964		Does not include Aug Sep Oct TOML
5539 OTHER AGENCY CONTRIBUTIONS	52,000		52,000	0%			
5901 CONTINGENCIES	128,350	₹#	128,350	0%	128,350		
Expenditure Total:	6,517,411	1,747,905	4,769,506	27%	6,465,505		

TRANSFERS	FY21/22			% of	Year End	YE Forecast	
Expenditure	Budget	YTD Actual	Balance	Budget	Forecast	Variance	Comments
5798 CAPITAL REPLACEMENT	145,781	*	145,781	(2)	145,781		
5801 OPERATING TRANSFERS OUT	F47.						
Expenditure Total:	145,781		145,781	i <b>=</b> i	145,781		

NET TRANSFERS

> **Projected Revenue less Projected Expenses:** 266,703

**Less Capital Trolley Match:** 69,000 **Less Capital Replacement Transfers:** 145,781

**Less Capital Structures & Improvements:** 13,801 38,121

CAPITAL AC	CCOUNT	FY 22/23			% of	Year End	YE Forecast	
Revenue		Budget	YTD Actual	Balance	<b>Budget</b>	Forecast	Variance	Comments
4066	PTMISEA	92,000	(8	92,000	0%	92,000		
4067	STATE TRANSIT ASST-CAPITAL	377,707	15,835	361,872	4%	377,707		Vehicle matching funds
4495	STATE GRANTS - CAPITAL	45,209	::=:	45,209	0%	45,209		LCTOP Electric Vehicle
4557	FEDERAL GRANTS - CAPITAL	1,376,575	28	1,376,575	0%	1,376,575		Vehicles(5310, 5339a)
4911	SALE OF FIXED ASSETS						8	•

**Capital Expenditures** 

5640	STRUCTURES & IMPROVEMENTS	13,801	685	13,116	5%	13,801		
5650	EQUIPMENT							ii.
5655	VEHICLES	2,266,219	392,300	1,873,919	17%	2,266,219	N HITELE	New Vehicles (5310, 5339(a))
	Expenditure Total:	2,280,020	392,985	1,887,035	17%	2,280,020		

Projected Capital Revenue Less Projected Expenses: (388,529)
Plus Trolley Funding in Operating Revenue: 69,000

Plus Reds Radio Funding in Operating Revenue:

Plus Structures & Improvements in Operating Revenue: 13,801
Plus LCTOP fund balance for Electric Vehicle: 162,989

Capital Balance: (142,739)

Breakdown of 4819 Service & Fees Revenue	
MMSA Fees	
Red's Revenue	594,693
All Other Passenger Fares	594,693 180,583
Total 4819	775,275